ARIZONA DEPARTMENT OF TRANSPORTATION



ADVERTISEMENT FOR BIDS SPECIAL PROVISIONS BIDDERS DOCUMENTS

SUBMITTED BY:

(Mailing Address) (State)	(7: C-1)
(State)	/7: ₋ 0 - 1-\
	(Zip Code)
ress - If Different From Abo (State)	ove) (Zip Code)
_	(State)

MMO MO 001 T002101C 000-MMO-0(216)T OATMAN - TOPOCK HIGHWAY (OLD US 66) (Sacramento Wash)

Contracts and Specifications Section 1651 West Jackson, Room 121F Phoenix, Arizona 85007-3217

NOTICE

TO ALL BIDDERS

Read carefully the complete ADVERTISEMENT FOR BIDS and SECTION 102 - BIDDING REQUIREMENTS AND CONDITIONS in the Specifications. Important information is given in both documents which affects the acceptance of your bid proposal. Failure to comply may result in rejection of your bid.

Bids are to be prepared with <u>black ink</u> or <u>typed</u> and any alterations, initials or signatures must be in <u>black ink</u>.

Unit prices must be shown for each item of work in the Bidding Schedule, as well as, the extended bid amount. This applies to all items, including lump sum items.

If goals are established for participation by Disadvantaged Business Enterprises (DBE's), please read carefully the portion of the special provisions which addressed this subject. It is advisable to contact ADOT's Business Engagement and Compliance Office for assistance, particularly when bidding infrequently or for the first time.

It is **NOT** advisable to mail bid proposals. Proposals received in Contracts and Specifications Services, 1651 W. Jackson, Room 121F, Phoenix, Arizona 85007, after the designated time for opening will not be accepted regardless of the reason for not being received on time.

IMPORTANT

PRIOR TO SUBMITTING YOUR BID, PRINT COMPANY NAME, ADDRESS, CITY, STATE, AND ZIP IN THE SPACE PROVIDED ON THE COVER OF YOUR PROPOSAL. PLEASE ENSURE THAT THIS DATA IS THE SAME AS SHOWN ON THE BIDDING DOCUMENTS.

ARIZONA DEPARTMENT OF TRANSPORTATION

ADVERTISEMENT FOR BIDS

BID OPENING: FRIDAY, AUGUST 12, 2016 AT 11:00 A.M. (M.S.T.)

TRACS NO 0000 MO MMO T0021 01C

PROJ NO 000-MMO-0(216)T

TERMINI OATMAN – TOPOCK HIGHWAY (OLD US 66)

LOCATION SACRAMENTO WASH

ROUTE NO. MILEPOST DISTRICT ITEM NO. OLD US 66 1 TO 2 NORTHWEST LOCAL

A mandatory pre-bid conference will be held on Wednesday, July 27 at 10:00 am in the auditorium of the Arizona Department of Transportation, located in the Administration Building, at 206 South 17th Avenue, Phoenix, Arizona, 85007. In an effort to make the meeting more effective, it is requested that questions pertaining to this project and/or requiring clarification of specific items of work, be submitted in writing to Contracts and Specifications Section, 1651 W. Jackson Street, Room 121F, Phoenix, Arizona 85007-3217, at least two working days prior to the meeting.

In order to bid the project, a contractor shall attend the mandatory pre-bid meeting.

The amount programmed for this contract is \$1,970,000. The location and description of the proposed work and the representative items and approximate quantities are as follows:

The proposed project consists of constructing a new single span bridge with Prefabricated Bridge Elements (PBE) and related roadway and drainage improvements on the Oatman - Topock Highway (Old Route 66) at the Sacramento Wash, located approximately one mile north of I-40, in Topock, Mohave County, Arizona. The work consists of constructing a new bridge, roadway approaches and channel improvements within Mohave County highway right-of-way. The work also includes signing, striping, concrete barrier, guard rail, seeding and other related work.

REPRESENTATIVE ITEMS	UNIT	QUANTITY
Removal of Asphaltic Concrete Pavement	Sq. Yd.	4,110
Roadway Excavation	Cu. Yd.	2,870
Drainage Excavation	Cu. Yd.	1,730
Aggregate Base, Class 2	Cu. Yd.	780
Asphaltic Concrete (Miscellaneous Structural)	Ton	1,030
Pavement Marking	L. Ft.	6,000
Erosion Control (Wattles)	L. Ft.	1,340
Guard Rail, W-Beam, Single Face	L. Ft.	550
Riprap (Dumped) (12")	Cu. Yd.	1,730
Constructor Quality Control	L. Sum	1
Construction Survey and Layout	L. Sum	1
Structural Excavation	Cu. Yd.	220

F-Shape Bridge Concrete Barrier and Transition (34")	L. Ft.	331
Drilled Shaft Foundation (60")	L. Ft.	300
Retaining Wall	Sq. Ft.	960
Miscellaneous Work (Geogrid Reinforced Backfill)	Cu. Yd.	780
Miscellaneous Work (Prefabricated Deck Unit)	Each	4
Miscellaneous Work (Prefabricated Approach Slab)	Each	8
Miscellaneous Work (Prefabricated Moment Slab)	Each	4
Miscellaneous Work (Prefabricated Abutment Cap	Each	2
Miscellaneous Work (Prefabricated Abutment Backwall)	Each	4
Miscellaneous Work (Prefabricated Abutment Cheekwall)	Each	4

The time allowed for the completion of the work included in this project will be 180 calendar days.

The Arizona Department of Transportation, in accordance with the provisions of Title VI of the Civil Rights Act of 1964 (78 Stat. 252.42 U.S.C. §§ 2000d-4) and the Regulations, hereby notifies all bidders that it will affirmatively ensure that any contract entered into pursuant to this advertisement, Disadvantaged Business Enterprises will be afforded full and fair opportunity to submit bids in response to this invitation and will not be discriminated against on the grounds of race, color, or national origin in consideration for an award.

The minimum contract-specified goal for participation by Disadvantaged Business Enterprises in the work, as a percentage of the total amount bid, shall be 5.77.

Project plans, special provisions, and proposal pamphlets may be purchased in paper format from Contracts and Specifications Section, 1651 W. Jackson, Room 121F, Phoenix, AZ 85007-3217, (602) 712-7221. The cost is \$49, payable at time of order by cash, check, or money order. Please indicate whether a bid proposal package or a subcontractor/supplier set is desired. An additional fee of \$5 will be charged for each set of Special Provisions requested which is not accompanied by the purchase of a related set of project plans. Checks should be made payable to the Arizona Department of Transportation. We cannot guarantee mail delivery. No refund will be made for plans or specifications returned.

Contract documents and other project documents are available as electronic files, at no charge, from the Contracts and Specifications website, pursuant to Subsection 102.02 of the specifications. The Contracts and Specifications Current Advertisements website is located at:

http://www.azdot.gov/business/ContractsandSpecifications/CurrentAdvertisements.

Documents should be available within one week following the advertisement for bids.

This project is eligible for electronic bidding.

Cross sections, earthwork quantity sheets, and other files and reports, if applicable, will be available on the Contracts and Specifications website.

To submit a valid bid, the bidder must (1) have prequalification from the Department as necessary for the project, and (2) be included on the project Plansholder List as a Prime. The Application for Contractor Prequalification shall be filed at least 15 calendar days

prior to the bid opening date. The Application may be obtained from the Contracts and Specifications website.

This contract is subject to the provisions of Arizona Revised Statutes Section 42-5075 -- Prime contracting classification; exemptions; definitions.

No award will be made to any contractor who is not a duly licensed contractor in accordance with Arizona Revised Statutes 32-1101 through 32-1170.03.

All labor employed on this project shall be paid in accordance with the minimum wage rates shown in the General Wage Decision. These rates have been determined in accordance with the requirements of the law and issued by the Secretary of Labor for this project. The wage scale is on file in Contracts and Specifications Section and copies may be obtained at all reasonable times.

A proposal guaranty in the form of either a certified or a cashier's check made payable to the State Treasurer of Arizona for not less than ten percent of the amount of the bid or in the form of a surety (bid) bond for ten percent of the amount of the bid shall accompany the proposal.

Surety (bid) bonds will be accepted only on the form provided by the Department and only from corporate sureties authorized to do business in Arizona.

Proposal pamphlets in paper format shall be submitted only in the envelope provided by the Department to:

Arizona Department of Transportation Infrastructure Delivery and Operations Division Contracts and Specifications Section 1651 West Jackson Street, Room 121F Phoenix, Arizona 85007-3217

Sealed bids will be received until the hour indicated and then publicly opened and read. No bids will be received after the time specified.

Engineering Specialist: Construction Supervisor:

Paul Balch Allison Baker (602) 712-6879 (928) 681-6046

Ta

STEVE BEASLEY,

Engineer-Manager

Contracts & Specifications Section

06/30/2016

SPECIAL PROVISIONS

FOR

ARIZONA PROJECT

MMO MO 001 T0021 01C 000-MMO-0(216)T

Oatman – Topock Highway (Old Route 66)

Oatman Highway at Sacramento Wash Crossing

Accelerated Construction of New Bridge and Approach Roadway

PROPOSED WORK:

The proposed demonstration project consists of constructing a new single span bridge using Accelerated Bridge Construction methods with Prefabricated Bridge Elements (PBE) and related roadway and drainage improvements on the Oatman - Topock Highway (Old Route 66) at the Sacramento Wash. The project is located approximately one mile north of I-40, in Topock, Mohave County, Arizona. The work associated with the Accelerated Bridge Construction, new bridge and roadway approaches, is to be completed within a 96-hour full roadway closure period. The work also includes channel improvements, signing, pavement marking, guard rail, seeding and other related work.

PROFESSIONAL ENGINEER'S SEALS

This book of specifications and related contract documents represents the efforts of the following:

Kimley-Horn & Associates ADOT Roadside Development Kleinfelder

CivTech


A representative of each entity has affixed his/her professional seal below, which attests that those portions of these specifications which relate to the plans were prepared under his/her direction.



Kimley-Horn & Associates (Roadway & Structure)



Kleinfelder (Geotechnical/Foundation)



Expires 12/31/2017



ADOT Roadside Development (Seeding/Erosion Control)

CivTech (Traffic)

(SPC00FA, 02/22/16)

SPECIFICATIONS:

The work embraced herein shall be performed in accordance with the requirements of the following separate documents:

Arizona Department of Transportation, Standard Specifications for Road and Bridge Construction, Edition of 2008 (Pub. # 31-066),

Arizona Department of Transportation, Intermodal Transportation Division, Standard Drawings, listed in the project plans, and available on the Department's website,

Arizona Department of Transportation, Traffic Group, Manual of Approved Signs, available on the Department's website,

Arizona Department of Transportation, Traffic Group, Traffic Control Design Guidelines, Edition of 2010, available on the Department's website,

Manual on Uniform Traffic Control Devices for Streets and Highways, 2009 edition and Arizona Supplement to the 2009 edition, dated January, 2012,

The Proposal Pamphlet and Non-bid Pamphlet which include the following documents:

These Special Provisions,

Appendix A, Subgrade Acceptance Chart,

List of Subcontractors, Suppliers, Service Providers and Manufacturers Bidding ADOT Contracts, dated 9/23/10.

Required Contract Provisions Federal-Aid Construction Contracts (Form FHWA 1273 Revised May 1, 2012),

Standard Federal Equal Employment Opportunity Construction Contract Specifications (Executive Order 11246), July 1, 1978, Revised November 3, 1980 and Revised April 15, 1981,

Title VI / Non-Discrimination Assurances,

Appendix A

Appendix E,

Notice of Requirement for Affirmative Action to Ensure Equal Employment Opportunity (Executive Order 11246), July 1, 1978, Revised November 3, 1980 and Revised April 15, 1981,

Equal Employment Opportunity Compliance Reports, Federal-Aid Projects, February 1, 1977, Revised July 1, 1978, Revised November 3, 1980, Revised April 15, 1981, Revised September 7, 1983, Revised October 15, 1998, Revised January 1, 2005,-Revised August 1, 2005, and Revised March 1, 2015,

Wage Determination Decision,

Bidding Schedule,

Included in the Proposal Pamphlet only:

Proposal,

Surety (Bid) Bond, 12-1303,

Certification With Regard to the Performance of Previous Contracts or Subcontracts Subject to the Equal Opportunity Clause and the Filing of Required Reports, Federal Aid Projects, April, 1969, Rev. July, 2003,

Certification With Respect to the Receipt of Addenda,

Affidavit Disadvantaged Business Enterprises,

BID SUBMISSION:

In submitting a bid, the holder of a Bid Proposal Pamphlet shall completely execute the following documents:

Proposal.

Bidding Schedule,

Surety (Bid) Bond, 12-1303,

Certification With Regard to the Performance of Previous Contracts or Subcontracts Subject to the Equal Opportunity Clause and the Filing of Required Reports, Federal Aid Projects, April, 1969, Rev. July, 2003, and

Certification With Respect to the Receipt of Addenda.

Affidavit Disadvantaged Business Enterprises.

PROPOSAL GUARANTY:

Each bidder is advised to satisfy itself as to the character and the amount of the proposal guaranty required in the Advertisement for Bids.

CONTRACT DOCUMENTS:

The bidder to whom an award is made will be required to execute a Performance Bond and a Payment Bond, each in 100 percent of the amount of the bid, an Insurance Certificate and the Contract Agreement.

A copy of these documents is not included in the Proposal Pamphlet which is furnished to prospective bidders; however, each bidder shall satisfy itself as to the requirements of each document.

The documents, approved by the Department of Transportation, Highways Division, are identified as follows:

Statutory Performance Bond, 12-1301, September, 1992

Statutory Payment Bond, 12-1302, September, 1992

Contract Agreement, 12-0912, August, 2000

Certificate of Insurance, 12-0100, June, 1998

A copy of each document may be obtained by making a request to Contracts and Specifications Services.

COPIES OF PROJECT DOCUMENTS:

Distribution of a limited number of plans and Special Provisions will be made to the successful low bidder, at no charge, following confirmation of bid prices and DBE submittal, if applicable. The distribution will be made on the following basis:

Contract Size (Dollars)	Full Size Plans	1/2 Size Plans	Bound Bid Books	Unbound Bid Books
\$0 - \$20,000,000	2	10	5	10
over \$\$20,000,000	5	20	5	20

These plans and Special Provisions will be set aside and designated for use by the low bidder along with an equal number held in reserve for the responsible District Office.

Any additional plans or Special Provisions that the low bidder may require beyond the above distribution will be available at the invoice cost of printing by ordering through the Engineer.

MATERIAL AND SITE INFORMATION:

Projects requiring materials, excavation, or site investigation may have additional information available concerning the material investigations of the project site and

adjacent projects. This information, when available and applicable, may be examined in the Office of the Bridge Group-Geotechnical Section, located at 1221 N. 21st Avenue, Phoenix, Arizona 85009-3740. The contractor may contact Bridge Group at (602) 712-7481 to schedule an appointment to examine the information. This information will not be attached to the contract documents. Copies of available information may be purchased by prospective bidders.

(EPRISE, 03/15/11)

DISADVANTAGED BUSINESS ENTERPRISES:

1.0 Policy:

The Arizona Department of Transportation (hereinafter the Department) has established a Disadvantaged Business Enterprise (DBE) program in accordance with the regulations of the U.S. Department of Transportation (USDOT), 49 CFR Part 26. The Department has received Federal financial assistance from the U.S. Department of Transportation and as a condition of receiving this assistance, the Department has signed an assurance that it will comply with 49 CFR Part 26.

It is the policy of the Department to ensure that DBEs, as defined in Part 26, have an equal opportunity to receive and participate in USDOT-assisted contracts. It is also the policy of the Department:

- 1. To ensure nondiscrimination in the award and administration of USDOT-assisted contracts:
- 2. To create a level playing field on which DBEs can compete fairly for USDOT-assisted contracts:
- 3. To ensure that the DBE program is narrowly tailored in accordance with applicable law;
- 4. To ensure that only firms that fully meet 49 CFR Part 26 eligibility standards are counted as DBEs;
- 5. To help remove barriers to the participation of DBEs in USDOT-assisted contracts; and
- 6. To assist in the development of firms that can compete successfully in the market place outside the DBE program.

2.0 Assurances of Non-Discrimination:

The contractor, subrecipient, or subcontractor shall not discriminate on the basis of race, color, sex or national origin in the performance of this contract. The contractor shall carry out applicable requirements of 49 CFR Part 26 in the award and administration of contracts. Failure by the contractor to carry out these requirements is

a material breach of this contract, which may result in the termination of this contract or such other remedy as the state deems appropriate. The contractor, subrecipient, or subcontractor shall ensure that all subcontract agreements contain this non-discrimination assurance.

3.0 Definitions:

- (A) Disadvantaged Business Enterprise (DBE): a for-profit small business concern which meets both of the following requirements:
 - (1) Is at least 51 percent owned by one or more socially and economically disadvantaged individuals or, in the case of any publicly owned business, at least 51 percent of the stock is owned by one or more such individuals; and,
 - (2) Whose management and daily business operations are controlled by one or more of the socially and economically disadvantaged individuals who own it.
- **(B) Socially and Economically Disadvantaged Individuals:** any individual who is a citizen (or lawfully admitted permanent resident) of the United States and who is:
 - (1) Any individual who is found to be a socially and economically disadvantaged individual on a case-by-case basis.
 - (2) Any individual in the following groups, members of which are rebuttably presumed to be socially and economically disadvantaged:
 - (i) "Black Americans," which includes persons having origins in any of the Black racial groups of Africa;
 - (ii) "Hispanic Americans," which includes persons of Mexican, Puerto Rican, Cuban, Central or South American, or other Spanish or Portuguese culture or origin, regardless of race;
 - (iii) "Native Americans," which includes persons who are American Indians, Eskimos, Aleuts, or Native Hawaiians;
 - (iv) "Asian-Pacific Americans," which includes persons whose origins are from Japan, China, Taiwan, Korea, Burma (Myanmar), Vietnam, Laos, Cambodia (Kampuchea), Thailand, Malaysia, Indonesia, the Philippines, Brunei, Samoa, Guam, the U.S. Trust Territories of the Pacific Islands (Republic of Palau), the Commonwealth of the Northern Marianas Islands, Macao, Fiji, Tonga, Kiribati, Tuvalu, Nauru, Federated States of Micronesia, or Hong Kong;

- (v) "Subcontinent Asian Americans," which includes persons whose origins are from India, Pakistan, Bangladesh, Bhutan, the Maldives Islands, Nepal or Sri Lanka;
- (vi) "Women;"
- (vii) Any additional groups whose members are designated as socially and economically disadvantaged by the Small Business Administration (SBA), at such time as the SBA designation becomes effective.
- **(C) Joint Venture:** an association of a DBE firm and one or more other firms to carry out a single, for-profit business enterprise, for which parties combine their property, capital, efforts, skills and knowledge, and in which the DBE is responsible for a distinct, clearly defined portion of the work of the contract and whose share in the capital contribution, control, management, risks, and profits of the joint venture are commensurate with its ownership interest.
- (D) Non-DBE: any firm that is not a DBE.
- **(E) RACE-CONSCIOUS**: a measure or program is one that is focused specifically on assisting only DBEs, including women-owned DBEs.
- **(F) RACE-NEUTRAL**: a measure or program is one that is, or can be, used to assist all small businesses. For the purposes of this part, race-neutral includes gender-neutrality.

4.0 Working with DBEs:

The Department works with DBEs and assists them in their efforts to participate in the highway construction program. All bidders should contact the Civil Rights Office at the address shown below for assistance in their efforts to use DBEs in the construction program of the Department:

Arizona Department of Transportation
Civil Rights Office
1135 N. 22nd Avenue (second floor), Mail Drop 154A
Phoenix, AZ 85009
Phone (602) 712-7761
FAX (602) 712-8429

5.0 Applicability:

The Department has established an overall annual goal for DBE participation on Federal-aid contracts. The Department intends for the goal to be met with a combination of race conscious efforts and race neutral efforts. Race conscious participation occurs where the contractor uses a percentage of DBEs, as defined herein, to meet the contract-specified goal. Race neutral efforts are those that are, or can be, used to assist all small businesses or increase opportunities for all small businesses. The regulation, 49 CFR 26, defines race neutral as when a DBE wins a prime contract, is awarded a subcontract on a project without DBE goals, and is awarded a subcontract from a prime contractor that did not consider the firm's DBE status.

The contractor shall meet the goal specified herein with DBEs, or establish that it was unable to meet the goal despite making good faith efforts to do so. Prime contractors are encouraged to obtain DBE participation above and beyond any goals that may be set for this project.

The provisions are applicable to all bidders including DBE bidders.

6.0 Certification:

Certification as a DBE shall be predicated on:

- (1) The completion and execution of an application for certification as a "Disadvantaged Business Enterprise".
- (2) The submission of documents pertaining to the firm(s) as stated in the application(s), including but not limited to a statement of social disadvantage and a personal financial statement.
- (3) The submission of any additional information which the Department may require to determine the firm's eligibility to participate in the DBE program.
- (4) The information obtained during the on-site visits to the offices of the firm and to active job-sites.

Applications for certification may be filed with the Department at any time. Both hardcopy submission and online submission is available.

For hardcopy submissions, applications for certification are available at the Department's Civil Rights Office, 1135 N. 22nd Avenue (second floor), mail drop 154A, Phoenix, Arizona 85009, phone (602) 712-7761. Hardcopy applications may also be obtained

through the internet at www.azdbe.org. Hardcopy applications must be filed through the Civil Rights Office at the above address.

For online submissions, the online application process may be accessed through the internet at www.azdbe.org.

DBE firms and firms seeking DBE certification shall cooperate fully with requests for information relevant to the certification process. Failure or refusal to provide such information is a ground for denial or removal of certification.

Arizona is a member of the AZ Unified Certification Program (AZUCP). Only DBE firms that are certified by the AZUCP are eligible for credit on ADOT projects. A list of DBE firms certified by AZUCP is available on the internet at www.azdbe.org. The list will indicate contact information and specialty for each DBE firm, and may be sorted in a variety of ways. However, ADOT does not guarantee the accuracy and/or completeness of this information, nor does ADOT represent that any licenses or registrations are appropriate for the work to be done.

The Department's certification is not a representation of qualifications and/or abilities. The contractor bears all risks that the firm may not be able to perform its work for any reason.

7.0 General:

Each contractor shall establish a program that will ensure nondiscrimination in the award and administration of contracts and subcontracts.

Each contractor shall also designate a full time employee who shall be responsible for the administration of the contractor's DBE program.

Agreements between the bidder and a DBE in which the DBE promises not to provide subcontracting quotations to other bidders are prohibited.

8.0 DBE Subcontractor Payment Reporting:

The Department is required to collect data on DBE and non-DBE participation to report to FHWA on Federal-aid projects. The contractor is notified that such record keeping is required by the Department for tracking DBE participation.

The contractor shall submit a report on a monthly basis indicating the amounts earned by and paid to all DBEs and non-DBEs working on the project. In addition, the contractor shall require that all DBE and non-DBE subcontractors verify receipt of payment.

The contractor shall provide all such required information for the current month by the 5th of the following month. The required information shall be submitted electronically through the Department's web-based payment tracking system (https://adot.dbesystem.com).

9.0 Goals:

The minimum goal for participation by DBEs on this project is as follows:

5.77 Percent

The percentage of DBE participation shall be based on the total bid.

10.0 Crediting DBE Participation Toward Meeting Goals:

10.01 General Requirements:

Only the value of the work actually performed by the DBE can be credited toward DBE participation. Credit towards the contractor's DBE goal is given only after the DBE has been paid for the work performed.

The contractor bears the responsibility to determine whether the DBE possesses the proper contractor's license(s) to perform the work. If a DBE cannot complete its work due to failure to obtain or maintain its licensing, the contractor bears the responsibility to immediately request approval to replace the DBE with another DBE and notify the Engineer and the Civil Rights Office.

The Department's certification is not a representation of qualifications and/or abilities. The contractor bears all risks that the DBE may not be able to perform its work for any reason.

A DBE may participate as a prime contractor, subcontractor, joint venture partner with either a prime contractor or a subcontractor, or as a vendor of materials or supplies. A DBE joint venture partner shall be responsible for a clearly defined portion of the work to be performed, in addition to meeting the requirements for ownership and control.

The dollar amount of work to be accomplished by DBEs, including partial amount of a lump sum or other similar item, shall be on the basis of subcontract, purchase order, hourly rate, rate per ton, etc., as agreed to between parties.

With the exception of bond premiums, all work must be attributed to specific bid items. Where work applies to several items, the DBE contracting arrangement must specify unit price and amount attributable to each bid item. DBE credit for any individual item of work

performed by the DBE shall be the lesser of the amount to be paid to the DBE or the prime contractor's bid price. If the amount bid by the DBE on any item exceeds the prime contractor's bid amount, the prime contractor may not obtain credit by attributing the excess to other items.

Where more than one DBE is engaged to perform parts of an item (for example, supply and installation), the total amount payable to the DBEs will not be considered in excess of the prime contractor's bid amount for that item.

Bond premiums may be stated separately, so long as the arrangement between the prime contractor and the DBE provides for separate payment not to exceed the price charged by the bonding company.

DBE credit may be obtained only for specific work done for the project, supply of equipment specifically for physical work on the project, or supply of materials to be incorporated in the work. DBE credit will not be allowed for costs such as overhead items, capital expenditures (for example, purchase of equipment), and office items.

If a DBE performs part of an item (for example, installation of materials purchased by a Non-DBE), the DBE credit shall not exceed the lesser of (1) the DBE's contract or (2) the prime contractor's bid for the item, less a reasonable deduction for the portion performed by the Non-DBE.

When a DBE performs as a partner in a joint venture, only that portion of the total dollar value of the contract which is clearly and distinctly performed by the DBE's own forces can be credited toward the DBE goal.

The contractor may credit second-tier subcontracts issued to DBEs by non-DBE subcontractors. Any second-tier subcontract to a DBE used to meet the goal must meet the requirements of a first-tier DBE subcontract.

All DBE and non-DBE subcontracting activity must be reported by the contractor and counted toward participation. This includes lower-tier subcontracting regardless of whether or not the DBE is under contract with another DBE.

DBE prime contractors must meet the DBE participation goal or demonstrate good faith efforts. This is determined by counting the work the DBE has committed to performing with its own forces, as well as the work that it has committed to be performed by DBE subcontractors and DBE suppliers.

A prime contractor may credit the entire amount of that portion of a construction contract that is performed by the DBE's own forces. The cost of supplies and materials obtained by the DBE for the work of the contract can be included so long as that cost is

reasonable. Leased equipment may also be included. No credit is permitted for supplies purchased or equipment leased from the prime contractor or its affiliate(s).

When a DBE subcontracts a part of the work of its contract to another firm, the value of the subcontract may be credited towards the DBE goal only if the DBE's subcontractor is itself a DBE and performs the work with its own forces. Work that a DBE subcontracts to a non-DBE firm does not count toward a DBE goal.

A prime contractor may credit the entire amount of fees or commissions charged by a DBE firm for providing a bona fide service, such as professional, technical, consultant, or managerial services, or for providing bonds or insurance specifically required for the performance of a USDOT-assisted contract, provided the fees are reasonable and not excessive as compared with fees customarily allowed for similar services.

10.02 Police Officers:

DBE credit will not be permitted for procuring DPS officers. For projects on which officers from other agencies are supplied, DBE credit will be given only for the broker fees charged, and will not include amounts paid to the officers. The broker fees must be reasonable.

10.03 Commercially Useful Function:

As a prime contractor, a DBE shall perform a significant portion of the contract work with its own work force in accordance with normal industry practices and Subsection 108.01 - Subletting of Contract of the Standard Specifications.

A prime contractor can credit expenditures to a DBE subcontractor toward DBE goals only if the DBE performs a commercially useful function on the contract. A DBE performs a commercially useful function when it is responsible for execution of the work of a contract and is carrying out its responsibilities by actually performing, managing, and supervising the work involved. To perform a commercially useful function, the DBE must also be responsible, with respect to materials and supplies on the contract, for negotiating price, determining quality and quantity, ordering the material, and installing (where applicable) and paying for the material itself. To determine whether a DBE is performing a commercially useful function, the Department will evaluate the amount of work subcontracted, industry practices, whether the amount the firm is to be paid under the contract is commensurate with the work it is actually performing and the DBE credit claimed for its performance of the work, and other relevant factors.

A DBE will not be considered to perform a commercially useful function if its role is limited to that of an extra participant in a transaction, contract, or project through which funds are passed in order to obtain the appearance of DBE participation. In determining

whether a DBE is such an extra participant, the Department will examine similar transactions, particularly those in which DBEs do not participate.

If a DBE does not perform or exercise responsibility for at least 30 percent of the total cost of its contract with its own work force, or if the DBE subcontracts a greater portion of the work of a contract than would be expected on the basis of normal industry practice for the type of work involved, the Department will presume that the DBE is not performing a commercially useful function.

When a DBE is presumed not to be performing a commercially useful function as provided above, the DBE may present evidence to rebut this presumption. Decisions on commercially useful function matters are subject to review by FHWA, but are not administratively appealable to U.S. DOT.

10.04 Trucking:

The Department will use the following factors in determining whether a DBE trucking company is performing a commercially useful function. The DBE must be responsible for the management and supervision of the entire trucking operation for which it is responsible on a particular contract, and there cannot be a contrived arrangement for the purpose of meeting DBE goals.

The DBE must itself own and operate at least one fully licensed, insured, and operational truck used on the contract on every day that credit is to be given for trucking.

The contractor will receive credit for the total value of transportation services provided by the DBE using trucks it owns, insures and operates, and using drivers it employs.

The DBE may lease trucks from another DBE firm, including an owner-operator who is certified as a DBE. The DBE who leases trucks from another DBE receives credit for the total value of the transportation services.

The DBE may also lease trucks from a non-DBE firm, including an owner-operator. The DBE who leases trucks from a non-DBE is entitled to credit for the total value of the transportation services provided by non-DBE lessees not to exceed the value of transportation services provided by DBE-owned trucks on the contract. Additional participation by non-DBE lessees results in credit only for the fee or commission paid to the DBE as a result of the lease agreement.

Example: DBE Firm X uses two of its own trucks on contract. It leases two trucks from DBE Firm Y and six trucks from non-DBE firm Z. DBE credit would only be awarded for the total value of transportation services provided by Firm X and Firm Y, and may also

be awarded for the total value of transportation services provided by four of the six trucks provided by Firm Z. In all, full credit would be allowed for the participation of eight trucks. With respect to the other two trucks provided by Firm Z, DBE credit could be awarded only for the fees or commissions pertaining to those trucks Firm X receives as a result of the lease with Firm Z.

10.05 Materials and Supplies:

The Department will credit expenditures with DBEs for material and supplies towards the DBE goal as follows. If the materials or supplies are obtained from a DBE manufacturer, 100 percent of the cost of the materials or supplies is credited. A manufacturer is defined as a firm that operates or maintains a factory or establishment that produces, on the premises, the materials, supplies, articles, or equipment required under the contract, and of the general character described by the specifications.

If the materials or supplies are purchased from a DBE regular dealer, 60 percent of the cost of the materials or supplies is credited. A DBE regular dealer is defined as a firm that owns, operates, or maintains a store or warehouse or other establishment in which the materials, supplies, articles, or equipment of the general character described by the specifications and required under the contract are bought, kept in stock, and regularly sold or leased to the public in the usual course of business. To be a regular dealer, the firm must be an established, regular business that engages, as its principal business and under its own name, in the purchase and sale or lease of the products in question. A firm may be a DBE regular dealer in such bulk items as petroleum products, steel, cement, stone or asphalt without owning, operating, or maintaining a place of business, as provided above, if the person both owns and operates distribution equipment for the products. Any supplementing of regular dealers' own distribution equipment shall be by a long-term lease agreement, and not on an ad-hoc or contract-by-contract basis. Packagers, brokers, manufacturers' representatives, or other persons who arrange or expedite transactions are not regular dealers within the meaning of this paragraph and the paragraph above.

With respect to materials or supplies purchased from a DBE which is neither a manufacturer nor a regular dealer, the Department will credit the entire amount of the fees or commissions charged by the DBE for assistance in the procurement of the materials and supplies, or fees or transportation charges for the delivery of materials or supplies required on a job site, toward DBE goals, provided the fees are determined to be reasonable and not excessive as compared with fees customarily allowed for similar services. The cost of the materials and supplies themselves may not be counted toward the DBE goal.

DBE credit for supplying paving grade asphalt and other asphalt products will only be permitted for standard industry hauling costs, and only if the DBE is owner or lessee of

the equipment and trucks. Leases for trucks must be long term (extending for a fixed time period and not related to time for contract performance) and must include all attendant responsibilities such as insurance, titling, hazardous waste requirements, and payment of drivers.

11.0 Joint Checks:

11.01 Requirements:

A DBE subcontractor and a material supplier (or equipment supplier) may request permission for the use of joint checks for payments from the prime contractor to the DBE subcontractor and the supplier. Joint checks may be issued only if all the conditions in this subsection are met.

- 1. The DBE subcontractor must be independent from the prime contractor and the supplier, and must perform a commercially useful function. The DBE subcontractor must be responsible for negotiating the price of the material, determining quality and quantity, ordering the materials, installing (where applicable), and paying for the material. The DBE subcontractor may not be utilized as an extra participant in a transaction, contract, or project in order to obtain the appearance of DBE participation.
- 2. The use of joint checks will be allowed only if the prime contractor, DBE subcontractor, and material supplier establish that the use of joint checks in similar transactions is a commonly recognized business practice in the industry, particularly with respect to similar transactions in which DBE's do not participate.
- 3. A material or supply contract may not bear an excessive ratio relative to the DBE subcontractor's normal capacity.
- 4. There may not be any exclusive arrangement between one prime and one DBE in the use of joint checks that may bring into question whether the DBE is independent of the prime contractor.
- 5. Any arrangement for joint checks must be in writing, and for a specific term (for example, one year, or a specified number of months) that does not exceed a reasonable time to establish a suitable credit line with the supplier.
- 6. The prime contractor may act solely as the payer of the joint check, and may not have responsibility for establishing the terms of the agreement between the DBE subcontractor and the supplier.
- 7. The DBE must be responsible for receiving the check from the prime contractor and delivering the check to the supplier.

8. The prime contractor cannot require the DBE subcontractor to use a specific supplier, and the prime contractor may not participate in the negotiation of unit prices between the DBE subcontractor and the supplier.

11.02 Procedure and Compliance:

- 1. The Civil Rights Office must approve the agreement for the use of joint checks in writing.
- 2. After obtaining authorization for the use of joint checks, the prime contractor, the DBE, and the supplier must retain documentation to allow for efficient monitoring of the agreement.
- 3. Copies of canceled checks must be submitted with the payment information for the period in which the joint check was issued. Certificates of payment must indicate whether or not joint checks were used.
- 4. The prime contractor, DBE, and supplier each have an independent duty to report to the Department in the case of any change from the approved joint check arrangement.
- 5. Any failure to comply will be considered by the Department to be a material breach of this contract and will subject the prime contractor, DBE, and supplier to contract remedies and, in the case of serious violations, a potential for termination of the contract, reduction or loss of prequalification, debarment, or other remedies which may prevent future participation by the offending party.

12.0 Submission with Bids:

All bidders are required to certify in their bid proposal on the "Disadvantaged Business Enterprise Assurances" certificate either:

- (1) The established goal for DBE participation has been met and arrangements have been made at the time of bid with certified DBEs or
- (2) The bidder has been unable to meet the goal prior to the submission of the bid and has made good faith efforts to do so.

BIDS SUBMITTED WITH ALTERED, INCOMPLETE, OR UNSIGNED CERTIFICATES WILL BE CONSIDERED NON-RESPONSIVE.

Certifications on forms other than those furnished by the Department will be considered non-responsive.

13.0 Bidder Meeting DBE Goal:

13.01 General:

If the bidder indicates in the bid that it has met or exceeded the DBE goal, the DBE Intended Participation Affidavit, its attachments, and a written confirmation from each DBE that it is participating in the contract as provided on the affidavit, shall be submitted as follows:

- (1) The DBE Intended Participation Affidavit, its attachments, and the confirmations must be received by the Civil Rights Office no later than 4:00 P.M. on the fifth working day following the bid opening. Copies of this affidavit and the attachments are available from the Civil Rights Office, 1135 N. 22nd Avenue (second floor), mail drop 154A, Phoenix, Arizona 85009, phone (602) 712-7761, or on the internet at http://www.azdot.gov/inside_adot/CRO/DBEP.asp. This affidavit and its attachments shall indicate that the bidder has met or exceeded the DBE goal if this was indicated on the submittal with the bid.
- (2) The affidavit and attachments must be accurate and complete in every detail and must be signed by an officer of the contractor(s).
- (3) The DBE Intended Participation affidavit must be submitted listing the DBEs used and the creditable amounts.
- (4) A separate DBE Intended Participation affidavit attachment must be submitted for each DBE used to meet the goal of the project. The bidder shall indicate each DBE's name, the bid items the DBE will perform, and proposed subcontract amount. All partial items must be explained. If not, the DBE will be considered to be responsible for the entire item.
- (5) A written confirmation from each DBE used to meet the goal indicating that it is participating in the contract, as provided on the affidavit, must also be submitted at this time.
- (6) A bidder must determine DBE credit in accordance with Section 10 above, entitled "Crediting DBE Participation Toward Meeting Goals." The affidavit will be reviewed by the Civil Rights Office.
- (7) Only those DBE firms certified by the Arizona Unified Certification Program (AZUCP) at the time of the bid opening will be considered. It shall be the bidder's responsibility to ascertain the certification status of designated DBEs.
- (8) The bidder bears the risk of late delivery by the postal service or a delivery service. Late-filed affidavits will not be accepted.

13.02 Failure to Comply:

If the apparent low bidder fails to submit the required information by the stated time and in the manner herein specified, or if the submitted information reveals a failure to meet the requirements of the specifications, the apparent low bidder shall be ineligible to receive award of the contract and the bid will be rejected. The proposal guarantee (bid bond) shall be forfeited if no submission is made or if the State Transportation Board finds the submission was made in bad faith.

14.0 Documented Good Faith Effort:

14.01 General:

If the apparent low bidder has stated in its bid proposal that it has been unable to meet the DBE goal, that bidder must demonstrate, through detailed and comprehensive documentation, that good faith efforts have been made to solicit, assist, and use DBE firms to meet the DBE goal prior to the bid. The bidder cannot change its bid proposal after submission.

Failure to demonstrate good faith efforts to the satisfaction of ADOT will result in the rejection of the bid.

The apparent low bidder who cannot meet the DBE goal at the time bids are opened must submit its documentation of good faith effort to the Civil Rights Office. The bidder's documentation must be received by the Department's Civil Rights Office by 4:00 P.M. on the fifth working day after the bids are opened.

Bidders are encouraged to review Appendix A of 49 CFR Part 26.

In order to be awarded a contract on the basis of good faith efforts, a bidder must show that it took all necessary and reasonable steps to achieve the DBE goal which, by their scope, intensity, and appropriateness to the objective, could reasonably be expected to obtain sufficient DBE participation, even if they were not fully successful. The Department will consider the quality, quantity, and intensity of the different kinds of efforts the bidder has made. The efforts employed by the bidder should be those that one could reasonably expect a bidder to make if the bidder were actively and aggressively trying to obtain DBE participation sufficient to meet the DBE goal. Mere pro forma efforts are not sufficient good faith efforts to meet the DBE contract requirements.

The contractor shall, as a minimum, seek DBEs in the same geographic area in which it generally seeks subcontractors for a given project. If the contractor cannot meet the

goals using DBEs from this geographic area, the contractor, as part of its effort to meet the goals, shall expand its search to a reasonably wider geographic area.

The following is a list of types of efforts a bidder must address when submitting good faith effort documentation.

- (1) Soliciting through all reasonable and available means (e.g., attendance at pre-bid meeting, advertising, written notices, and other means) the interest of all certified DBEs who have the capability to perform the work of the contract. The bidder must solicit this interest within sufficient time to allow DBEs to respond to the solicitation. The bidder must determine with certainty if the DBEs are interested by taking appropriate steps to follow-up initial solicitations.
- (2) Selecting portions of the work to be performed by DBEs in order to increase the likelihood that the DBE goals will be achieved. This includes, where appropriate, breaking out contract work items into economically feasible units to facilitate DBE participation, even when the prime contractor might otherwise prefer to perform these work items with its own forces.
- (3) Providing interested DBEs with adequate information about the plans, specifications, and requirements of the contract in a timely manner to assist them in responding to a solicitation.
- (4) Negotiating in good faith with interested DBEs. It is the bidder's responsibility to make a portion of the work available to the DBE subcontractors and suppliers, and to select those portions of work or material needs consistent with the available DBE subcontractors and suppliers, so as to facilitate DBE participation. Evidence of such negotiation includes the names, addresses, and telephone numbers of DBEs that were considered; a description of the information provided from the plans and specifications for the work selected for subcontracting; and evidence as to why additional agreements could not be reached for DBEs to perform work.

A bidder using good business judgment would consider a number of factors in negotiating with subcontractors, including DBE subcontractors, and would take a firm's price and capabilities as well as contract goals into consideration. However, the fact that there may be some additional costs involved in finding and using DBEs is not in itself sufficient reason for a bidder's failure to meet the DBE goal, as long as such costs are reasonable. Also, the ability or desire of a prime contractor to perform the work of a contract with its own organization does not relieve the bidder of the responsibility to make good faith efforts. However, prime contractors are not required to accept higher quotes from DBEs if the price

difference is excessive or unreasonable. Documentation, such as copies of all other bids or quotes, must be submitted.

- (5) Not rejecting DBEs as being unqualified without sound reasons based on a thorough investigation of their capabilities. The contractor's standing within its industry, membership in specific groups, organizations or associations and political or social affiliations (for example, union vs. non-union employee status) are not legitimate causes for the rejection or non-solicitation of bids in the contractor's efforts to meet the project goal.
- (6) Making efforts to assist interested DBEs in obtaining bonding, lines of credit, or insurance as required by the recipient or contractor.
- (7) Making efforts to assist interested DBEs in obtaining necessary equipment supplies, materials, or related assistance or services.
- (8) Effectively using the services of available minority/women community organizations; minority/women contractors' groups; local, state, and Federal minority/women business assistance offices; and other organizations as allowed on a case-by-case basis to provide assistance in the recruitment and placement of DBEs.

In determining whether a bidder has made good faith efforts, the Department will take into account the ability of other bidders to meet the DBE goal.

The bidder will not be considered to have made good faith efforts if the bidder failed to contact the ADOT Civil Rights Office prior to the letting, either in writing, by e-mail, or by telephone, to inform the Civil Rights Office of the firm's difficulty in meeting the DBE goals on a given project, and to request assistance. If the bidder contacts the Civil Rights Office by telephone, the contact must be documented in a telephone log indicating the date and time of call, and name of the person to which he spoke. The telephone number for the Civil Rights Office is (602) 712-7761. The contact must be made in sufficient time to allow the Civil Rights Office to provide assistance.

The ADOT Civil Rights Office will analyze the submittal to determine if in fact good faith efforts have been demonstrated consistent with ADOT procedures and the Federal regulations, 49 CFR 26, Appendix A.

The bidder may appeal the determination of the Civil Rights Office to the State Engineer. That appeal must be in writing and personally delivered or sent by certified mail, return receipt requested, to the State Engineer. The protest must be received by the State Engineer no later than seven calendar days after the decision of the Civil Rights Office. Copies of the protest shall be sent by the protestant to every bidder, at the same time

the protest is submitted to the State Engineer. Any other interested party may submit a response to the appeal no later than seven calendar days after the appeal is requested. Responses from other interested parties must also be in writing and personally delivered or sent by certified mail, return receipt requested, to the State Engineer. Any interested party submitting such response shall also provide a copy of its response to every bidder, at the same time the protest is submitted to the State Engineer. The State Engineer shall promptly consider any appeals under this subsection and notify all bidders of the State Engineer's findings and decision.

Any interested party may protest the State Engineer's decision to the Transportation Board, pursuant to the requirements of Subsection 103.10 of the Standard Specifications.

14.02 Failure to Comply:

If the apparent low bidder fails to submit the required information by the stated time and in the manner herein specified, or if the submitted information reveals a failure to meet the requirements of the specifications, the apparent low bidder shall be ineligible to receive award of the contract and the bid will be rejected. The proposal guarantee (bid bond) shall be forfeited if no submission is made or if the State Transportation Board finds the submission was made in bad faith.

15.0 Rejection of Low Bid:

If, for any reason, the bid of the apparent low bidder is rejected, there will be a new apparent low bidder. The Department will notify the new apparent low bidder, and this bidder shall submit its subsequent detailed submission as set forth in paragraph 12 or 13 above.

16.0 Time is of the Essence:

TIME IS OF THE ESSENCE IN RESPECT TO THE DBE PROVISIONS.

17.0 Contract Performance:

Contract items of work designated by the contractor to be awarded to DBEs shall be performed by the designated DBE or a Department-approved DBE substitute. DBE contract work items shall not be performed by the contractor, or a non-DBE subcontractor without prior approval by the Civil Rights Office. The DBE must perform a commercially useful function; that is, the DBE must manage, perform, and supervise a distinct element of work.

The Department reserves the right to inspect all records of the contractor and all records of the DBEs concerning this contract.

The contractor shall provide to the Engineer, at the pre-construction conference, copies of completed and signed subcontracts purchase orders, invoices, etc., with the appropriate DBEs.

Within five working days of the preconstruction conference, the contractor shall also provide electronic copies of signed subcontract agreements to the Civil Rights Office through the Department's web-based payment tracking system (https://adot.dbesystem.com). As part of this submittal, contractors shall be required to log into the system and enter the name, contact information, and subcontract amounts for all subcontractors and vendors performing on the project as verification that scopes of services and commitments made through the DBE Intended Participation Affidavits are being met.

Subcontract agreements shall include all required assurances, including FHWA Form 1273, and the prompt payment and return of retention requirements specified in Subsection 109.06(B) of the specifications. Each page of each required attachment must be dated and initialed by the DBE in order for the subcontract to be considered valid. Contractors executing agreements with subcontractors, DBE or non-DBE, that materially modify federal regulation and state statutes, or prompt payment and retention requirements, through subcontract terms and conditions will be found in breach of contract which may result in termination of the contract, or any other such remedy as the Engineer deems appropriate.

Use of a DBE named on the DBE Intended Participation Affidavit is a condition of award. Substitution will not be allowed without written evidence from the prime contractor and DBE that the DBE is unable or unwilling to perform. Contractors may not terminate a DBE subcontract for convenience, in whole or in part, except to the extent that the Department has eliminated items of work subcontracted to the DBE. All terminations, substitutions, and reductions in scope must be approved by the Civil Rights Office.

18.0 Non-Performance by DBEs:

In the event a DBE is unable or unwilling to fulfill its agreement with the contractor, the contractor will immediately notify the Engineer and provide all facts surrounding the matter. Such failure on the part of a DBE will not relieve the contractor of responsibility for meeting the DBE goal on the contract. The contractor shall immediately make reasonable good faith efforts to obtain another certified DBE to perform an equal or greater dollar value of work to the extent needed to meet the DBE goal. The substitute DBE's name, description of work, and dollar value of work shall be submitted to the Engineer and the Department's Civil Rights Office. Approval of the Civil Rights Office must be obtained prior to the substitute DBE beginning work.

In the event a prime contractor is unable, after a substantial good faith effort, to obtain another certified DBE, the Department's Civil Rights Office may lower the DBE goal on the project. However, the Civil Rights Office must approve this in writing prior to a Non-DBE starting the work which had been subcontracted to the DBE.

19.0 Compliance:

The contractor's achievement of the goal is measured by actual payments made to the DBEs. The contractor shall submit at the completion of the project the "Certification of Payments to DBE Firms" affidavit for each DBE firm working on the project. This affidavit shall be signed by the prime contract and the relevant DBE, and submitted to the Civil Rights Office. At that time, a copy of each completed affidavit shall also be submitted to the Engineer.

Acceptance and final payment to the contractor, in accordance with Subsections 105.20 and 109.09, will not be made until all "Certification of Payments to DBE Firms" affidavits are received and deemed acceptable by the Engineer and the Civil Rights Office.

20.0 Sanctions:

If the Department determines that the contractor has failed to make sufficient reasonable efforts to meet contract DBE goals, or to otherwise carry out these DBE special provisions, such failure shall constitute a breach of contract and may result in termination of the contract, or any other such remedy as the Engineer deems appropriate.

If the Engineer determines that such failure is not cause to terminate the contract, an amount equal to the value of the DBE goal that was not obtained will be deducted from the payment due the contractor. However, if the failure is the first by the contractor, and the Engineer determines the failure was an unintentional error or oversight, the amount to be deducted may be reduced up to one-half (1/2) of the value of the unobtained DBE goal as determined by the Civil Rights Office. In addition to any other sanctions, willful failure of the contractor or a DBE to comply with this contract or with the Federal DBE regulations may result in disqualification from further contracting, subcontracting, or other participation in ADOT projects.

(MENTOR, 02/23/06)

MENTOR-PROTEGE PROGRAM

Description:

Purpose:

The Mentor-Protege program is an initiative to encourage and develop disadvantaged businesses in the highway construction industry. The program will permit contractors to provide certain types of assistance to certified Disadvantaged Business Enterprise (DBE) subcontractors on highway construction projects.

The program is intended to increase legitimate DBE activities and is not intended to diminish nor circumvent existing DBE rules or regulations. Abuse of this program may be used as the basis for actions against both categories of firms including suspension or debarment.

Policy:

It is the policy of ADOT that contractors and certified DBE subcontractors may engage in a Mentor-Protege agreement under certain conditions. Such an agreement must be mutually beneficial to both parties and ADOT in fulfilling requirements of 49 Code of Federal Regulations Part 23.

Definitions:

DBE: The definition, status, and requirements of DBE firms are defined by 49 CFR Part 23. Please also refer to the special provision entitled "Disadvantaged Business Enterprises".

Mentor: A designated contractor who oversees the development of a designated DBE subcontractor by training, counseling, assisting, and sponsoring the DBE firm in an ADOT approved Mentor-Protege Program.

Protege: An ADOT-certified DBE subcontractor who is guided by a mentor through training and specialized assistance to gain experience, develop expertise in highway construction, and attain general business growth in an approved Mentor-Protege program.

Mentor-Protege Development Plan: A detailed plan outlining a management agreement between a contractor (who agrees to serve as a mentor) and a DBE subcontractor (who agrees to serve as a protege).

Implementation:

Approval Process:

- (1) When a contractor and DBE agree to engage in a Mentor-Protege Development Plan Agreement, ADOT Civil Rights Office will be notified by either party for the purpose of (a) reviewing requirements of STAA, 49 CFR part 23, and Mentor-Protege program; (b) establishing timeline for processing Agreement; (c) preliminary review of Agreement objective(s) and duration; and (d) reporting requirements. (A copy of the suggested form of agreement is included in these special provisions).
- (2) A completed Mentor-Protege Development Plan will be submitted to ADOT within 30 days following the initial review. Approval of the Agreement by ADOT will be in two stages:
 - a) General approval of Agreement by ADOT within 15 working days following submission of Agreement.
 - b) Approval of working plan for the designated project where a Mentor-Protege Development Plan will be implemented.
- (3) Duration of a Mentor-Protege Development Plan may exceed that of a single project, not to exceed three years. Duration of a working plan may exceed that of a single project. However, the continued use of an existing working plan must be approved by the ADOT Civil Rights Office prior to beginning work on a new project.
- (4) The Mentor-Protege program is not intended to provide DBE firms with a means to avoid management and operational responsibilities. Mentors cannot be responsible for the management of DBE proteges. Under the program, all administrative functions must be performed by personnel responsible to or employed by protege. The protege must retain final decision making responsibilities.
- (5) Mentor and protege shall agree to an interview by ADOT Civil Rights Office during the development of the Mentor-Protege Development Plan.
- (6) Mentor and protege shall agree to evaluations by ADOT. The frequency and method will depend on the project.

Content of Mentor-Protege Development Plan:

A Mentor-Protege Development Plan Agreement shall address the following:

- (1) Areas of Assistance: Identify the specific areas in which the protege requires assistance.
- (2) Schedule of Assistance: Develop an Action Plan which defines the types and scope of assistance the mentor will provide to meet the protege's needs.
- (3) Responsibilities: Define the responsibilities of the mentor and the protege in each of the activities.
- (4) Benchmarks: Include measurable benchmarks to be reached by the protege at successive stages of the plan.
- (5) Evaluation: Provide formal evaluations of the protege's attainment of benchmarks. Evaluations must be made by both the mentor and the protege and reviewed by ADOT.
- (6) Duration: Specify the maximum time frame the development plan agreement can remain in effect not to exceed three years.
- (7) Assurances: Provide assurances that all agreements, oral and written, pertaining to the Mentor-Protege program do not improperly obtain the benefits of the DBE program.
- (8) Key Personnel: Identify mentor's representative(s) responsible for training and/or coordinating the assistance provided to the protege.
- (9) Fees: Identify any fees paid as a condition of the agreement.
- (10) Copies of agreements: Attach copies of all bonding, security, lease agreements, notes, contracts, etc., made for the duration of the Mentor-Protege Plan.

Type of Assistance:

The type of assistance provided by contractors may include, but not be limited to:

- (1) Financial:
 - a) Working Capital Secured by Time Demand Notes or Stocks. Proteges acquiring working capital through the issuance of stocks must maintain no less than 51 percent ownership to maintain DBE certification. Time demand notes may be used

to secure working capital. However, any abusive use of recall features will be cause for terminating program. Where working capital is secured by stocks or demand notes, a third party such as a bank could receive progress payments for work accomplished by the protege, made out jointly to the agent and the protege and make payments, on behalf of the protege, to material suppliers or for Federal and State payroll taxes, etc. In no case can the day-to-day control of the firm be relinquished by the disadvantaged owner as a requirement of the loan.

b) Bonding. Mentors may bond the entire job and charge a pro-rata share of the cost to the protege. Mentors may bond the entire job and carry the protege by absorbing the cost of the bond. Arrangements of the bonding must be included in the Schedule of Assistance.

(2) Management Technical Assistance:

- a) Assist in conducting a Protege Self-Assessment by areas to be strengthened for long-range planning of the protege firm.
- b) Assist in developing business plan, loan packaging, and financial counseling.
- c) Assist the protege in setting up a cost accounting system and train the protege's personnel to assume full control.
- d) Provide training in plan interpretation, estimating, and materials supply function.
- e) Provide guidance in general project management and related areas to make the protege aware of techniques to improve productivity and competitiveness and broaden knowledge of industry practices.

(3) Operation:

- a) Equipment/Facilities Use. Equipment and facilities may be furnished by mentor, provided that separate lease agreements are made and control over the equipment and facilities are under the supervision of protege.
- b) Training of managers and specialists of the protege in state-of-the-art methods in the contracting industry.

c) Mentors may provide personnel with specialized expertise for a specific purpose and duration as outlined in the Action Plan. Such personnel must be on the protege's payroll and under direct supervision of the protege. Long term, continual, or repetitive use by a protege of personnel primarily employed by the mentor will be construed as an attempt to artificially inflate DBE participation and may be cause for termination of the Mentor-Protege agreement and decertification of the DBE.

General Practice:

- (1) Agreements may not include exclusive arrangements which limit competition.
- (2) DBE firms shall have the latitude to quote bids to other contractors.
- (3) The contractor and the DBE involved in a Mentor Protege agreement must remain separate and independent business entities.
- (4) Middlemen or passive conduits which serve no commercially useful function, or subcontractors acting essentially as brokers are unacceptable.
- (5) Formal or informal agreements which limit control and management by DBE firms are unacceptable.
- (6) Part ownership in a DBE firm by a non-disadvantaged entity, including a mentor, is permitted by the regulations (49 CFR 23) and may be necessary to ensure adequate capital and technical guidance of the DBE participant. However, any financial investment by the mentor must not create a situation wherein the mentor may assume control over the DBE firm.

Modifications:

Modifications to the Mentor-Protege Development Plan shall be subject to the approval of ADOT.

Termination:

The Mentor-Protege Development Plan may be terminated by mutual consent by both parties with notice to ADOT. ADOT may terminate approval of the Plan upon determination that:

(1) The protege firm no longer meets the eligibility standards for certification as a DBE.

- (2) Either party has failed or is unable to meet its obligations under the Development Plan.
- (3) The DBE is not progressing or is not likely to progress in accordance with the Development Plan.
- (4) The DBE has reached a satisfactory level of self-sufficiency to compete without special treatment provided in the Development Plan.

In the event a Mentor Protege Development Plan is terminated, the contractor will remain responsible for the DBE goals established in the project Special Provisions.

ARIZONA DEPARTMENT OF TRANSPORTATION

Mentor-Protege Development Plan Agreement

PART ONE: General Agreement

This agreement entered into this	day of		, in the city of
, Arizona, by and bety	ween	(he	reafter known as
Mentor), and	_ (hereafter kno	wn as Protege), in accor	dance with rules
and regulations of the Arizona I	Department of	Transportation (ADOT)	Mentor-Protege
program, and in accordance with	the requirement	s for increased Disadva	ntaged Business
Enterprises (DBE) participation in	n the Surface 1	Fransportation Act of 19	982 (STAA) and
Surface Transportation and Uniform	m Relocation As	ssistance Act of 1987 (S	TURAA).

This agreement is intended to cover the general relationship between the parties to insure compliance with STAA, STURAA, and ADOT guidelines, and to implement all provisions set forth in the Mentor-Protege Development Plan.

PART TWO: Assurances

- **2.1** Both mentor and protege will remain separate and independent business entities. Protege shall have the latitude to quote bids to other contractors.
- **2.2** Protege is an ADOT-certified DBE firm.
- **2.3** The Mentor-Protege program is not intended to provide DBEs with means to avoid management and operational responsibilities.
- **2.4** All agreements, oral and written, pertaining to this Mentor-Protege Plan Agreement do not cause the protege to improperly obtain the benefits of the DBE program.

PART THREE: Content of Plan

Both parties will agree to content of the plan which will include but not be limited to:

- **3.1** Exhibit A: Areas of Assistance--(Areas identified by both parties as the basis for providing assistance by mentor to protege.)
- **3.2** Exhibit B: Schedule of Assistance-- An Action Plan developed by both parties defining the types and scope of assistance; responsibilities of mentor and protege in each activity; resources to be utilized; and measurable benchmarks to be reached by protege.
- **3.3** Exhibit C: Key Personnel-- A list of mentor and protege representatives responsible for training and/or coordinating the Plan.

3.4 Exhibit D: Lease/Agreement(s)--Full copies of all lease agreements for equipment and facilities; financial agreements; and other agreements between the two parties and/or by third parties.

PART FOUR: Monitoring

- **4.1** Both parties hereby specifically consent to the monitoring of this contract by the appropriate federal and state officials or their agents, and to agree to cooperate with such agencies.
- **4.2** Both mentor and protege agree to evaluate the progress of the Plan at scheduled intervals with the results reviewed by ADOT.

PART FIVE: Duration

The duration of the Plan will coincide with the length of the project for which the plan was intended. Extended agreement plans shall not exceed a period of three years.

PART SIX: Modifications

None of these agreements may be modified except in writing signed by both parties and approved by ADOT.

PART SEVEN: Termination

The mentor or protege retains the right to terminate this agreement by showing cause in a written notice to all parties and ADOT. ADOT may terminate the approval of this agreement by showing cause in a written notice to mentor and protege. In the event of termination of agreement or termination of ADOT approval, the contractor will remain responsible for the DBE goals established in the project Special Provisions.

PART EIGHT: Privacy Act Provision

The information contained herein and on attachments is used for the ADOT Mentor-Protege Program only, and may not be disclosed without the express permission of all parties involved in this agreement.

IN WITNESS WHEREOF, the parties hereto have caused this agreement to be executed by their duly authorized officers on the day and year first above written.

Date	Mentor Firm (Authorized Official Name)	Signature	_
Date	Protege Firm (Authorized Official Name)	Signature	_

April 1987

GENERAL REQUIREMENTS:

MANDATORY PRE-BID CONFERENCE:

A mandatory pre-bid conference will be held on Wednesday, July 27 at 10:00 am in the auditorium of the Arizona Department of Transportation, located in the Administration Building, at 206 South 17th Avenue, Phoenix, Arizona, 85007.

In order to bid the project, a contractor shall attend the mandatory pre-bid conference. Subsequent to the mandatory pre-bid meeting, no Bid Proposal Pamphlets will be sold to a contractor that did not attend the mandatory pre-bid conference. If a bidder fails to attend the mandatory pre-bid conference and submits a bid, the bid proposal will be considered irregular and will be rejected. See Subsections 102.05 and 102.1 O(B).

BIDDER'S LIST REQUIREMENT:

Bidders shall submit a list of the names of all subcontractors, service providers, manufacturers and suppliers submitting bids, proposals or quotes for this project on the "List of Subcontractors, Suppliers, Service Providers and Manufacturers Bidding ADOT Contracts" form. The form is appended to the Special Provisions.

All bidders must submit the required form, whether or not the bid is the low bid.

Bidders must submit this form with all requested information to the ADOT Civil Rights Office no later than 4:00 p.m. on the fifth working day after bids are opened. Faxed copies are acceptable. The fax number is (602) 712-8429.

The address for the Department's Civil Rights Office is 1135 N. 22nd Avenue (second floor), Phoenix, Arizona 85009.

IF THE BIDDER FAILS TO SUBMIT THE REQUIRED INFORMATION BY THE STATED TIME AND IN THE MANNER HEREIN, THE BIDDER SHALL BE INELIGIBLE FOR AWARD OF THE CONTRACT.

The form must be complete and must include all the names and contact information for all subcontractors, service providers, manufacturers and suppliers that submitted bids, proposals, or quotes on this project regardless of the bidder's intentions to use the sub bid. Information on second tier bids is not required.

Title 49 of the Code of Federal Regulations, Part 26.11, required ADOT to create and maintain a bidders list. The purpose of this list is to develop the list of the DBE and non-DBE firms seeking to work on Federal-aid highway construction contracts. This information is then used to set ADOT's overall DBE goal. The regulation requires the following information be collected: the firm's name; the firm's address; the firm's status as a DBE or non-DBE; the age of the firm; and the annual gross receipts of the firm.

The Civil Rights Office will contact listed firms to obtain information from them that will be used in the agency's annual DBE goal setting process. This information will be maintained as confidential to the extent allowed by federal and state law.

CARGO PREFERENCE ACT:

1.0 Description

The Federal Highway Administration (FHWA) in partnership with the Federal Maritime Administration has mandated the implementation of 46 CFR 381 making the requirements of the Cargo Preference Act (CPA) applicable to the Federal Aid Highway Program.

The requirements apply to items transported by ocean vessel.

The requirements of 46 CFR 381 apply to materials or equipment acquired for a specific federal-aid highway project. In general, the requirements are not applicable to goods or materials that come from inventories independent of FHWA-funded contracts.

Information related to the CPA is presented in "Cargo Preference Requirements – Questions and Answers" available from the FHWA at https://www.fhwa.dot.gov/construction/cqit/cargo/qa.cfm.

2.0 Contract Requirements

The contractor shall comply with the requirements of the Cargo Preference Act 46 CFR 381.7(a)-(b). By executing a construction contract for this project, the contractor agrees:

- (1) To utilize privately owned United States-flag commercial vessels to ship at least 50 percent of the gross tonnage (computed separately for dry bulk carriers, dry cargo liners, and tankers) involved, whenever shipping any equipment, material, or commodities pursuant to this contract, to the extent such vessels are available at fair and reasonable rates for United States-flag commercial vessels.
- (2) To furnish within 20 days following the date of loading for shipments originating within the United States or within 30 working days following the date of loading for shipments originating outside the United States, a legible copy of a rated, 'on-board' commercial ocean bill-of-lading in English for each shipment of cargo described in the paragraph above to both the Engineer and to the Division of National Cargo, Office of Market Development, Maritime Administration, Washington, DC 20590.

(3) To insert the substance of the provisions of this clause in all subcontracts issued pursuant to this contract.

AVAILABILITY OF DOCUMENTS:

Project documents will be available as shown below:

Documents	Paper Format	Electronic Format	
Project Plans	X	X	
Special Provisions	Х	X	
Proposal Pamphlet	Х	X	
Additional Documents (if available)			
Cross Sections		X	
Earthwork Quantity Sheets		X	
Other Reports		X	
Existing Ground Digital Terrain Model (DTM)		X	
Design Digital Terrain Model (DTM)		X	

Documents in Electronic Format:

Project documents in electronic format are available on the Contracts and Specifications website.

In the case of any conflict or discrepancy between the project plans, specifications, or proposal pamphlet in paper and electronic format, the paper document shall govern.

The project plans are provided in PDF format. The Department makes no representation or warranties as to the compatibility, usability, or readability of the PDF plans with any system, software, hardware, or application package other than that on which the files were originally saved. The contractor bears the sole risk of any modifications, manipulations, or alterations to the plans.

The special provisions and proposal pamphlet are provided in PDF format. The Department makes no representation or warranties as to the compatibility, usability, or readability of the PDF documents with any system, software, hardware, or application package other than that on which the files were originally saved. The contractor bears the sole risk of any modifications, manipulations, or alterations to the special provisions and proposal pamphlet.

The cross sections, earthwork quantity sheets, and other reports, if applicable, are provided only in PDF format. They are provided for information purposes and contractor convenience only. They are not part of the contract documents. The contractor's use of the information in the cross sections, earthwork quantity sheets, and other reports is at the contractor's sole risk. The Department makes no representation or warranties as to the compatibility, usability, or readability of the PDF documents with any system, software, hardware, or application package other than that on which the files were

originally saved. The contractor bears the sole risk of any modifications, manipulations, or alterations to the documents.

The existing ground DTM and the design DTM, if applicable, are provided as DGN files. They are provided for information purposes and contractor convenience only. The DTMs are not part of the contract documents. The contractor's use of the information in the DTMs is at the contractor's sole risk. The Department makes no representation or warranties as to the compatibility, usability, or readability of the DTMs with any system, software, hardware, or application package other than that on which the files were originally prepared. The version of Microstation used to save the DTMs is indicated at http://www.azdot.gov/business/engineering-and-construction/CADD.

The Department is providing the electronic project files to bidders for informational purposes in conjunction with work or services to be provided to the Department under this project. Any use of the electronic files for any purposes other than for this project is prohibited.

ROADWAY CLOSURE / MAINTENANCE OF TRAFFIC:

The contractor shall complete the new bridge abutments, superstructure and roadway improvements within a 96-hour period. The Oatman Highway will be fully closed to through traffic during that 96-hour period within the project limits. The contractor is expected to use concurrent operations, additional manpower and equipment, and implement multiple shifts to complete the bridge and roadway work. The drilled shaft foundations and retaining walls shall be completed in advance of the 96-hour roadway closure period while two-way traffic is maintained.

The 96-hour full closure period will begin when the contractor closes the Oatman Highway to traffic as approved by the Engineer. The contractor shall implement the detour described on the project plans.

The contractor shall submit the proposed full roadway closure period dates at least four weeks prior to the closure for the Engineer's review and approval. The contractor shall also coordinate with the Engineer on notifying the traveling public at least two weeks prior to the Oatman Highway full roadway closure. The contractor shall not use a full roadway closure on a holiday, the day before or after a holiday weekend, or during a special event as described in the Special Events section in the General Requirements.

The Engineer will document the actual date and time of implementation of the work during the 96-hour full roadway closure period. Completion of the roadway approaches and the bridge abutment and superstructure is defined as when all roadway and bridge associated earthwork is completed, the full roadway pavement structural section is constructed, bridge abutments and superstructure are completed, temporary concrete barrier is installed, and the Oatman Highway is opened to two-way traffic. The Engineer will be the sole judge of when the required work is complete and the roadway can be safely opened to traffic.

Pavement marking, bridge barrier rail, guardrail installation and work outside of the travelled way need not be completed during the 96-hour roadway closure period. Temporary concrete barrier shall remain in-place during bridge barrier rail and guard rail installation to ensure driver safety. Lane closures outside of the 96-hour full closure may be allowed with the approval of the Engineer.

If not constructed during the full roadway closure, the new bridge barrier rail and guardrail shall be installed as soon as possible to safely allow two lanes of traffic on Oatman Highway and to minimize use of temporary concrete barrier as approved by the Engineer.

INCENTIVES/DISINCENTIVES:

Time is of the essence. The incentives and disincentives shall only apply to work activities required to be completed during the full 96-hour roadway closure period as described in the Roadway Closure / Maintenance of Traffic section in the General Requirements and as shown on the project plans.

The table below shows the Schedule of Incentives / Disincentives, including corresponding completion timeframes. For completion of the roadway closure work in 96 hours or less as determined by the Engineer, the contractor will receive a lump sum incentive payment as shown in the table. For each full or partial four-hour period after 100 hours that the work associated with the 96-hour roadway closure period is not completed and both lanes of the highway are not opened to traffic, a liquidated damage of \$3,300 will be deducted from monies due or becoming due to the contractor up to a maximum cap of \$75,900 for completion at 192 hours (8 days). No additional disincentives will be deducted from monies due or becoming due to the contractor for completion after 192 hours, 1 minute.

SCHEDULE OF INCENTIVES / DISINCENTIVES				
Completion Timeframe		Incentive	Disincentive (Deduction of	
From More Than	Up to	Payment	Monies Due)	
0 hours	94 hours	\$ 95,000	None	
94 hours, 1 min	96 hours	\$ 90,000	None	
96 hours, 1 min	100 hours	None	None	
100 hours, 1 min	104 hours	None	\$ 3,300	
104 hours, 1 min	108 hours	None	\$ 3,300	
Every 4-hour period up to 192 hours		None	\$ 3,300 x No. of 4-hr periods	
192 hours, 1 min		None	None	

SPECIAL EVENTS:

No roadway closures will be allowed on and during the following special events including Laughlin River Run Annual Motorcycle Rally and Historic Route 66 Fun Run® events as per the discretion of the Engineer. No contract work will be allowed on and during the following special events periods, unless otherwise approved by the Engineer.

Event	Start Date	End Date
Laughlin River Run Annual Motorcycle Rally	April 23, 2017	April 30, 2017
Historic Route 66 Fun Run®	May 5, 2017	May 7, 2017

The schedule dates for these events are estimated and are not finalized yet. The contractor shall verify the event schedules and plan to avoid any roadway closures and halt the work during these events as per the discretion of the Engineer.

FEDERAL HIGHWAY ADMINISTARTION (FHWA) – TECHNOLOGY SHOWCASE:

FHWA in cooperation with ADOT and Mohave County will organize an Accelerated Bridge Construction (ABC) technology showcase event during the bridge construction. Some portion of the event may be held onsite during the bridge construction. The contractor will need to coordinate and accommodate participants from different agencies to help FHWA and ADOT showcase the ABC technology.

COOPERATION BETWEEN CONTRACTORS:

During the term of this contract, Mohave County may have a contractor working on the channel and berm improvements project on the adjacent Havasu National Wildlife Refuge (HNWR) lands adjacent to this project limits. The contractor shall coordinate and cooperate fully with the County's contractor so as to benefit the HNWR, Mohave County, and the State of Arizona. There will be no separate measure or payment for the work of scheduling and coordinating with the work of the County contractor.

MARICOPA ASSOCIATION OF GOVERNMENTS STANDARDS:

The project plans and Special Provisions reference certain standard specifications and standard details promulgated by the Maricopa Association of Governments (MAG). The contractor shall use the MAG Uniform Standard Specifications for Public Works Construction, the latest Edition, for the references in these Special Provisions and on the project plans.

All concrete and aggregate base course shall be in compliance with ADOT specifications, not MAG specifications. The tables below show the Department's equivalent to be used for MAG concrete and aggregate base course.

MAG Concrete	ADOT Equivalent
Class AA	Class P
Class A	Class S
Class B	Class B

MAG Aggregate Base Course	ADOT Equivalent
A.B.C.	AB, Class 2

MAG Uniform Standard Specifications and Detail for Public Works Construction are available from:

Maricopa Association of Governments 302 North 1st Avenue, Suite 300 Phoenix, AZ 85003

Copies are also available on the internet at: http://www.mag.maricopa.gov.

References to sections of MAG in these special provisions will be so designated. All other sections and subsections specifications referenced shall be construed to be ADOT Standard Specifications unless otherwise stated in the Special Provisions.

PREVENTION OF PROLIFERATION OF NOXIOUS WEEDS:

Heavy equipment shall be steam cleaned or pressure washed to remove noxious weeds before it is brought onto the project site and steam cleaned/pressure washed again prior to release from the construction site. The contractor shall not locate the wash-down area near any wash and shall properly protect the wash-down site to prevent any discharge into downstream washes. The contractor shall sufficiently contain the equipment wash-down area so that all materials washed or connected with the washed materials can be either hauled off the project site and properly disposed of, or satisfactorily treated as approved by the Engineer. The contractor shall provide certifications to the Engineer that the equipment has been cleaned or washed as described herein.

There will be no direct measurement or payment for the work described above. The cost is considered as included in the price of contract items.

Items 8050003 and Section 810 of the Specifications also have requirements to minimize the proliferation of noxious weeds during the construction activities.

SEEDING MAINTENANCE PERIOD:

Item 8050003-Seeding (Class II), includes a 45 calendar-day maintenance period for each area on which seeding is required. The contractor shall schedule its work activities to ensure that all areas requiring seed are completed in time to allow the 45 calendar-day maintenance stage to be finalized within the specified contract time.

No time extension will be granted for failure to complete the 45 calendar-day maintenance period within the specified contract time.

EROSION/SEDIMENT CONTROL AND STORMWATER QUALITY:

The contractor shall give attention to the impact of the construction operations upon natural landscape, and shall take care to maintain natural surroundings undamaged at no additional cost to the Department. The contractor shall minimize soil disturbance by implementing Low Impact Development (LID) methods to control erosion as close as possible to the source of disturbance.

The contractor shall use all means necessary to significantly reduce impacts by staging/stockpiling and carrying out project activities in such a way as to minimize the potential for erosion and discharge of pollutants from the project site.

In addition to what is shown in the plans and/or details, when needed, the contractor shall apply perimeter control Best Management Practices (BMPs) (wattles/silt fences) on the down-slope perimeter of construction disturbed areas, on-site staging, and stockpiling at no additional cost to the Department. To prevent sediment from bypassing the wattle/silt fences ends, the end of the wattles/silt fences shall be turned up the slopes for a minimum of 3 feet to form an "L" shape. No portion of the wattle/silt fences shall be installed within 6 feet from the edge of the pavement. Wattles/silt fences shall not be placed over any driveways or access roads that intersect with the roadway mainline. Additionally, wattles/silt fences shall not be placed on the flow path of inlets and outlets of drainage facilities. Perimeter control BMPs (wattles/silt fences) shall be installed in accordance with the manufacturer's instructions. The contractor shall adjust the field layout of erosion control and sediment prevention elements as approved by the Engineer. The contractor shall also observe ADOT traffic safety standards when installing perimeter control BMPs in the traffic clear zone/recovery area.

The contractor shall develop and implement procedures to avoid earth disturbance, soil compaction, and damage to vegetative cover from vehicular travel or equipment operation during inclement weather or unsuitable soil conditions. The contractor shall stabilize all construction disturbed soil areas at no additional cost to the Department.

No grout, concrete or wash water shall be disposed within the project limits or its vicinity. The contractor shall install concrete washout BMP as needed and under the direction of the Engineer at no additional cost to the Department. This BMP shall include proper disposal of all excess grout, concrete, and wash water.

All Rock Mulch and Rock Riprap used for erosion/sediment control shall be placed and shaped as shown on the BMPs' plans/details. Rock Mulch/Riprap materials shall be fractured/crushed rocks in angular shape and as defined in the Section 810 of the Standard Specifications and these special provisions. Natural river-run materials, especially the rounded natural river rocks/cobblestones are not acceptable.

The contractor shall not use unpaved areas within the project limits for staging or stockpiling without first installing erosion control and sediment prevention BMPs and as directed and approved by the Engineer.

EROSION/SEDIMENT CONTROL BEYOND THE PROJECT LIMITS:

The contractor shall apply erosion/sediment and water quality protection BMPs as required by the commercial material source owner and environmental permit standard at no additional cost to the Department.

The contractor shall apply erosion/sediment and water quality protection BMPs for offproject-site staging, material storage, maintenance yard, disposal spots, and stockpiling areas as required by the facility owner and environmental permit standard at no additional cost to the Department.

The contractor shall only use off-project-site staging, material storage, maintenance yard, disposal spots, and stockpiling areas covered with existing environmental permit for operation.

ENVIRONMENTAL MITIGATION MEASURES:

The following project-specific mitigation measures are required to address key environmental issues and other concerns that were identified as part of the plan development process. The project mitigation measures are not subject to change without written approval from the ADOT Environmental Planning Group.

- To prevent the introduction of invasive species seeds, the contractor shall inspect all earthmoving and hauling equipment at the equipment storage facility. The equipment shall be washed and free of all attached plant/vegetation and soil/mud debris prior to entering the construction site.
- To prevent invasive species seeds from leaving the site, the contractor shall inspect all construction equipment and remove all attached plant/vegetation and soil/mud debris prior to leaving the construction site.
- If suspected hazardous materials are encountered during construction, work shall cease at that location and the Engineer will be notified. The Engineer will contact the Arizona Department of Transportation Environmental Planning Hazardous Materials Coordinator (602.920.3882 or 602.712.7767) immediately, and make arrangements for assessment, treatment and disposal of those materials.
- During saw-cutting, the asphalt pavement containing striping shall be kept sufficiently wet so as to prevent the generation of any visible fugitive dust particles, but not so wet as to cause excess runoff from the roadway surface onto the roadway shoulder.

- Based on the lane striping being present; the contractor shall notify their employees prior to any disturbance where lead is present in the paint below the 0.5 percent US Department of Housing and Urban Development/US Environmental Protection Agency action levels, but above the US Department of Labor Occupational Safety and Health Administration detection level. As part of the notification, the contractor shall make the US Department of Labor Occupational Safety and Health Administration publication_number_3142-12R_2004_Lead_in_Construction
 - (http://www.osha.gov/Publications/osha3142.pdf) available to workers.
- No work shall occur within jurisdictional Waters of the United States until the appropriate Clean Water Act Section 401 and 404 permits are obtained. The permits are to be issued by October, 2016.
- The contractor shall comply with all terms and conditions of the attached Section 404 Nationwide Permit 14 and associated verification letter and impact sheet as established by the US Army Corps of Engineers.
- The contractor shall comply with all terms and conditions of the Conditional Section 401 Water Quality Certification certified by the Arizona Department of Environmental Quality.
- If previously unidentified cultural resources are encountered during activity related to the construction of the project, the contractor shall stop work immediately at that location notify the Engineer and shall take all reasonable steps to secure the preservation of those resources. The Engineer will contact the Arizona Department of Transportation Environmental Planning, Historic Preservation Team, (602.712.8636 or 602.712.7767) immediately, and make arrangements for proper treatment of those resources.
- The contractor shall comply with all local air quality and dust control rules, regulations and ordinances which apply to any work performed pursuant to the contract.
- If construction is to occur within Southwestern willow flycatcher migrating season (mid-April through late June) and breeding season (late-July through September), species-specific surveys will be conducted by a qualified biologist prior to construction. In the event that an active flycatcher nest or nests are located prior to vegetation removal, construction will cease until all nesting attempts fail or until fledglings would no longer be present on site (fledglings may be present through September).
- If construction is to occur within yellow-billed cuckoo migrating season (mid-May through early July, spring transients may be recorded as late as mid-July) and breeding season (August through October), species-specific surveys will be conducted by a qualified biologist prior to construction. In the event that an active

cuckoo nest or nests are located prior to vegetation removal, construction will cease until all nesting attempts fail or until fledglings would no longer be present on site (fledglings may be present through October).

• The contractor shall not conduct any clearing, grubbing, or tree/limb removal from March 1 to August 31 unless a qualified biologist approved by the Arizona Department of Transportation Environmental Planning has conducted a bird nest search of the affected vegetation and has determined that no active bird nests are present. Vegetation removal may occur if the area has been surveyed within 48 hours prior to removal as long as only inactive bird nests, if any, are present. During the non-breeding season (September 1 – February 28), vegetation removal is not subject to this restriction.

(101ABRV, 02/04/16)

SECTION 101 DEFINITIONS AND TERMS:

101.01 Abbreviations: of the Standard Specifications is modified to add:

ARPA Arizona Rock Products Association

IFI International Fasteners Institute

ISO International Organization for Standardization

ISSA International Slurry Surfacing Association

NICET National Institute for Certification in Engineering Technologies

NEC National Electrical Code

NRMCA National Ready Mixed Concrete Association

NSPS National Society of Professional Surveyors

PPI Plastic Pipe Institute

SSPC Society for Protective Coatings

(101DEFN, 02/22/16)

SECTION 101 DEFINITIONS AND TERMS:

101.02 Definitions:

Bidding Schedule: of the Standard Specifications is revised to read:

The prepared schedule containing the estimated quantities of the pay items for which unit bid prices are invited.

Working Day: of the Standard Specifications is revised to read:

A day, exclusive of Saturdays, Sundays and State-recognized holidays, beginning at midnight, extending for a twenty-four hour period, and ending at midnight. Any Saturday, Sunday, or State-recognized holiday on which the contractor has been approved to work will also be counted as a working day. Working days on which weather conditions do not permit work on the project to proceed, as determined by the Engineer, will not be charged.

(102PREQ, 02/22/16)

SECTION 102 BIDDING REQUIREMENTS AND CONDITIONS

102.02 Prequalification of Bidders: the title and text of the Standard

Specifications is revised to read:

102.02 Prerequisites for Bidding:

(A) General:

To submit a valid bid, the bidder must:

- (1) have prequalification from the Department as necessary for the project, in accordance with paragraph (B) of this Subsection, and
- (2) be included on the project Plansholder List as a Prime in accordance with paragraph (C) of this Subsection.

(B) Prequalification of Bidders:

Prior to submitting a bid, the bidder will (unless waived by the Department) be required to be prequalified with the Department to bid on the project. The submission of Prequalification information and determination of Prequalification shall be in accordance with the requirements of the Rules for Prequalification of Contractors as approved and adopted by the Department.

(C) Plansholder List:

There are two ways for a bidder to be included on the project Plansholder List as a Prime. It is the bidder's responsibility to ensure that it is on the Plansholder List as a Prime prior to submitting a bid.

If a bidder is issued a proposal pamphlet in paper format by the Department, the Department will place the bidder on the project Plansholder List as a Prime.

Firms can register electronically requesting placement on the project Plansholder List as either a Prime or Subcontractor/Vendor as follows:

- (a) Go to the C&S Website.
- (b) Select "Current Advertisements".
- (c) Identify the project of interest.
- (d) Click on the "Register" icon.
- (e) Select the "Bidder" or "Subcontractor/Vendor" radio button.
- (f) Complete all required fields.
- (g) Click "Save". This submits the request to the Department.
- (h) If all required information is provided, the "ADOT C&S Advertisement Registration Confirmation Screen" will appear. An email will also be sent to the email address provided acknowledging the request.

Requests to be included on the Plansholder List as a Prime will be evaluated by the Department to determine whether the bidder is prequalified for the project. The Department cannot guarantee that requests to be on the Plansholder List will be considered if the request is submitted less than five working days prior to the bid opening. The Department will send an email to the email address provided notifying the contractor of the results of their request.

The Department's email will state whether the request was approved or denied. More information regarding the Department's decision may be obtained by contacting the Contracts and Specifications Section.

If an individual from a firm submits a duplicate request to be placed on the Plansholder List, the request will be denied. The Department will register the contact person listed on the duplicate request to receive email notices of updates to the project. The

Department will send an email to the email address provided notifying the contractor of the results of their request.

(D) Registration for Notifications:

Firms on the Plansholder List as a Prime or a Subcontractor/Vendor will receive notification of any changes to the project. Other interested parties can register electronically to receive email notification of any changes to the project as follows:

- (a) Go to the C&S Website.
- (b) Select "Current Advertisements".
- (c) Identify the project of interest.
- (d) Click on the "Register" icon.
- (e) Select the "Other" radio button.
- (f) Select the "Yes" radio button in response to "Are you interested in registering to be notified about any changes made to this advertisement?"
- (g) Complete all required fields.
- (h) Click "Save". This submits the request to the Department.
- (i) If all required information is provided, the "ADOT C&S Advertisement Registration Confirmation Screen" will appear. An email will also be sent to the email address provided acknowledging the request.

All parties registering to receive notifications will be sent an email when changes are made to the project.

(102NOBID, 09/19/12)

SECTION 102 - BIDDING REQUIREMENTS AND CONDITIONS:

Suspension from Bidding: of the Standard Specifications is revised to read:

The Department may suspend any person and any subsidiary or affiliate of any person from further bidding to the Department and from being a subcontractor or a supplier or otherwise participating in the work:

- (A) If that person or any officer, director, employee or agent of that person is convicted, in this State, or any other jurisdiction, of a crime involving any of the following elements or actions:
 - (1) Entering into any contract, combination, conspiracy or other unlawful act in restraint of trade or commerce:
 - (2) Knowingly and willfully falsifying, concealing, or covering up a material fact by trick, scheme, or device;
 - (3) Making false, fictitious, or fraudulent statements or representations;
 - (4) Making or using a false writing or document knowing it to contain a false, fictitious, or fraudulent statement or entry;
 - (5) Misrepresentation or false statement on any application for bonding;
 - (6) Misrepresentation or false statement on any application for prequalification; or
- (B) If the Department makes a finding of any of the above or finds that the contractor is not a Responsible Bidder or a Responsible Contractor.
- (C) If the Department determines that a contractor, subcontractor, or supplier has repeatedly or willfully failed to comply with federal or state immigration laws.

Under this subsection, a person means any individual, partnership, joint venture, corporation, association or other entity formed for the purpose of doing business as a contractor, subcontractor or supplier.

The signature of the bid proposal by a bidder constitutes the bidder's certification, under penalty of perjury under the laws of the United States, that the bidder, or any person associated therewith in the capacity of owner, partner, director, officer, principal investor, project director, manager, auditor, or any position involving the administration of federal funds, has not been, or is not currently, under suspension, debarment, voluntary exclusion or been determined ineligible by any federal agency within the past three years. Signature of the bid proposal also certifies, under penalty of perjury under the laws of the United States, that the bidder does not have a proposed debarment pending. In addition, signature of the bid proposal certifies that the bidder has not been indicted, convicted, or had a civil judgment rendered against (it) by a court of competent jurisdiction in any matter involving fraud or official misconduct within the past three years.

Any exceptions to the above paragraph shall be noted and fully described on a separate sheet and attached to the bid proposal.

(102PRPMT, 02/22/16)

SECTION 102 BIDDING REQUIREMENTS AND CONDITIONS:

102.04 Contents of Proposal Pamphlet: the first paragraph of the Standard Specifications is revised to read:

The proposal pamphlet will state the location and description of the contemplated construction and will show the approximate estimate of the various quantities and kinds of work to be performed or materials to be furnished and will have a schedule of items for which unit bid prices are invited. The proposal pamphlet will state the time in which the work must be completed, the type and amount of the proposal guaranty and the date, time and place of the opening of proposals. The pamphlet will also include any Special Provisions or requirements which vary from or are not included in the Standard Specifications. Additional contract documents applicable to the specific project are listed in the Special Provisions.

(102ISSPSL, 02/22/16)

SECTION 102 BIDDING REQUIREMENTS AND CONDITIONS:

102.05 Issuance of Proposals: of the Standard Specifications is revised to read:

The Department reserves the right to refuse to issue proposal documents or to accept bids for any of the following reasons:

- (A) Lack of competency or adequate machinery, plant and other equipment, as revealed by the financial statement and experience questionnaires required under Subsection 102.02.
- (B) Incomplete work which, in the judgment of the Department, might hinder or prevent the prompt completion of additional work if awarded.
- (C) Failure to pay or settle satisfactorily all bills due for work on other contracts.
- (D) Failure to comply with any qualification regulations of the Department.
- (E) Default under previous contracts.
- (F) Unsatisfactory performance on previous work.
- (G) Entering into any contract, combination, conspiracy, or other unlawful act in restraint of trade or commerce.

- (H) Knowingly and willfully falsifying, concealing, or covering up a material fact by trick, scheme, or device.
- (I) Making false, fictitious, or fraudulent statements or representations.
- (J) Making or using a false writing or document knowing it to contain a false, fictitious, or fraudulent statement or entry.
- (K) Misrepresentation or false statement on any application for bonding.
- (L) Misrepresentation or false statement on any application for pregualification.
- (M) Lack of sufficient ability or integrity to complete the contract.

(102EXAM, 02/22/16)

SECTION 102 BIDDING REQUIREMENTS AND CONDITIONS

102.07 Examination of Plans, Specifications and Site of Work: the second paragraph of the Standard Specifications is revised to read:

A set of plans, special provisions, and the proposal pamphlet will be on file at Contracts and Specifications, 1651 W. Jackson, Room 121F, Phoenix.

Project plans, special provisions, proposal pamphlets, and other project documents, if available, will be provided in electronic format, at no charge, on the Contracts and Specifications website. Any interested party can access the advertised project documents.

(102LOBY, 10/01/90)

SECTION 102 - BIDDING REQUIREMENTS AND CONDITIONS:

Non-Collusion Certification: of the Standard Specifications is modified to add:

(A) Lobbying:

The bidder certifies, by signing and submitting this bid or proposal, to the best of his or her knowledge and belief, that:

(1) No Federally appropriated funds have been paid or will be paid, by or on behalf of the undersigned, to any person for influencing or attempting to influence an officer or employee of any Federal agency,

- a Member of Congress, an officer or employee of Congress, or an employee of a Member of Congress in connection with the awarding of any Federal contract, the making of any Federal grant, the making of any Federal loan, the entering into any cooperative agreement, and the extension, continuation, renewal, amendment, or modification of any Federal contract grant, loan, or cooperative agreement.
- (2) If any funds other than Federally appropriated funds have been paid or will be paid to any person for influencing or attempting to influence an officer or employee of any Federal agency, a Member of Congress, an officer or employee of Congress, or an employee of a Member of Congress in connection with this Federal contract, grant, loan, or cooperative agreement, the undersigned shall complete and submit Standard Form-LLL, "Disclosure Form to Report Lobbying," in accordance with its instructions. Copies of Form-LLL, "Disclosure Form to Report Lobbying", are available at ADOT Contracts and Specifications Services, 1651 W. Jackson, Room 121F, Phoenix, AZ 85007.

This certification is a material representation of fact upon which reliance was placed when this transaction was made or entered into. Submission of this certification is a prerequisite for making or entering into this transaction imposed by Section 1352, Title 31, U.S. Code. Any person who fails to file the required certification shall be subject to a civil penalty of not less than \$10,000 and not more than \$100,000 for each such failure.

The bidder also agrees, by submitting his or her bid or proposal, that he or she shall require that the language of this certification be included in all subcontracts and lower tier subcontracts which exceed \$100,000 and that all such subcontractors and lower tier subcontractors shall certify and disclose accordingly.

The Department will keep the prime contractors' certifications on file as part of their original bid proposals. Each prime contractor shall keep individual certifications from all subcontractors and lower tier subcontractors on file. Certifications shall be retained for three years following completion and acceptance of any given project.

Disclosure forms for the prime contractor shall be submitted to the Engineer at the pre-construction conference. Disclosure forms for subcontractors and lower tier subcontractors shall be submitted to the Engineer by the prime contractor along with the submittal of each subcontract or lower tier subcontract, as required under Subsection 108.01, when said subcontracts exceed \$100,000.00. During the performance of the contract the prime contractor and any affected subcontractors shall file revised disclosure forms at the end of each

calendar year quarter in which events occur that materially affect the accuracy of any previously filed disclosure form. Disclosure forms will be submitted by the Engineer to the Federal Highway Administration for further processing.

(102IRPSL, 02/22/16)

SECTION 102 BIDDING REQUIREMENTS AND CONDITIONS:

- **102.10 Irregular Proposals:** Item (B) of the Standard Specifications is revised to read:
 - (B) Proposals will be considered irregular and will be rejected for any of the following reasons:
 - (1) If the bidder is not on the project Plansholder List as a Prime.
 - (2) If the proposal, bid bond or bidding schedule is on a form other than that furnished by the Department.
 - (3) If the bidder or surety fails to provide a proposal guaranty as specified in Subsection 102.12.
 - (4) If the bidder fails to sign the proposal when submitting a bid in the paper format.
 - (5) If the bidding schedule does not contain a unit price for each pay item listed except in the case of authorized alternate pay items.
 - (6) If the bidder fails to meet the required goal for Disadvantaged Business Enterprises (DBE) established in the Special Provisions or show good faith effort as determined by the Department.
 - (7) If the bidder submits a proposal in both the electronic format and in the paper format.

(103RSBTY, 02/22/16)

SECTION 103 AWARD AND EXECUTION OF CONTRACT:

103.03 Responsibility: the third paragraph of the Standard Specifications is revised to read:

Non-responsibility may also be found for any of the following reasons:

- (A) Anti-competitive acts;
- (B) Lack of competency and adequate machinery, plant and other equipment, as revealed by the financial statement and experience questionnaires required under Subsection 102.02;
- (C) Incomplete work which, in the judgment of the Department, might hinder or prevent the prompt completion of additional work if awarded;
- (D) Failure to pay or settle satisfactorily all bills due for work on other contracts;
- (E) Failure to comply with any qualification regulations of the Department;
- (F) Default under previous contracts;
- (G) Unsatisfactory performance on previous work;
- (H) Knowingly and willfully falsifying, concealing, or covering up a material fact by trick, scheme, or device;
- (I) Making false, fictitious, or fraudulent statements or representations;
- (J) Making or using a false writing or document knowing it to contain a false, fictitious, or fraudulent statement or entry;
- (K) Lack of a proper contractor's license; or
- (L) Lack of sufficient ability or integrity to complete the contract.

(103AWARD, 12/14/09)

SECTION 103 - AWARD AND EXECUTION OF CONTRACT:

103.04 Award of Contract: the first paragraph of the Standard Specifications is modified to add:

When a contract is funded, either wholly or in part, by federal funds, an award of contract may be made contingent upon the successful bidder obtaining an appropriate license from the State Registrar of Contractors, in accordance with Arizona Revised Statutes 32-1101 through 32-1170.03. The license must be obtained within 60 calendar days following opening of bid proposals. No adjustment in proposed bid prices or damages for delay will be allowed as a result of any delay caused by the lack of an appropriate license.

Failure to acquire the necessary licensing within the specified period of time shall result in either award to the next lowest responsible bidder, or re-advertisement of the contract, as may be in the best interests of the Department.

Licensing information is available from:

Registrar of Contractors 3838 N. Central Suite 400 Phoenix, AZ 85012 Phone: (602) 542-1525

SECTION 104 - SCOPE OF WORK:

104.04 Maintenance of Traffic: of the Standard Specifications is modified to add:

During the 96-hour period when the Oatman Highway is fully closed, the contractor shall maintain detour signing for motorists in both directions to and from I-40 including weekends and holidays as directed by the Engineer.

A full road closure will not be allowed outside of the 96-hour full closure period of the project. A disincentive shall be accessed if a full closure occurs outside the 96-hour period (see INCENTIVES/DISINCENTIVE PAYMENTS under GENERAL REQUIREMENTS).

Part of the anticipated detour route will include roadways within the State of California and the City of Needles, California. For Encroachment Permits contact Tan Nguyen, CalTrans District 8, San Bernadino County at (909) 383-7544 or permits can be obtained on line at http://www.dot.ca.gov/trafficops/ep/docs/Std. E.P. Application (TR-0100).pdf and for the Street Department, City of Needles, (928) 768-4515 or online at http://www.cityofneedles.com/forms/Street Closure Application.pdf.

The contractor shall provide a Critical Path Method schedule, and a minimum of 72 hours advance notice should access restrictions occur, to the Mohave County Sheriff's Department, Arizona Department of Public Safety – Highway Patrol Division, local hospitals, and local School District.

The contractor shall provide trailer mounted traffic control signals or 24 hour flagging at either end of the lane closure for the duration of any full lane closures. The traffic signals shall be capable of communicating with each other. The contractor shall prepare and submit a Traffic Control Plan to the Engineer, Mohave County Public Works Department and Caltrans, District 8 (if applicable) for review and approval at the Preconstruction Conference. The traffic control plan shall be in accordance with Part VI of the 2009 Edition Manual on Uniform Traffic Control Devices (MUTCD), and ADOT Traffic Control Design Guidelines, 2011, the Typical Application Figures contained therein and the Special Provisions and contract documents. The Typical Application Figures are intended to be used by the contractor as an aid in developing specific plans for each work activity.

The traffic control plan shall be prepared in accordance with the Standard Specifications and the requirements contained herein. The contractor shall develop and submit for the Engineer's review and approval, a final traffic control plan for each work activity on this project. Activities that impact traffic shall not begin until the traffic plan has been approved by the Engineer.

The Traffic Control Plans shall include the following requirements:

Advance Construction Zone Signing:

The contractor shall install "Advance Construction Zone" signing on embedded posts on all approaches as follows:

"Road Work Ahead" (W20-1aAZ), Minimum 1 mile in advance of the project limits, on all approaches.

"End Road Work Thank You" (G20-2AZ), Approximately 500 feet beyond the project limits, on all roadways.

Sign spacing shall be adjusted to account for field conditions such as restricted sight distance, driveways and intersections. Each advanced construction zone sign, except the G20-2AZ, shall have two flags and a Type A flashing warning light.

The advance signing shall be placed so as not to interfere with work zone signing.

Road Closed Construction Zone Signing:

The contractor shall install "Road Closed" signing on spring stands on both northbound and southbound ends of the Oatman Highway. Barricades closing the roadway to through traffic shall be placed beyond the Road Closed signing at each end as close to practicable to the last turn off for vehicles.

Sign spacing shall be adjusted to account for field conditions such as restricted sight distance, driveways and intersections. Each advanced construction zone sign, except the G20-2AZ, shall have two flags and a Type A flashing warning light.

Detour Trailblazing Signing:

Per the TC 1 and TC 2 plans Dynamic Message Signs and Trail Blazing signs shall be in place for the duration of the road closure activities. Each trailblazing sign, shall have two flags and a Type A flashing warning light.

Work Hour Limitations:

The contractor shall provide all safety equipment, barricades, proper lighting and all other items to perform nighttime work when deemed necessary by the Engineer, in a prudent and safe manner.

Night work shall require that the contractor give the Northwest District Office, ADOT and Mohave County 48 hours advance notice, and prior public notification made in the local print and radio media.

Access Requirements for Emergency Services:

Channelizing devices for all daytime traffic control shall be traffic control cones, Type II barricades, or vertical panels, as approved by the Engineer.

All signs shall be equipped with two orange construction flags unless noted otherwise.

The retroreflective sheeting on all traffic control signs shall meet the minimum criteria established in accordance with Section 608, Sign Panels, and Section 1007, Reflective Sheeting, of these Special Provisions.

The minimum sign mounting height measured from the bottom of each sign to the near edge of the pavement or curb shall be 7 feet for signs in areas accessible to pedestrians. Except as otherwise permitted by the Engineer, all warning signs used for this project shall be 36 inches by 36 inches. Each sign shall have two warning and shall have an affixed Type A flashing warning light.

The nearest edge or corner of a sign shall be a minimum of 12 feet from the edge of pavement for all signs mounted on embedded posts.

(104SWDSP, 3/11/13)

SECTION 104 - SCOPE OF WORK:

104.09 Prevention of Landscape Defacement; Protection of Streams, Lakes and Reservoirs: of the Standard Specifications is revised to read:

(A) General:

The contractor shall give attention to the effect of the contractor's operations upon the landscape, and shall take care to maintain natural surroundings undamaged.

The contractor shall be responsible to implement the requirements of the Arizona Pollutant Discharge Elimination System (AZPDES) for erosion and sediment control as specified in the "General Permit For Discharge From Construction Activities To the Waters Of The United States," issued by the Arizona Department of Environmental Quality (ADEQ). That document is hereinafter referred to as the AZPDES general permit.

This project may discharge runoff into watercourses designated by ADEQ as "Impaired", "Unique", or "Not-Attaining." As a consequence, the contractor's finalized Storm Water Pollution Prevention Plan (SWPPP) shall include sufficient erosion and sediment control Best Management Practices (BMPs) to assure that discharges will not cause or contribute to non-attainment of Surface Water Quality Standards. In addition, a monitoring plan, as specified in Subsection 104.09(B)(2), shall be provided.

Useful information related to stormwater controls and erosion and sediment control measures is presented in the "Fact Sheet For The Issuance Of An AZPDES Construction General Permit," available from ADEQ, and ADOT's "Erosion and Pollution Control Manual," available on the Department's website at http://www.azdot.gov/inside adot/OES/

Water_Quality/Stormwater/Erosion_Pollution_Control_Manual.asp. Except as otherwise specified herein, the contractor's monitoring plan shall comply with ADOT's "Storm Water Monitoring Guidance Manual for Construction Activities," dated August 23, 2006, available from Engineering Records. That document is hereinafter referred to as the Monitoring Guidance Manual.

The work shall include providing, installing, maintaining, removing and disposing of erosion and sediment control measures such as gravel filter berms, dikes, catch basin inlet protection, end-of-pipe filtering devices, silt fences, dams, sediment basins, earth berms, netting, geotextile fabrics, slope drains, seeding, stream stabilization, and other erosion control devices or methods. Erosion control, as hereinafter referenced, shall be deemed to include control of erosion and the mitigation of any resulting sediment. Erosion control measures may be temporary or permanent. Erosion control measures may be temporary or permanent. Erosion control measures may be temporary or permanent. The contractor shall also be responsible for the preparation and processing of all documents required in the AZPDES general permit.

The plans will include preliminary erosion control measures and additional information to be included in the project's Storm Water Pollution Prevention Plan (SWPPP), as specified in Subsection 104.09(B). The contractor, with input from the Engineer, shall finalize the SWPPP. After approval by the Engineer, the contractor shall submit the SWPPP to ADEQ for review and approval, implement the monitoring plan, file a Notice of Intent (NOI), implement the SWPPP and monitoring plan, and file a Notice of Termination (NOT), all as described herein.

Except for the NOI, all signatures required of the contractor by the AZPDES general permit, including those required for the NOT, SWPPP, and inspection reports, shall be

provided by a duly authorized representative of the contractor, as defined in Part VIII.J.2 of said permit. Signature of the NOI shall be by a responsible corporate officer, as defined in Part VIII.J.1 of the AZPDES general permit.

No clearing, grubbing, earthwork, or other work elements affected by the erosion control requirements in the SWPPP, shall be started until the SWPPP has been reviewed and approved by ADEQ, the NOI completed and filed in accordance with Subsection 104.09(C), and the SWPPP implemented.

Submission of the contractor's NOI shall certify that the contractor and its subcontractors have read and will comply with all provisions of the AZPDES general permit.

(B) Stormwater Pollution Prevention Plan (SWPPP):

(1) General:

The plans will include descriptions of temporary and permanent erosion control measures; a project description; percent impervious area, including paved areas, rooftops, and other similar surfaces, for both pre-construction and post-construction conditions; inspection schedule; and site-specific diagrams indicating proposed locations where erosion and sediment control devices or pollution control measures may be required during successive construction stages. The plans may also include an initial schedule detailing the proposed sequence of construction and related erosion control measures.

The contractor shall review the preliminary information, including the erosion control features and phasing, evaluate all SWPPP requirements for adequacy in addressing pollution prevention during construction, and prepare a draft SWPPP, including monitoring plan, for review by the Engineer.

The contractor shall designate an erosion control coordinator, in accordance with Subsection 104.09(D), to be responsible for finalization and implementation of the SWPPP, as well as all other applicable requirements of the AZPDES general permit. The contractor's erosion control coordinator shall be approved as specified in Subsection 104.09(D) before the draft SWPPP can be finalized and submitted to the Engineer. After approval, the contractor shall designate the erosion control coordinator as an authorized representative of the contractor in accordance with Part VIII.J.2 of the AZPDES General Permit.

The draft SWPPP shall include all information required in the AZPDES general permit, including a site map; identification of receiving waters and wetlands impacted by the project; a list of potential pollutant sources; inspection schedule; any onsite or off-site material storage sites; additional or modified stormwater, erosion, and sediment controls; procedures for maintaining temporary and permanent erosion control measures; a list of the contractor's pollution prevention practices; and other permit requirements stipulated in the AZPDES program as well as other applicable state or

local programs. The contractor shall coordinate with the Engineer on all such additional information.

The draft SWPPP shall also identify any potential for discharge into a municipal separate storm sewer system (MS4), including the name of the owner/operator of the system.

Unless otherwise approved by the Engineer, the contractor shall not expose a surface area of greater than 750,000 square feet to erosion through clearing and grubbing, or excavation and filling operations within the project limits until temporary or permanent erosion control devices for that portion of the project have been installed and accepted by the Engineer.

The contractor shall indicate each 750,000 square-foot sub-area in the draft SWPPP, along with proposed erosion control measures for each sub-area. The draft SWPPP shall also include the sequence of construction for each sub-area, and installation of the required temporary or permanent erosion control measures.

The contractor shall give installation of permanent erosion control measures priority over reliance on temporary measures. Permanent erosion control measures and drainage structures shall be installed as soon as possible in the construction sequencing of the project, preferably concurrent with construction of the related subarea or drainage device. However, except as specified in Part IV, Section B.2 of the AZPDES general permit and approved by the Engineer, erosion control measures shall be installed no later than 14 calendar days after construction activity has temporarily or permanently ceased for the affected sub-area. For areas within 50 feet of an impaired or unique water, as shown on the plans, erosion control measures shall be installed within seven calendar days after construction activity has temporarily or permanently ceased.

Temporary or permanent sedimentation basins may be required for reducing or eliminating sediment from stormwater runoff. When required, such basins shall be completed before any clearing and grubbing of the site is initiated. The contractor shall evaluate the need and attainability of installing sediment basins as described in the AZPDES permit and, if approved by the Engineer, include the basins into the SWPPP as appropriate. When sedimentation basins are determined to be necessary and feasible, such work will be paid in accordance with Subsection 109.04(D). The plans may also include sediment basins as part of the preliminary information. No additional payment will be made for such basins, the cost being considered as included in contract items.

The draft SWPPP shall also identify and address erosion control at on-site fueling operations, waste piles, material storage sites, and off-site dedicated asphalt and concrete plants, contractor-use areas, storage areas, and support activity locations which are used solely for the project and are covered by the AZPDES general permit. The draft SWPPP shall also accommodate all requirements for the contractor's pollution prevention practices specified in Subsection 104.09(E). In addition, the SWPPP shall

specifically identify the erosion control measures proposed by the contractor during any vegetation removal and salvaging phases of the project (such as during timber harvesting or native plant salvaging).

The draft SWPPP shall specify the mechanism whereby revisions may be proposed by the contractor or the Engineer throughout the project and incorporated into the plan, including review and approval procedure. Revisions may also include changes to the monitoring plan, such as number or location of samples, or required testing. The Engineer and contractor shall jointly approve and sign each revision to the SWPPP before implementation. Any subsequent submittals required by the contractor to revise or update the SWPPP will require at least 48 hours for review.

Contractors and subcontractors responsible for implementing all or portions of the SWPPP shall be listed in the draft SWPPP, along with the measures for which they are responsible.

The contractor shall maintain all related erosion control elements in proper working order throughout the project. Work under this section also includes inspections, record-keeping, and implementation of pollution prevention practices as described in Subsection 104.09(E).

The approved SWPPP shall be updated whenever a change in design, construction method, operation, maintenance procedure, or other activity may cause a significant effect on the discharge of pollutants to surface waters, or when a change is proposed to the personnel responsible for implementing any portion of the SWPPP. The SWPPP shall also be amended if inspections indicate that the SWPPP is ineffective in eliminating or significantly reducing pollutants in the discharges from the construction site. All necessary modifications to the SWPPP shall be made within seven calendar days following the inspection that revealed the deficiency.

A copy of the approved SWPPP shall be kept at the site from the time construction begins until the date of final stabilization.

ADEQ may notify the contractor at any time that the SWPPP does not comply with the permit requirements. The notification will identify the provisions of the permit that are not being met and parts of the SWPPP that require modification. Within 15 business days of receipt of the notification from ADEQ the contractor shall make the required changes to the SWPPP and submit a written certification to ADEQ that the requested changes have been made.

The contractor's erosion control coordinator shall maintain the SWPPP along with completed inspection forms and other AZPDES records in a three-ring binder. The erosion control coordinator shall maintain a current copy of the SWPPP, including all associated records and forms, at the job site from the time construction begins until completion of the project. The SWPPP shall be available for inspection by ADEQ, FHWA, USFS, and other entities identified in the AZPDES general permit, and for use

by the Engineer. The erosion control coordinator shall provide copies of any or all of such documents to the Engineer upon request. When requested, such copies shall be provided within three working days of the request.

The SWPPP (including inspection forms) and all data used to complete the NOI and NOT shall be provided to the Department at the completion of the project. The contractor shall retain its own records for a period of at least three years from the filing of the contractor's NOT.

No condition of the AZPDES general permit or the SWPPP shall release the contractor from any responsibilities or requirements under other environmental statutes or regulations.

(2) Monitoring Plan:

The contractor shall prepare a construction monitoring plan to monitor discharges into the affected receiving water.

The monitoring plan shall comply with the Monitoring Guidance Manual, and shall include a description of the pollutant of concern, the activities or materials that may generate the pollutant, the location of such activities or materials, and methods to ensure that transport of the pollutant to the waterway is minimized as much as possible. The monitoring plan shall specify the location of monitoring points, as well as the methods, equipment, and reporting processes necessary to accurately measure water quality.

Except as specified herein, the contractor's monitoring plan and related work activities shall comply with all applicable elements of the Monitoring Guidance Manual, including sample locations, monitoring schedule, documentation, and reporting requirements. ADEQ may specify revisions to the monitoring plan during the review process. The contractor shall make such required revisions before beginning any work involved in the SWPPP.

The minimum number and type of monitoring points will be as specified herein. The contractor shall determine the appropriate locations based on the Monitoring Guidance Manual.

The contractor shall perform analytical monitoring for the parameters of dissolved copper and total lead levels in accordance with these special provisions.

Sampling and any onsite testing called for in the Monitoring Guidance Manual shall be performed by the erosion control coordinator, or other qualified personnel as approved by the Engineer.

Monitoring techniques for all locations shall include visual monitoring, photo documentation, and analytical monitoring, including turbidity. When included in the special provisions, specific impairment monitoring and subsequent laboratory testing will also be required. A monitoring report shall be completed after each inspection and shall be included in the SWPPP. The monitoring plan shall include a process to evaluate of the effectiveness of the erosion control measures at controlling runoff. The contractor shall use the form provided in the Monitoring Guidance Manual.

Should laboratory testing of water be required, the contractor shall select an appropriate laboratory that is licensed, accredited, and certified by the Arizona Department of Health Services. The contractor shall provide such information to the Engineer for approval at least 15 working days before submittal of any samples for analysis.

The contractor's erosion control coordinator shall be responsible for the preparation, accuracy, and completeness of all reports and readings required by the monitoring plan, and shall coordinate all submittals required in the Monitoring Guidance Manual, including the monthly discharge monitoring report, with the Engineer and ADEQ.

The monitoring plan shall be initiated concurrently with the start of ground disturbing activity or when any water, including storm water, is discharged from the site, whichever occurs first, and shall continue throughout the contract period.

(3) Preliminary Submittal:

The contractor shall submit two copies of the draft SWPPP, including all information specified herein, to the Engineer at the preconstruction conference if possible, but not later than 14 calendar days from the Department's approval of the contractor's Erosion Control Coordinator.

The Engineer will provide the contractor with the following forms at the preconstruction conference:

- Maintenance, inspection, and site-monitoring report forms;
- Other record keeping forms and procedures, as needed; and
- Notice of Intent (NOI) and Notice of Termination (NOT) forms.

Notice of Intent and Notice of Termination blank forms are also available on the internet at http://azdeq.gov/function/forms/appswater.html#cgp.

Within 10 calendar days from the SWPPP submittal, the Engineer and contractor will jointly review the contractor's draft SWPPP, and include any additional revisions directed by the Engineer. The finalized SWPPP shall meet the terms and conditions of the AZDPES general permit, and be compatible with construction sequencing and maintenance of traffic plans.

When agreement has been reached, the Engineer and contractor's authorized representative will sign the finalized SWPPP. The contractor shall file a Notice of Intent (NOI). The contractor shall also submit the finalized SWPPP to ADEQ for review and approval as specified in Subsection 104.09(C).

After the review and approval process specified in Subsection 104.09(C), the contractor shall implement the requirements of the SWPPP. No clearing, grubbing, earthwork, or other work elements affected by the erosion control requirements in the SWPPP, shall be started until the SWPPP has been approved, the NOI completed and filed in accordance with Subsection 104.09(C), and the SWPPP implemented.

(C) Notice of Intent (NOI) and SWPPP Submittal:

After the project Storm Water Pollution Prevention Plan (SWPPP), including monitoring plan, has been approved by the Engineer, the contractor shall submit the SWPPP to ADEQ at the address shown below for review. The contractor shall also complete a Notice-of-Intent (NOI) form for the project and submit the form to ADEQ at the same time. The NOI includes a certification statement which must be signed and dated by a responsible corporate officer of the contractor, as defined in Part VIII.J.1 of the AZPDES General Permit, and include the name and title of that officer.

Arizona Department of Environmental Quality Surface Water Section/Permits Unit/Stormwater NOIs (5415A-1) 1110 W. Washington Street Phoenix, Arizona 85007 or fax to (602) 771-4528

Within 32 business days of receipt, ADEQ will notify the Engineer whether work may proceed under the AZPDES general permit, or whether the SWPPP needs revisions. A business day shall be defined as a day, exclusive of Saturdays, Sundays and State-recognized holidays, during which ADEQ is open for business. An Authorization Certificate will be issued by ADEQ if the NOI and SWPPP have been accepted. If notification is not received in this time-frame, the contractor shall contact ADEQ and verify that the NOI and SWPPP have been received and accepted prior to commencement of construction activities. The contractor shall provide a copy of the authorization certificate to the Engineer, and keep a copy with the NOI.

The NOI may also be submitted electronically, through ADEQ's Smart NOI website at http://az.gov/webapp/noi/main.do. Regardless of the method of submittal, the contractor shall provide a copy to the Engineer.

Should ADEQ determine that revisions are needed, the contractor's erosion control coordinator shall make the necessary changes and, after acceptance by the Engineer, re-submit the SWPPP to ADEQ for approval. Prior to approval, ADEQ may require that the SWPPP be modified to implement specific controls or design criteria, or may require changes to the monitoring plan. Additional erosion control measures or devices

required by ADEQ but not included in the bidding schedule will be paid in accordance with Subsection 109.04(D). When re-submittal is required, the contractor shall not be authorized to begin SWPPP implementation until final approval is received from ADEQ.

No extension of contract time and, except as required for the monitoring plan, as specified in Subsection 104.09(J), no compensation will be allowed for the 32 business-day review period required by ADEQ, the cost being considered as included in contract items. The contractor shall anticipate needing a minimum of seven weeks for the ADEQ review process, during which period no clearing, grubbing, earthwork, or other work elements affected by the erosion control requirements in the SWPPP can be started. If the ADEQ approval process requires more than seven weeks, the contractor may seek, and the Engineer may grant, a non-compensable extension of time for the approval of the SWPPP in accordance with the terms of Subsection 108.08. The time extension shall not exceed 45 calendar days.

At any time after authorization, ADEQ may determine that the contractor's stormwater discharges may cause or contribute to non-attainment of any applicable water quality standards. If ADEQ makes that determination, the contractor will be notified in writing. The contractor shall develop a supplemental erosion control action plan describing SWPPP modifications to address the identified water quality concerns. If the written notice from ADEQ requires a response, failure to respond in a timely manner constitutes a permit violation. All responses shall be in accordance with the AZPDES general permit.

If there is a potential to discharge into a municipal separate storm sewer system (MS4), a copy of the Authorization Certificate shall be submitted to the owner/operator of the system. Also, contractor's operating under an approved local sediment and erosion plan, grading plan, or stormwater management plan shall submit a copy of the Authorization Certificate to the local authority upon their request.

The contractor shall post its NOI and the information required in the AZPDES general permit on the construction-site bulletin board throughout the duration of the project. A copy of the AZPDES general permit shall also be kept at the construction site at all times.

(D) Contractor's Erosion and Pollution Control Coordinator:

(1) General Requirements:

The contractor shall designate a competent person as the contractor's erosion and pollution control coordinator (referred to elsewhere herein as erosion control coordinator) responsible for finalizing the draft SWPPP from the preliminary information included with the plans. The erosion control coordinator shall also be responsible for implementing, monitoring, and revising the approved SWPPP throughout the project, for making the required inspections, and for implementing any other permit requirements stipulated in the AZPDES general permit. The person shall be knowledgeable in the principles and practice of erosion and sediment controls, and possess the skills to

assess conditions at the site that could impact stormwater quality and the effectiveness of the contractor's erosion control measures used to control the quality of the stormwater discharges.

Stormwater runoff from construction activities may contaminate adjacent bodies of water, or otherwise exceed water quality standards, and result in possible major civil and/or criminal penalties. Therefore the Engineer will closely consider the qualifications of the contractor's erosion control coordinator. The contractor shall not assume that the person proposed as erosion control coordinator will be acceptable to the Department merely because the experience and education requirements listed herein have been met.

The contractor bears all risks and liabilities for the failure of its erosion control coordinator to properly implement the requirements of the AZPDES general permit.

The person shall be capable of identifying existing and predictable effects of the contractor's operations, and shall have complete authority to direct the contractor's personnel and equipment to implement the requirements described herein, including prompt placement of corrective measures to minimize or eliminate pollution and damage to downstream watercourses. The erosion control coordinator shall also be familiar with procedures and practices identified in the SWPPP, and shall ensure that emergency procedures are up to date and available at project sites.

The erosion control coordinator shall at all times be aware of the contractor's work activities, schedule, and effect of the work on the environment, and shall, at any time, be accessible to direct the contractor's personnel to replace or repair erosion control measures as necessary. Should the erosion control coordinator not be present at the project site on a full-time basis, the contractor shall establish procedures to ensure that its erosion control coordinator is promptly notified of any damage or displacement of the required erosion control measures, whether from construction, vandalism, or other causes. In addition, the contractor shall provide the Engineer with a phone number through which the erosion control coordinator can be contacted at any time, 24 hours a day, seven days a week, including holidays. The erosion control coordinator must be present at the jobsite within 24 hours of such call being placed.

The erosion control coordinator shall also be aware of and comply with all requirements of the AZPDES general permit to address discharges at the site associated with the contractor's activities other than construction, including contractor staging areas, and other potential pollutant and off-site material storage and borrow areas.

The contractor shall be responsible to provide appropriate training to the contractor's personnel, including employees of any subcontractors, to ensure that all personnel understand requirements of the AZPDES general permit and SWPPP that are applicable to their job functions.

Failure of the contractor to properly maintain the erosion control measures required in the approved SWPPP will be cause for the Engineer to reject the erosion control coordinator and issue a stop work order, as specified in Subsection 104.09(G).

(2) Certification Requirements:

The proposed erosion control coordinator shall have successfully completed the two-day (16 hour) "Erosion Control Coordinator" training class (hereinafter referred to as the training class) provided by the Associated General Contractors (Arizona Chapter), phone (602) 252-3926.

If a current training class certificate is more than three years old, the Erosion Control Coordinator will have until April 30, 2014 to successfully complete either a six-hour "Erosion Control Coordinator Refresher" class (hereinafter referred to as the refresher class), also provided by the Associated General Contractors (Arizona Chapter), or the two-day training class specified above.

In order to maintain the training class certification, the refresher class shall be required every three years thereafter, prior to the expiration date listed on the previous certificate. After April 30, 2014, should more than three years elapse from completion of either the training class or refresher class, the contractor's proposed erosion control coordinator shall be required to successfully complete the two-day training class in order to again be eligible for consideration.

In addition, the proposed erosion control coordinator shall have documented experience equal to a minimum of one year from either of the following two categories:

- (a) Experience in the development and implementation of Stormwater Pollution Prevention Plans (SWPPP's), as specified in the AZPDES general permit referenced herein, or the National Pollutant Discharge Elimination System (NPDES) for highway construction projects. The proposed erosion control coordinator's experience shall demonstrate fulltime responsibility for directly supervising construction personnel in the installation, monitoring, and maintenance of erosion control items.
- (b) Experience in re-vegetation or restoration of disturbed areas in environments similar to those on the project. Experience in temporary or permanent stabilization of disturbed areas will also be considered. The proposed erosion control coordinator's experience shall demonstrate full-time responsibility for directly supervising personnel in temporary or permanent re-vegetation or restoration of disturbed areas.

The contractor's documentation shall provide details indicating the types of relevant experience, and shall provide the number of months of each type of experience to be considered for approval.

The contractor's documentation shall also indicate that the proposed erosion control coordinator has completed the training class or refresher class. As specified above, the refresher class shall be required thereafter for each subsequent three-year period.

The erosion control coordinator shall also meet one of the following requirements:

- 1. Registration in the State of Arizona as a Landscape Architect, with a minimum of one year of experience in the fields of erosion control or sediment transport.
- Registration in the State of Arizona as a Professional Engineer with a minimum of one year of experience in the fields of erosion control or sediment transport.
- 3. Certification by EnviroCert International, Inc. as a Certified Professional in Erosion and Sediment Control.

To be considered for approval, the contractor's documentation shall include a copy of the proposed erosion control coordinator's certification or registration. Should the proposed ECC be a registered Landscape Architect or Professional Engineer in the State of Arizona, the contractor shall also provide documentation indicating the types of relevant experience, and the number of years of each type of experience to be considered for approval. Should the ECC be certified in accordance with item 3 above, the contractor shall provide a copy of the wallet card supplied by EnviroCert International.

(3) Acceptance:

The contractor shall submit documentation indicating the qualifications of the proposed erosion control coordinator to the Engineer for approval within seven calendar days of the notice of award of the contract. The Engineer will review the proposed candidate's information within seven calendar days. The contractor may begin development of the draft SWPPP from the preliminary information included with the plans prior to approval of the erosion control coordinator. However no clearing, grubbing, earthwork, or other work elements that, in the opinion of the Engineer, may be subject to the requirements of the AZPDES general permit shall be started until the erosion control coordinator has been approved, the SWPPP finalized and implemented, and the NOI completed and filed, all as specified herein.

(E) Pollution Prevention Practices and Requirements:

The SWPPP shall also specify the contractor's pollution prevention practices and requirements, including vehicle wash-down areas, onsite and off-site tracking control, protection of equipment storage and maintenance areas, methods to minimize generation of dust, and sweeping of highways and roadways related to hauling activities. The contractor shall show each planned location of service and refueling areas on the SWPPP's site map. Changes to the contractor's pollution prevention practices that are related to construction phasing shall also be shown on the SWPPP.

The contractor shall take aggressive actions, considering all conditions, to prevent pollution of streams, lakes, and reservoirs with fuels, oil, bitumens, calcium chloride, fresh Portland cement, fresh Portland cement concrete, raw sewage, muddy water, chemicals or other harmful materials. None of these materials shall be discharged into any channels leading to streams, lakes or reservoirs. The SWPPP shall include the implementation of spill prevention and material management controls and practices to prevent the release of pollutants into stormwater. The SWPPP shall also provide storage procedures for chemicals and construction materials; disposal procedures; cleanup procedures; the contractor's plans for handling such pollutants; and other pollution prevention measures as required.

Machinery service and refueling areas shall be located away from streambeds or washes, and in a manner which prevents discharges into steams or washes.

Waste materials from blasting, including explosives containers, shall be disposed of off-site in accordance with applicable federal regulations. Other waste materials, such as used cans, oils, machine and equipment parts, paint, hazardous materials, plastic and rubber parts, discarded metals, and building materials, shall be removed from the construction site and disposed of according to applicable state and federal regulations.

Where the contractor's working area encroaches on a running or intermittent stream, barriers shall be constructed and maintained between the working areas and the stream bed adequate to prevent the discharge of any contaminants. The SWPPP shall identify the location of streams that may be affected and the specific types of barriers proposed for protecting these resources.

Unless otherwise approved in writing by the Engineer, fording of running streams with construction equipment will not be permitted; therefore, temporary bridges or other structures shall be used whenever an appreciable number of crossings is necessary.

Temporary bridges or other structures proposed by the contractor shall be designed to accommodate the ten-year storm event if to remain in place for up to a one-year period. If a structure is planned to remain in place for longer than one year, the hydraulic conveyance may be subject to more stringent requirements. The contractor shall be responsible for all permits, authorizations, and environmental clearances that may be necessary to approve the use of such structures. The contractor shall submit the design and all required documentation to the Engineer for approval. The contractor is

advised that the review and approval process for such structures could be lengthy. Unless otherwise provided for in the contract, the contractor shall be responsible for all costs associated with the design and construction of such structures. Also, no extension of contract time will be allowed for any review and approval periods, or for the time required to construct temporary bridges proposed by the contractor.

Mechanical equipment shall not be operated in running streams.

Material which is to be stockpiled or disposed of off-site shall be in accordance with Subsection 107.11.

Streams, lakes and reservoirs shall be cleared of all falsework, piling, debris or other obstructions resulting from the contractor's activities, inadvertently placed thereby or resulting from construction operations, within 24 hours from the time the obstruction was observed.

Spill prevention, containment and counter-measures shall be included in the SWPPP if the volume of project-site fuel in a single container exceeds 660 gallons, or if the total fuel storage volume at any one site exceeds 1,320 gallons.

In the event of a spill of a hazardous material, the contractor shall follow the provisions of Subsection 107.07. In addition, the erosion control coordinator shall modify the SWPPP as necessary within 14 calendar days of the discharge. The SWPPP shall be modified to include a description of the release, the circumstances leading to the release, and the date of the release.

The contractor shall assist in any efforts to clean up hazardous material spills, as directed by the Engineer or other authorities. Soil contaminated from spills shall be disposed of according to applicable state and federal regulations.

(F) Inspections:

(1) General:

The Engineer and the erosion control coordinator shall inspect the project at least every seven calendar days, and also within 24 hours after any storm event of 0.50 inches or more. The inspections shall include disturbed areas that have been temporarily stabilized, areas used for storage of materials, locations where vehicles enter or exit the site, and all of the erosion and sediment controls included in the SWPPP. The contractor shall monitor rainfall on the site with a commercially manufactured rain gauge accurate to within 0.10 inches of rain. Rainfall records shall be submitted to the Engineer on a weekly basis.

For each inspection, the contractor's erosion control coordinator shall complete and sign a Compliance Evaluation Report as described in the permit. Copies of the completed reports shall be retained on-site in the SWPPP file throughout the construction period.

The erosion control coordinator shall also provide a copy of the report to the Engineer following each inspection.

All inspections shall be made jointly with the Engineer.

(2) Adjustments:

When deficiencies are noted during scheduled inspections, the contractor shall take immediate steps to make the required corrections as soon as practical. Deficiencies shall be fully corrected, to the satisfaction of the Engineer, within four calendar days or by the next anticipated storm event, whichever is sooner. Deficiencies noted between designated inspections shall be corrected within the time period directed by the Engineer, but not later than four calendar days after observation.

Direct inflows of sediment into a watercourse shall be corrected by the end of the same day or work shift in which the inflow was observed.

In accordance with Subsection 104.09(G), failure to implement adjustments within the specified time periods may be cause for the Engineer to reject the contractor's erosion control coordinator and issue a stop work order for the affected portions of the project.

(G) Non-Compliance:

The Engineer may reject the contractor's erosion control coordinator if, in the opinion of the Engineer, the conditions of the AZPDES general permit or the approved SWPPP are not being fulfilled. Rejection of the contractor's erosion control coordinator shall be for failure to complete any of the following:

- (1) Should the Engineer determine that the SWPPP is not being properly implemented, the contractor will be notified in writing of such deficiencies. The contractor's erosion control coordinator shall fully implement, to the satisfaction of the Engineer, the requirements of the approved SWPPP within three working days.
- (2) Should any corrective measures required in Subsection 104.09(F)(2) not be completed within the time periods specified therein, the Engineer will notify the contractor in writing. The contractor shall complete all required corrective measures within two calendar days of such notification, except that direct inflows of sediment into a watercourse shall be corrected within 24 hours.
- (3) Should the Engineer determine that routine maintenance of the project's erosion control measures is not being adequately performed, the contractor will be notified in writing. Within three working days, the

contractor's erosion control coordinator shall demonstrate, to the satisfaction of the Engineer, that such steps have been taken to correct the problem.

In the event of the erosion control coordinator's failure to comply with any of the above requirements, the Engineer will direct the contractor to stop all affected work and propose a new erosion control coordinator as soon as possible. However, all erosion and pollution control items specified in the SWPPP shall be maintained at all times. No additional work on construction items affected by the SWPPP will be allowed until a new erosion control coordinator has been approved by the Engineer. The contractor will not be allowed compensation or an extension of contract time for any delays to the work because of the failure of the contractor's erosion control coordinator to properly fulfill the requirements of the approved SWPPP.

(H) Record of Major Construction And Erosion Control Measures:

In addition to the compliance evaluation report, the contractor shall keep records of the major construction activities, including the erosion control measures associated with these activities. In particular, the contractor shall keep a record of the following activities:

- The dates when major grading activities (including clearing and grubbing, excavation and embankment construction) occur in a particular area or portion of the site.
- The dates when construction activities cease in an area, temporarily or permanently.
- The dates when an area is stabilized, temporarily or permanently.

Such information shall be noted within two working days of the occurrence of any of the listed activities, and a copy of the report shall be included in the SWPPP. The contractor shall also provide one copy of such records, and any subsequent up-dated information, to the Engineer within three working days of completion or amendment of the report.

(I) Notice of Termination (NOT):

Upon final acceptance by the Engineer in accordance with Subsection 105.20, and as specified herein, the contractor shall complete and mail a Notice-of-Termination (NOT) for the project to the address shown below. The NOT submitted by the contractor includes a certification statement which must be signed and dated by an authorized representative of the contractor, as defined in Part VIII.J.2 of the AZPDES General Permit, and include the name and title of that authorized representative.

Arizona Department of Environmental Quality
Surface Water Section/Stormwater & General Permits (5415A-1)
1110 W. Washington Street
Phoenix, Arizona 85007
or fax to 602 771-4528

The NOT may also be submitted electronically, through ADEQ's Smart NOI website at http://az.gov/webapp/noi/main.do. Regardless of the method of submittal, the contractor shall provide a copy to the Engineer.

When the approved SWPPP includes the use of Class II seeding as an erosion control measure, seeded areas shall be maintained for 45 calendar days, as specified in the special provisions, and approved by the Engineer before the contractor's NOT can be submitted. Seeding, when used in the SWPPP as an erosion control measure, will not be considered as part of any Landscape Establishment Phase that may be included with the project.

(J) Measurement and Payment:

Measurement and payment for work specified in the SWPPP will be made in accordance with the requirements of Section 810. Erosion control and pollution prevention work specified in the contract which is to be accomplished under any of the other various contract items will be paid for as specified under those items.

If a force account pay item for erosion control is included in the bidding schedule, the contractor may be reimbursed for such additional erosion control items proposed by the contractor but not included with the plans or specifications. Such additional erosion control items must be approved in writing by the Engineer before use. Erosion control items approved by the Engineer will be paid in accordance with Subsection 109.04(D). No measurement or payment will be made for such additional items not approved by the Engineer.

No measurement or payment will be made to the contractor for time spent in preparing, reviewing, and revising the Storm Water Pollution Prevention Plan (SWPPP), including the monitoring plan, or providing other required documentation, the cost being considered as included in the price of contract items. No measurement or payment will be made for inspections, training of personnel, the contractor's erosion control coordinator, or the contractor's pollution prevention practices and requirements, the costs being considered as included in contract items.

No measurement or payment will be made, except as specified below for external laboratory testing, for the labor, equipment, and materials required in the monitoring plan, the costs being considered as included in contract items.

If an item is included on the bidding schedule for Construction Monitoring (Laboratory Testing), the contractor will be reimbursed for those samples tested, as required in the

approved monitoring plan, by an accredited laboratory approved by the Arizona Department of Health Services. The contractor will be reimbursed for the invoice amount of each required test, plus an additional markup of ten percent of the invoice amount.

Unless otherwise specified, no measurement or payment will be made for maintenance of temporary and permanent erosion control measures, the cost being considered as included in contract items.

104.10 Contractor's Responsibility for Work: of the Standard Specifications is revised to read:

The contractor shall implement the requirements of the Arizona Pollutant Discharge Elimination System (AZPDES) for erosion control due to storm water runoff during construction, as specified above in Subsection 104.09, Prevention of Landscape Defacement; Protection of Streams, Lakes, and Reservoirs.

Until final written acceptance of the project by the Engineer, the contractor shall have the charge and care thereof and shall take every precaution against injury or damage to any part thereof by the action of the elements, or from any other cause, whether arising from the execution or from the nonexecution of the work. The contractor shall rebuild, repair, restore and make good all injuries or damages to any portion of the work occasioned by any of the above causes before final acceptance. No reimbursement shall be made for work necessary due to the contractor's failure to comply with the requirements of the SWPPP.

Except as specifically provided under Subsection 104.04, in case of suspension of work from any cause whatever, the contractor shall be responsible for the project and shall take such precautions as may be necessary to prevent damage to the project and provide for normal drainage. The contractor shall also erect any necessary temporary structures, signs or other facilities. During such period of suspension of work, the contractor shall properly and continuously maintain in an acceptable growing condition all living material in newly established plantings, seedings and soddings, furnished under its contract and shall take adequate precautions to protect new tree growth and other important vegetative growth against injury.

(104STORM, 11/01/95)

SECTION 104 - SCOPE OF WORK:

Damage by Storm, Flood or Earthquake: Item (D), Idled Equipment and Remobilization, of the Standard Specifications is hereby deleted.

- **Damage by Storm, Flood or Earthquake:** Items (E) and (F) of the Standard Specifications are revised to read:
 - (D) Payment for Repair Work:

The State will pay the cost of the repair work as determined in Subsection 109.04.

(E) Termination of Contract:

If the Department elects to terminate the contract, the termination and the determination of the total compensation payable to the contractor shall be governed by the provisions of Subsection 108.11, Termination of Contract for Convenience of the Department.

(104ENVIR, 03/17/08)

SECTION 104 - SCOPE OF WORK:

104.12 Environmental Analysis: of the Standard Specifications is revised to read:

The contractor shall prepare an environmental analysis for approval by the Engineer, under any of the following conditions:

- (A) If the contractor elects to provide material, in accordance with Section 1001, from a source that involves excavation.
- (B) If the contractor elects to use any site to set up a plant for the crushing or processing of base, surfacing, or concrete materials. The contractor may request an exemption from this requirement to provide an environmental analysis if all of the following conditions apply:
 - (1) the site is exclusively used for the processing of materials,
 - (2) the site will not be used for excavation of borrow material,
 - (3) the site was developed as a processing area on or before January 1, 1999,
 - (4) the site is currently operating as a processing area, and
 - (5) the plant is located within that portion of the site that was disturbed prior to January 1, 1999.
- (C) If the contractor requests that the Engineer approve access to controlled access highway at points other than legally established access points.

The contractor may incorporate an existing environmental analysis approved after January 1, 1999, provided that the analysis is updated as necessary to be in compliance with current regulations and with the contractor's planned activities.

Regulatory changes, specification changes, or other reasons may preclude the approval of a materials source. The contractor acknowledges that the Department may refuse to approve a material source even if the Department had approved the source for other projects.

The environmental analysis shall include all areas of proposed excavation, crushing, processing, and haul roads. For the purposes of Subsection 104.12, a haul road is defined as any road on material excavation, processing, or crushing sites, and any road between the respective site and a public highway that may be used by the contractor.

The contractor shall promptly advise the Engineer that it is preparing the environmental analysis and shall submit it upon completion. The contractor should anticipate needing a minimum of 30 calendar days to prepare the environmental analysis. The contractor shall allow a minimum of 45 calendar days after submittal, or subsequent resubmittal, to the Department for the Department to review the environmental analysis and to consult with the appropriate jurisdictions and/or agencies. At the end of the review period, the Engineer will notify the contractor whether or not the environmental analysis is acceptable.

If the approval of the environmental analysis causes a delay to a controlling activity of the project, the contractor may seek, and the Engineer may grant, an extension of time in accordance with the terms of Subsection 108.08. The time extension shall not exceed 30 working days for a working-day contract, or 45 calendar days for a calendar-day project. The time extension will not be considered unless the contractor can show evidence of due diligence in pursuing the environmental analysis. No time extension will be granted for a fixed completion date contract.

The Environmental analysis shall address all environmental effects, including, but not limited to, the following:

- (1) The location of the proposed source and haul road, and the distance from the source to either an existing highway or an established alignment of a proposed Federal, State or County highway along with vicinity maps, sketches or aerial photographs.
- (2) The ownership of the land.
- (3) The identity and location of nearby lakes, streams, parks, wildlife refuges or other similar protected areas.

- (4) The former use, if known, of the source, and haul road and their existing condition.
- (5) The identification of present and planned future land use, zoning, etc., and an analysis of the compatibility of the removal of materials with such use.
- (6) The anticipated volume of material to be removed; the width, length and depth of the excavation; the length and width of the haul road, and other pertinent features and the final condition in which the excavated area and haul road will be left, such as sloped sides, topsoil replaced, the area seeded, etc.
- (7) The archaeological survey of the proposed source prepared by a person who meets the Secretary of the Interior's Professional Qualification Standards (48 FR 44716) and possesses a current permit for archaeological survey issued by the Arizona State Museum (ASM). The survey shall be prepared in a State Historic Preservation Office standardized format. The survey shall identify all historic properties within the area of potential effect (APE), as defined by the National Historic Preservation Act (36 CFR 800.4). This includes the materials source, processing area, and the haul road. Additionally, the survey report shall identify the effects of the proposed source on any historic properties within the APE, and recommend measures to avoid, minimize, or mitigate those effects.
- (8) If the proposed source, or haul road will utilize Prime and Unique Farm land or farm land of statewide importance, a description of such remaining land in the vicinity and an evaluation whether such use will precipitate a land use change.
- (9) A description of the visual surroundings and the impact of the removal of materials on the visual setting.
- (10) The effect on access, public facilities and adjacent properties, and mitigation of such effects.
- (11) The relocation of business or residences.
- (12) Procedures to minimize dust in pits and on haul roads and to mitigate the effects of such dust.

- (13) A description of noise receptors and procedures to minimize impacts on these receptors.
- (14) A description of the impact on the quality and quantity of water resulting from the materials operation shall be provided. The potential to introduce pollutants or turbidity to live streams and/or nearby water bodies shall be addressed. Measures to mitigate potential water quality impacts shall be coordinated through the Environmental Protection Agency (EPA) for sites located on tribal land, and the Arizona Department of Environmental Quality (ADEQ) for sites located on non-tribal land.
- (15) A description of the impact on endangered or threatened wildlife and plants and their habitat. The analysis of potential impact to plants and wildlife shall be coordinated through the Arizona Game and Fish Department and U.S. Fish and Wildlife Service. Compliance with the Arizona Native Plant Law shall be coordinated through the Arizona Commission of Agriculture and Horticulture.
- (16) A discussion of the effects of hauling activities upon local traffic and mitigating measures planned where problems are expected.
- (17) A description of the permits required, such as zoning, health, mining, land use, flood plains (see Section 404 of the Clean Water Act), etc.
- (18) The effect of removing material and/or stockpiling material on stream flow conditions and the potential for adverse impacts on existing or proposed improvements within the flood plain which could result from these activities. Measures to mitigate potential water quality impacts shall be coordinated through the Environmental Protection Agency (EPA) for sites located on tribal land, and the Arizona Department of Environmental Quality (ADEQ) for sites located on non-tribal land.

Guidance in preparing the environmental analysis is available on the Department's Internet Website through the Environmental Planning Group, or by calling Environmental Planning Group at 602-712-7767.

(105PLNS, 10/18/10)

SECTION 105 CONTROL OF WORK:

Plans and Working Drawings: the thirteenth paragraph of the Standard Specifications is revised to read:

All working drawings or prints shall be 22 inches in height and 34 inches in length. There shall be 1 1/4-inch margins on the left and right sides, and 3/4-inch margins on the top and bottom. A blank space, four inches wide by three inches high, shall be left inside the margin in the lower right hand corner. All drawings shall be made in such a manner that clear and legible copies can be made from them. When half-size copies are required, they shall be provided on standard 11 by 17 inch sheets.

(105FNL, 03/11/11)

SECTION 105 CONTROL OF WORK:

105.20(B) Final Acceptance: the second paragraph of the Standard Specifications is revised to read:

If, however, the inspection discloses any work, in whole or in part, as being unsatisfactory or not complete, the Engineer will give the contractor written notice of the unsatisfactory or incomplete work and the contractor shall immediately correct such work. In such case, the Engineer will also give the contractor written notice as to whether or not the work is substantially complete.

Final acceptance will not be made until all completed plans and working drawings as required in Subsection 105.03 have been submitted and deemed acceptable by the Engineer. In addition, final acceptance will not be made until all "Certification of Payments to DBE Firms" affidavits, as required in the contract documents, have been submitted and deemed acceptable by the Engineer and the Civil Rights Office.

(106QCMAT, 05/03/16)

SECTION 106 CONTROL OF MATERIAL:

106.04(A) General: the fourth and fifth paragraphs of the Standard Specifications are revised to read:

The sampling, testing, and acceptance of materials shall be in accordance with the requirements of the specifications, in conjunction with the following:

- The ADOT Materials Testing Manual.
- The ADOT Materials Practice and Procedure Directives Manual.
- Applicable Federal, AASHTO, or ASTM specifications or test designations.
- Applicable specifications or test designations of other nationally recognized organizations.

Unless otherwise specified, whenever a reference is made to an Arizona Test Method or an ADOT Materials Practice and Procedure Directive, it shall mean the test method or practice and procedure directive in effect on the bid opening date.

Any reference to the ADOT Materials Policy and Procedure Directives elsewhere in the contract documents shall be understood to mean ADOT Materials Practice and Procedure Directives.

106.04(B) Contractor Quality Control: the second paragraph of the Standard Specifications is revised to read:

Certain construction items may require additional quality control measures, as specified in Subsection 106.04(C). When so specified, the contractor shall provide all the personnel, equipment, materials, supplies, and facilities necessary to obtain samples and perform the tests listed in the applicable section and as given in Subsection 106.04(C). Specific contractor quality control requirements will be shown in the applicable construction items. Payment for such additional work shall be in accordance with the Special Provisions, and will be included in Bidding Schedule Item 9240170.

When the specifications do not require specific contractor quality control measures, the provisions given in Section 106.04(C) do not apply. Bid Item 9240170 will not be included in the Bidding Schedule.

106.04(C)(2) Quality Control Laboratory: the first paragraph is revised to read:

All field and laboratory sampling and testing shall be performed by a laboratory or laboratories approved by the Department. The requirements for approval of laboratories are specified in ADOT Materials Policy and Procedure Directive No. 19, "ADOT System for the Evaluation of Testing Laboratories". Approved laboratories, and the test methods for which they are approved to perform, are listed in the "ADOT Directory of Approved Materials Testing Laboratories". Approved test methods listed in the "ADOT Directory of Approved Materials Testing Laboratories" do not include field sampling and testing procedures. When field sampling and testing procedures are performed, the appropriate valid Arizona Technical Testing Institute (ATTI) and/or American Concrete Institute (ACI) certification(s) are required. ADOT Materials Policy and Procedure Directive No. 19, "ADOT System for the Evaluation of Testing Laboratories" and the "ADOT Directory of Approved Materials Testing Laboratories"

may be obtained on the internet from the ADOT Materials Quality Assurance Section website.

106.04(C)(6) Weekly Quality Control Reports: of the Standard Specifications is revised to read:

The contractor shall submit Weekly Quality Control Reports to the Engineer. The weekly reports shall be complete and accurate, and shall state the types of work which have been performed during the report period. The report shall also include the process control measures taken to assure quality. The report shall provide sample identification information for materials tested during the report period, including sample number, date sampled, sample location, first and last name of person obtaining sample, and original source of material. The report shall also provide the results for all required tests and any retests, corrective actions, and other information relevant to quality control. The report shall include daily diaries for each day of testing, a weekly summary, the ADOT TRACS number, and the testing laboratory's project identification number.

Except as stated in the following paragraph, the weekly quality control report shall be prepared using standard forms provided by the Department. The standard forms are available on the Department's website at www.azdot.gov. After accessing the Department's website, select "Business", "Engineering and Construction", "Construction and Materials", "Contractor Information", "Forms and Documents", and then "Weekly Quality Control Forms". Except for the daily diaries, all documentation and information required on the forms shall be typed. Daily diaries may be hand-written if acceptable to the Engineer. The weekly report shall be submitted to the Engineer in paper form with a transmittal letter signed by the contractor's quality control manager.

In lieu of using the standard weekly quality control forms available on the Department's website, the contractor or testing laboratory may prepare the weekly report using proprietary or other software, if acceptable to the Engineer, provided that all required information is included, the format is comparable to the Department's standard format, and the report is submitted in paper form with the required transmittal letter.

The report period shall end at midnight of each Friday, and the report shall be submitted to the Engineer no later than 5:00 p.m. of the following Wednesday. The Engineer will verify that the report is timely, complete, and accurate.

Reports that are not submitted by the above-referenced deadline shall be considered delinquent. Reports that are submitted by the above-referenced deadline, but are not complete and accurate, shall also be considered delinquent. In either case monies shall be deducted from the contractor's monthly estimate in accordance with the requirements for Contractor Quality Control, as specified in these special provisions.

(106CERT, 09/14/12)

SECTION 106 CONTROL OF MATERIAL:

106.05 Certificates: of the Standard Specifications is revised to read:

106.05(A) General:

The contractor shall submit to the Engineer an original or copy of either a Certificate of Compliance or a Certificate of Analysis, as required, prior to the use of any materials or manufactured assemblies for which the specifications require that such a certificate be furnished.

Certificates shall be specifically identified as either a "Certificate of Compliance" or a "Certificate of Analysis".

The Engineer may permit the use of certain materials or manufactured assemblies prior to, or without, sampling and testing if accompanied by a Certificate of Compliance or Certificate of Analysis, as herein specified. Materials or manufactured assemblies for which a certificate is furnished may be sampled and tested at any time, and, if found not in conformity with the requirements of the plans and the specifications, will be subject to rejection, whether in place or not.

Certificates of Compliance and Certificates of Analysis shall comply with the requirements specified herein, the ADOT Materials Testing Manual, and applicable ADOT Materials Policy and Procedure Directives.

106.05(B) Certificate of Compliance:

A Certificate of Compliance shall be submitted on the manufacturer's or supplier's official letterhead, and shall contain the following information:

- (1) The current name, address, and phone number of the manufacturer or supplier of the material.
- (2) A description of the material supplied.
- (3) Quantity of material represented by the certificate.
- (4) Means of material identification, such as label, lot number, or marking.

- (5) A statement that the material complies in all respects with the requirements of the cited specifications. Certificates shall state compliance with the cited specification, such as AASHTO M 320, ASTM C 494; or specific table or subsection of the Arizona Department of Transportation Standard Specifications or Special Provisions. Certificates may cite both, if applicable.
- (6) A statement that the individual identified in item seven below has the legal authority to bind the manufacturer or the supplier of the material.
- (7) The name, title, and signature of the responsible individual. The date of the signature shall also be given.

Each of the first six items specified above shall be completed prior to the signing of the certificate as defined in item seven. No certificate will be accepted that has been altered, added to, or changed in any way after the authorized signature has been affixed to the original certificate. However, notations of a clarifying nature, such as project number, contractor, or quantity shipped are acceptable, provided the basic requirements of the certificate are not affected.

A copy or facsimile reproduction of the original certificate will be acceptable; however, the original certificate shall be made available upon request.

106.05(C) Certificate of Analysis:

A Certificate of Analysis shall include all the information required for a Certificate of Compliance and, in addition, shall include the results of all tests required by the specifications.

(106APL, 02/10/12)

SECTION 106 - CONTROL OF MATERIAL:

Approved Products List: of the Standard Specifications is revised to read:

The Approved Products List is a list of products which have been shown to meet the requirements of these Standard Specifications. The Approved Products List is maintained by the Department and updated monthly. Copies of the most current version are available on the internet from the ADOT Research Center, through its Product Evaluation Program.

The contractor shall verify that any products chosen for use from the Approved Products List are selected from the version which was most current at the time of the bid opening.

Unless otherwise specified in the Special Provisions, products not appearing on the Approved Products List at the time of the bid opening may be used if they meet the requirements of the plans and specifications.

When the Special Provisions limit product selection to only those listed on the Approved Products List, other products will not be evaluated or approved.

(106DMAT, 2/15/11)

SECTION 106 - CONTROL OF MATERIALS: of the Standard Specifications is modified to add:

106.15 Domestic Materials and Products:

Steel and iron materials and products used on all projects shall comply with the current "Buy America" requirements of 23 CFR 635.410.

All manufacturing processes to produce steel and iron products used on this project shall occur in the United States. Raw materials used in manufacturing the steel and iron products may be foreign or domestic. Steel or iron not meeting these requirements may be used in products on this project provided that the invoiced cost to the contractor for such steel products incorporated into the work does not exceed either one-tenth of one percent of the total (final) contract cost or \$2,500, whichever is greater.

Any process which involves the application of a coating to iron or steel shall occur in the United States. These processes include epoxy coating, galvanizing, painting, or any other coating which protects or enhances the value of covered material.

The requirements specified herein shall only apply to steel and iron products permanently incorporated into the project. "Buy America" provisions do not apply to temporary steel items, such as sheet piling, temporary bridges, steel scaffolding and falsework, or to materials which remain in place at the contractor's convenience.

The contractor shall furnish the Engineer with Certificates of Compliance, conforming to the requirements of Subsection 106.05, which state that steel or iron products incorporated in the project meet the requirements specified. Certificates of Compliance shall also certify that all manufacturing processes to produce steel or iron products, and any application of a coating to iron or steel, occurred in the United States.

Convict-produced materials may not be used unless the materials were produced prior to July 1, 1991 at a prison facility specifically producing convict-made materials for Federal-aid construction projects.

(106SALV, 03/26/10)

SECTION 106 CONTROL OF MATERIAL: of the Standard Specifications is modified to add:

106.16 Salvaged Asphaltic Concrete Materials:

The contract may include mandatory uses and optional uses for reclaimed asphaltic concrete (RAP). Mandatory uses may include milled asphaltic concrete for shoulder build-up, or for other project-specific items. Optional uses for RAP, when allowed in the contract, include asphaltic concrete, aggregate bases, and aggregate subbases.

For projects with both mandatory and optional uses for RAP, the contractor shall ensure that sufficient project-generated RAP is available to complete the mandatory item(s), or provide RAP from other sources, acceptable to the Engineer, to complete such mandatory work, at no additional cost to the Department.

(107INS, 7/10/12)

SECTION 107 - LEGAL RELATIONS AND RESPONSIBILITY TO PUBLIC:

107.14 Insurance: the first paragraph of the Standard Specifications is revised to read:

Prior to the execution of the contract, the contractor shall file with the Department a certificate or certificates of insurance evidencing insurance as required by this contract has been placed with an insurer authorized to transact insurance in the State of Arizona pursuant to ARS Title 20, Chapter 2, Article 1, or with a surplus lines insurer approved and identified by the Director of the Department of Insurance pursuant to ARS Title 20, Chapter 2, Article 5.

All insurers shall have an "A.M. Best" rating of A- VII or better.

The State of Arizona in no way warrants that the above-required minimum insurer rating is sufficient to protect the contractor from potential insurer insolvency.

The contractor's submission of the required insurance certificates constitutes a representation to the Department that:

- The contractor has provided a copy of these specifications to every broker who
 has obtained or filed a certificate of insurance and has communicated the
 necessity of compliance with these specifications to the broker; and
- 2. To the best of the contractor's knowledge, each certificate of insurance and each insurance coverage meets the requirements of these specifications.

The contractor shall provide the Department with certificates of insurance (ACORD form or equivalent acceptable to the State of Arizona) as required by the contract. The certificates for each insurance policy shall be signed by a person authorized by that insurer.

SECTION 107 - LEGAL RELATIONS AND RESPONSIBILITY TO PUBLIC:

107.15 Contractor's Responsibility for Utility Property and Services: of the Standard Specifications is modified to add:

The contractor shall be ADOT's Blue Stake field locator, and perform all requirements as prescribed in A.R.S. 40-360.21 through .29, for all underground facilities that have been installed by the contractor on the current project, until the project is accepted by ADOT.

At least two working days prior to commencing excavation, the contractor shall call BLUE STAKE CENTER, between the hours of 7:00 a.m. and 4:30 p.m., Monday through Friday for information relative to the location of buried utilities. The number to be called is as follows:

Projects Outside Maricopa County

(800) 782-5348

Copies of existing permits, subject to availability, may be obtained from the Mohave County Permit Office as listed below:

Damian Budka (928) 757-0910 3250 E. Kino Ave, Kingman, AZ 86409 Damian.Budka@mohavecounty.us

The following agencies and utility companies have facilities in the area but are not anticipated to be in conflict:

Mohave Electric Cooperative, Inc. P.O. Box 1045 Bullhead City, AZ 86430 John Williams (928) 758-0580

The following utility company has facilities in conflict with the proposed construction, and anticipates relocating before construction commences:

Frontier Communications 927 Hancock Rd, #3 Bullhead City, AZ 86442 Allen Cox (928) 716-0928 The Contractor is cautioned to use care when operating near these facilities.

It shall be the contractor's responsibility to determine the exact location of the utilities prior to any construction operations and to notify the above mentioned utility companies at least two (2) working days prior to commencing any work on the project.

(107FINA, 09/19/12)

SECTION 107 - LEGAL RELATIONS AND RESPONSIBILITY TO PUBLIC:

107.19 Federal Immigration and Nationality Act: of the Standard Specifications is revised to read:

(A) General:

The contractor and all subcontractors shall comply with all federal, state and local immigration laws and regulations, as set forth in Arizona Executive Order 2005-30, relating to the immigration status of their employees who perform services on the contract during the duration of the contract. The State shall retain the right to perform random audits of contractor and subcontractor records or to inspect papers of any employee thereof to ensure compliance.

The contractor shall include the provisions of Subsection 107.19 in all its subcontracts.

In addition, the contractor shall require that all subcontractors comply with the provisions of Subsection 107.19, monitor such subcontractor compliance, and assist the Department in any compliance verification regarding any subcontractor.

(B) Compliance Requirements for A.R.S. § 41-4401, Government Procurement, E-Verify Requirement; Sanctions:

By submission of a bid, the contractor warrants that the contractor and all proposed subcontractors are and shall remain in compliance with:

- All federal, state and local immigration laws and regulations relating to the immigration status of their employees who perform services on the contract, and
- (2) A.R.S. Section 23-214, Subsection A (That subsection reads: "After December 31, 2007, every employer, after hiring an employee, shall verify the employment eligibility of the employee through the E-Verify program.").

A breach of a warranty regarding compliance with immigration laws and regulations shall be deemed a material breach of the contract, and the contractor and subcontractors are subject to sanctions specified in Subsection 107.19(D).

Failure to comply with a State audit process to verify the employment records of contractors and subcontractors shall be deemed a material breach of the contract, and the contractor and subcontractors are subject to sanctions specified in Subsection 107.19(D).

(C) Compliance Verification:

The State may, at any time and at its sole discretion, require evidence of compliance from the contractor or subcontractor.

Should the State request evidence of compliance, the contractor shall complete and return the State Contractor Employment Record Verification Form and Employee Verification Worksheet, provided by the Department, no later than 21 days from receipt of the request for such information.

Listing of the compliance verification procedure specified above does not preclude the Department from utilizing other means to determine compliance.

The State retains the legal right to inspect the papers of any employee who works on the contract to ensure that the contractor or subcontractor is complying with the warranty specified in Subsection 107.19(B).

(D) Sanctions for Non-Compliance:

For purposes of this paragraph, non-compliance refers to either the contractor's or subcontractor's failure to follow immigration laws or to the contractor's failure to provide records when requested. Failure to comply with the immigration laws or to submit proof of compliance constitutes a material breach of contract. At a minimum, the Department will reduce the contractor's compensation by \$10,000 for the initial instance of non-compliance by the contractor or a subcontractor. If the same contractor or subcontractor is in non-compliance within two years from the initial non-compliance, the contractor's compensation will be reduced by a minimum of \$50,000 for each instance of non-compliance. The third instance by the same contractor or subcontractor within a two-year period may result, in addition to the minimum \$50,000 reduction in compensation, in removal of the offending contractor or subcontractor, suspension of work in whole or in part or, in the case of a third violation by the contractor, termination of the contract for default.

In addition, if a contractor is in non-compliance three times within a two-year period, the Department will revoke the contractor's prequalification for a minimum of one year. Subcontractors and suppliers who are in non-compliance three times within a two-year period will be prohibited from participating in Department contracts for a minimum of one year.

Subcontractors who are in non-compliance three times within a two-year period, and who are prequalified with the Department as prime contractors, will also have such prequalifications revoked for a minimum of one year.

After the minimum one-year suspension, contractors, subcontractors, and suppliers may be considered eligible to participate in Department contracts, but only after successful demonstration, to the satisfaction of the Department, that their hiring practices comply with the requirements specified herein. If considered eligible, contractors shall be required to re-apply for prequalification and be accepted prior to bidding on Department contracts. Subcontractors interested in bidding on Department contracts as prime contractors shall also be required to re-apply for prequalification and be accepted prior to bidding. For purposes of considering suspension: (1) non-compliance by a subcontractor does not count as a violation by the contractor, and (2) the Department will count instances of non-compliance on other Department contracts.

The sanctions described herein are the minimum sanctions; in case of major violations the Department reserves the right to impose any sanctions up to and including termination, revocation of prequalification, and prohibition from participation in Department contracts, regardless of the number of instances of non-compliance.

Contractors, subcontractors, and suppliers may appeal the sanctions to the State Engineer. That appeal must be in writing and personally delivered or sent by certified mail, return receipt requested, to the State Engineer. The appeal must be received by the State Engineer no later than seven calendar days after the Department's determination. The State Engineer shall promptly consider any appeals and notify the interested party of the State Engineer's findings and decision. The State Engineer's decision shall be considered administratively final.

Any delay resulting from a compliance verification or a sanction under this subsection is a non-excusable delay. The contractor is not entitled to any compensation or extension of time for any delays or additional costs resulting from a compliance verification or a sanction under subsection 107.19.

An example of the minimum sanctions under this subsection is presented in the following table:

Offense by:			Minimum
Contractor	Subcontractor A	Subcontractor B	Reduction in
			Compensation
First			\$10,000
	First		\$10,000
	Second		\$50,000
		First	\$10,000
	Third		\$50,000 *

^{*} Will, in addition, result in removal of the subcontractor, prohibition from participating in Department contracts, and revocation of any Department prequalifications that the subcontractor may have obtained.

(108SUBLT, 02/22/16)

SECTION 108 PROSECUTION AND PROGRESS:

Subletting of Contract: the fifth paragraph of the Standard Specifications is revised to read:

The Department may also refuse to approve any entity as a subcontractor or supplier for any of the reasons for which it could refuse to allow an entity to submit a bid, suspend the entity from bidding, or declare the entity non-responsible.

- **Subletting of Contract:** the sixth paragraph of the Standard Specifications is modified to add:
 - (G) Verification that an alternative dispute resolution process to resolve payment and prompt payment disputes is included in each subcontract. The alternative dispute resolution process shall include a means of prompt escalation beyond the project level and provide the opportunity to hire a mediator.
- **Subletting of Contract:** the seventh paragraph of the Standard Specifications is revised to read:

The Engineer will not consent to subletting of any portion of the contract until:

- (a) The Engineer receives a copy of the subcontract or lower tier subcontract, and
- (b) The AZUTRACS Registration Number for the subcontractor has been provided.

The contractor's schedule shall allow seven calendar days for the Department's subcontract review of each subcontract.

The Engineer's consent shall in no way be construed to be an endorsement of the subcontractor or its ability to complete the work in a satisfactory manner.

If a subcontractor, of any tier, begins work on the contract prior to the contractor submitting the required documentation and receiving consent from the Engineer, the Department will withhold \$1,000 from monies due or becoming due the contractor as liquidated damages. The liquidated damages will be withheld for each subcontractor, of any tier, that starts work without the consent of the Engineer. These liquidated damages shall be in addition to all other retention or liquidated damages provided for elsewhere in the contract.

If a subcontractor, of any tier, is found working on the project without an approved contract the Engineer will immediately stop work on the subcontract. Work shall not resume until all required documentation is submitted and approved by the Engineer. The contractor shall not be entitled to additional compensation or an extension of contract time for any delays to the work because of the contractor's failure to submit the required documentation.

SECTION 108 - PROSECUTION AND PROGRESS:

108.03 Preconstruction Conference: of the Standard Specifications is modified to add:

The contractor shall be responsible for planning, scheduling and reporting the progress of the work to ensure timely completion of the contract.

The contractor shall submit a Critical Path Method schedule in two parts, based upon the Suggested Construction Sequence shown in the project plans or in these special provisions, in accordance with the following:

- (A) Part I shall be a preliminary schedule and shall be submitted at the Preconstruction Conference for the Engineer's acceptance. It shall be a schematic (arrow) diagram or precedence diagram, showing the work stages and operations for all activities required by the contract. The diagram shall be in sufficient detail to allow day-to-day monitoring of the contractor's operations. Along with the preliminary schedule, the contractor shall include its calendar for the contract period which shall show work days, calendar days and dates. The diagram shall include four to 10 milestone events as identified by the contractor and accepted by the Engineer.
- (B) Part II shall be submitted for the Engineer's acceptance within 30 calendar days after Part I has been accepted by the Engineer. This second schedule

shall include a complete Critical Path Method schedule to cover the contractor's anticipated time schedule. The schedule shall include a detailed network diagram acceptable to the Engineer with the following features:

- (1) Work outside the 96-hour full closure period shall be time-scaled in calendar days. Work to occur during the full closure period shall be time-scaled in 30 minute increments. All activities shall be plotted on their early start and finish dates. Unless approved by the Engineer, activities shall not exceed 25 calendar days in length. The plot shall have a size and scale acceptable to the Engineer.
- (2) It shall show the order and interdependence of activities and the sequence of work as reflected in the Schedule Report specified in Subsection 108.03(B)(7) below. The critical activities shall be prominently distinguished on all reports by the use of color or other means acceptable to the Engineer.
- (3) It shall include, in addition to all construction activities, such tasks as mobilization, demobilization, submittal and approval of samples of materials and shop drawings, procurement of significant materials and equipment, fabrication of special items, installation and testing and interfacing with other projects.
- (4) The activities shall be sufficiently detailed so that a reviewer can follow the sequence. For example, the activities shall show forming, reinforcing, and placement of concrete on the calendar days they are scheduled to be performed.
- (5) The diagram shall show for each activity the preceding and following event numbers or activity numbers, the activity description, the total float, and the duration of the activity in working days.
- (6) The activities shall be organized and described so as to conform to the contract bid items. Activity descriptions shall be unique and specific with respect to the type of work and location.
- (7) The diagram shall be accompanied by a Schedule Report of the network with a tabulation of the following data for each activity:
 - (a) Preceding and following event numbers or activity number
 - (b) Activity description
 - (c) Activity duration
 - (d) Earliest start date

- (e) Earliest finish date
- (f) Latest start date
- (g) Latest finish date
- (h) Total float times
- (i) Responsibility for activity e.g., contractor, subcontractor, supplier, etc.
- (j) Resource loading for each activity listing personnel, equipment and anticipated revenue.
- (C) The contractor shall make updated schedules and reports under the following circumstances or as requested:
 - (1) The contractor shall submit a monthly report of actual construction progress by the 10th working day of each calendar month by updating its schedule report to reflect all complete and in progress activities on the project. All negative float shall be explained in detail. If, in the opinion of the Engineer, the detailed network diagram requires revision, either wholly or in part, the Engineer shall so direct the contractor and the contractor shall submit such revision within 10 calendar days.
 - (2) The monthly report also shall show the activities or portion of activities completed during the one-month reporting period and the portion completed on the project to date, showing actual start and finish dates plus all future activities.
 - (3) The monthly report shall state the percentage of revenue actually earned as of the report date.
 - (4) The monthly report shall be accompanied by a narrative description of job progress, problem areas, current and anticipated delaying factors and their expected effect, and any corrective actions proposed or taken. The narrative description shall also clearly identify any departures from earlier schedules, including, but not limited to, changes in logical sequence or logical ties, constraints, changes in activity durations and changes, additions or deletions in event numbers, activity numbers and activity descriptions. The reasons for each departure shall be included in the narrative description. Any additions or deletions of milestone events must be approved by the Engineer.

- (5) The monthly report shall include a summary of all activities sequenced by the total float from least to greatest float and ordered by early start.
- (6) The required schedules and report shall be submitted to the Engineer as follows:

(a) Part I (Preliminary Schedule): seven originals

(b) Part II (Detail Network Diagram): seven originals

(c) Revisions to Part II: seven originals

(d) Monthly Report: three originals plus three copies of the narrative.

- (7) The monthly report shall include a detailed predecessor/successor analysis showing the predecessors, successors, logic ties, and constraints for each activity scheduled. These activities shall be ordered by event number or activity number from least to greatest.
- (8) All Extra Work shall be shown on an updated Schedule.

The automated system software shall be Primavera or approved equal. If the contractor proposes and the Engineer approves an alternate software, the contractor shall furnish an unopened licensed disc package of the software to the Engineer for use during the duration of the project. The software shall be IBM PC compatible.

No measurement or direct payment will be made for contractor costs relating to preparation and submission of schedules and reports and revisions thereto, the cost being considered as included in the prices paid for contract items.

Float time is not for the exclusive use or benefit of either the Department or the contractor. Extension of time for performance may be granted to the extent that equitable time adjustment for the activity affected exceeds the total float or where otherwise justified, impact on the contract completion can be shown.

Acceptance of the contractor's schedules by the Engineer is not to be construed as relieving the contractor of its obligation to complete the work within the contract time; or as granting, rejecting, or in any other way acting on the contractor's requests for adjustments to the date for completing contract work, or claims for additional compensation. Such requests shall be processed in strict compliance with other relevant provisions of the contract.

The contractor shall participate in a review and evaluation of the proposed Part I, Preliminary Schedule, and Part II, Schedule, and monthly updated schedule by the Engineer. Any revisions necessary as a result of their review shall be submitted for acceptance to the Engineer within 10 calendar days after the review. The accepted

Part II, Schedule, shall then be used by the contractor for planning, organizing, executing, and directing the work and for reporting progress of work accomplished. The contractor shall furnish to the Engineer for project use a copy of the Part II, Schedule, and a monthly updated schedule on a compatible floppy disk of a size and configuration designated by the Engineer.

The Engineer shall complete review of Part I, Preliminary Schedule, and Part II, Schedule, within 15 calendar days of the receipt of each. No monthly progress payment will be made until Part I has been accepted. Within the next 60 calendar days after acceptance of Part I, Part II will be submitted, reviewed, and accepted. If Part II has not been accepted within these 60 calendar days, progress payment will be withheld until Part II has been accepted.

Failure of the contractor to comply with the monthly updated Schedule requirements specified herein, will be grounds for the Engineer to withhold an additional 10 percent of the monthly progress payments, in addition to the normal retention, until the contractor is in compliance. Additional money withheld will be paid upon compliance to the contractor in the next scheduled monthly estimate. If the monthly updated schedule is not received by the 10th working day of each month, but received prior to the 25th of the month, five percent will be withheld until the following estimate.

(108PRCN, 05/03/16)

SECTION 108 PROSECUTION AND PROGRESS:

108.03 Preconstruction Conference: the seventh paragraph of the Standard Specifications is revised to read:

The contractor shall submit a traffic control plan in accordance with Subsection 701-1. The contractor shall designate an employee who is competent and experienced in traffic control to implement and monitor the traffic control plan. The qualifications of the designated employee must be satisfactory to the Engineer. Such designated employee shall have successfully completed a recognized traffic control supervisor training program. The traffic control supervisor training provided by the American Traffic Safety Services Association (A.T.S.S.A.) or the International Municipal Signal Association (IMSA) shall be acceptable. Training through other programs must be approved in advance by the Engineer. The contractor shall submit proof that the proposed individual has completed an approved training program at the preconstruction conference. The training shall be current, and must be valid throughout the duration of the project. In order to remain current with the Department, the traffic control supervisor training shall be completed or renewed every four years.

Preconstruction Conference: the fifth paragraph of the Standard Specifications is hereby deleted.

(108TIME, 10/12/01)

SECTION 108 - PROSECUTION AND PROGRESS:

Determination and Extension of Contract Time: the first paragraph of the Standard Specifications is revised to read:

The time allowed for the completion of the work included in the contract will be <u>180</u> calendar days, and will be known as the "Contract Time."

(108FCWT, 7/01/14)

SECTION 108 - PROSECUTION AND PROGRESS:

108.09 Failure to Complete the Work on Time: the Schedule of Liquidated Damages table of the Standard Specifications is revised to read:

SCHEDULE OF LIQUIDATED DAMAGES			
Original Contract Amount		Liquidated Damages Per Day	
From More	To and	Calendar Day	Working
Than:	Including:	or Fixed Date:	Day:
\$ 0	\$ 100,000	\$ 430	\$ 600
100,000	500,000	640	900
500,000	1,000,000	1,000	1,400
1,000,000	2,000,000	1,290	1,800
2,000,000	5,000,000	1,860	2,600
5,000,000	10,000,000	2,710	3,800
10,000,000	20,000,000	2,790	3,900
20,000,000	30,000,000	3,570	5,000
30,000,000	60,000,000	5,500	7,700
60,000,000	90,000,000	9,430	13,200
90,000,000		9,430	13,200

(109FORCE, 02/20/08)

SECTION 109 - MEASUREMENT AND PAYMENT:

109.04(D)(3)(a) Rental Rates (Without Operators): of the Standard Specifications is modified to add:

The Rental Rate Blue Book adjustment factor (F) will be 0.933.

SECTION 109 - MEASUREMENT AND PAYMENT:

109.06 Partial Payments and Retention: of the Standard Specifications is modified to add:

(D) Local Stock/Nurseries:

Partial payments for local stock will only be considered when the portion of local stock work is completed in a temporary and/or final location.

Partial payments for local stock moved a single time to their final location will be eligible for 75 percent of the total bid price after local stock is transplanted complete-in-place.

Partial payments for local stock moved twice, first to the nursery location and secondly to their final location will be eligible for 40 percent of the total bid price after local stock is transplanted complete-in-place to the nursery location.

When grading, fence and the water distribution system are complete-in-place, the contractor will be eligible to receive up to 70 percent of the lump sum bid price for Bid Item 8063002 – Nursery (Tree & Cactus). The remaining payment will be made upon removal of the nursery as approved by the Engineer. No measurement or direct payment will be made for the nursery irrigation system described in these special provisions, the cost is considered included in the price of contract items.

(109RET, 7/01/14)

SECTION 109 - MEASUREMENT AND PAYMENT:

109.06(C) Payroll Submittals: of the Standard Specifications is revised to read:

The contractor shall submit payrolls electronically through the internet to the Department's web-based certified payroll tracking system. This requirement shall also apply to every lower-tier subcontractor that is required to provide certified payroll reports.

If, by the 15th of the month, the contractor has not submitted its payrolls for all work performed during the preceding month, the Engineer will provide written notification of the discrepancies to the contractor. For each payroll document that the contractor fails to submit within 10 days after the written notification, the Department will retain \$2,500.00 from the progress payment for the current month. The contractor shall submit each complete and correct payroll within 90 days of the date of written notification. If the payroll is complete and correct within the 90-day time frame, the Department will release the \$2,500.00 on the next monthly estimate. For each payroll that is not acceptable until after the 90-day time frame, the Department will only release

\$2,000.00 of the \$2,500.00 retained. The Department will retain \$500.00 as liquidated damages. Such \$500.00 retentions will not relieve the contractor of its responsibility to provide each required payroll, complete and correct, as specified above. These liquidated damages shall be in addition to all other retention or liquidated damages provided for elsewhere in the contract.

109.07 Partial Payment for Material on Hand: the fifth paragraph of the Standard Specifications is hereby deleted.

(109LSUM, 10/28/08)

SECTION 109 - MEASUREMENT AND PAYMENT:

109.10(A) General: of the Standard Specifications is modified to add:

The Department will compensate the contractor for construction of each of the following structures or groups of structures on the basis of a lump sum amount:

- (A) STRUCTURE NO. 11502, SACRAMENTO WASH BRIDGE
- **109.10(D) Payment:** the last paragraph of the Standard Specifications is revised to read:

Payments made for structural concrete will be adjusted, in accordance with the provisions of Subsection 1006-7.06(B), for material which fails to meet the required 28-day compressive strength when sampled in accordance with the requirements of Subsection 1006-7.

(109FUEL, 02/10/12)

SECTION 109 - MEASUREMENT AND PAYMENT: of the Standard Specifications is modified to add:

109.12 Fuel Cost Adjustment:

(A) General:

The Department will adjust monthly progress payments up or down as appropriate for cost fluctuations in diesel fuel as determined in accordance with these special provisions.

A fuel cost adjustment will be made when fluctuations in the price of diesel fuel, in excess of 15 percent, occur throughout this contract. The Department will not provide such adjustments for fluctuations in the price of diesel fuel of 15 percent or less.

No adjustments will be made for fluctuations in the price of fuels other than diesel.

(B) Measurement:

The base index price of fuel will be determined by the Department from the selling prices of diesel fuel published by OPIS (Oil Price Information Service). The base index price to be used will be the price for Diesel fuel No. 2, Ultra Low Sulfur, PAD 5, City of Phoenix Rack. The reported average value for the Phoenix area will be used.

The base index price for each month will be the arithmetic average of the selling price for diesel fuel, as specified above, shown in the last four reports received prior to the last Wednesday of the month.

This price will be effective as of the last Wednesday of each month, and will be posted on the Department's website, at http://www.azdot.gov/Highways/cns/bitmat.asp, on or shortly after the last Wednesday of the month.

This price may also be obtained from Contracts and Specifications Services at (602) 712-7221.

This price will be deemed to be the "initial cost" (IC) for diesel fuel on projects for which bids are opened during the following month.

The current index price for diesel fuel in subsequent months will be the base index price, determined as specified above, for the current month. For example; an adjustment for diesel fuel used in May, if applicable, will be based on the "current price" (CP) for May as posted on the last Wednesday of May. The amount of adjustment per gallon will be the net difference between the "initial cost," adjusted by 15 percent, and the current index price. The monthly adjustment will be determined by the Engineer and included in the payment estimate as a fuel adjustment. For fluctuations in excess of 15 percent, fuel cost adjustments will only be made for current price index increases greater than 1.15 times the "initial cost" or for decreases less than 0.85 times the "initial cost." No calculation will be made for fluctuations in the current index price of 15 percent or less when compared to the "initial cost."

The number of gallons of diesel fuel used per month will be considered to equal 1.5 percent of the dollar amount of work reported by the contractor for each month. Such dollar amount will not include incentives earned by the contractor for pavement smoothness, thickness, or strength for Portland cement concrete pavements; for

pavement smoothness or quality lots for asphaltic concrete pavements; for any other revenue derived from quality incentives; or for revenue accrued in the previous month for bituminous material cost fluctuations or diesel fuel price adjustments.

A monthly adjustment, if applicable, will be made on this quantity, as shown below:

$$S = \frac{0.015(Q)}{IC} \times (CP - AC)$$

Where; S = Monetary amount of the adjustment (plus or minus) in dollars

Q = Dollar amount of work completed for the month

CP = Current index price in dollars per gallon

AC = Adjusted "initial cost" (1.15 or 0.85 times IC) in dollars per gallon

IC = "Initial cost" as determined above, dollars per gallon

If adjustments are made in the contract quantities, the contractor shall accept any fuel adjustment as full compensation for increases or decreases in the price of fuel regardless of the amounts of overrun or underrun.

The value calculated above (plus or minus) will be adjusted to include sales tax and other taxes as applicable.

No additional compensation will be made for any additional charges, costs, expenses, etc., which the contractor may have incurred since the time of bidding and which may be the result of any fluctuation in the base index price of diesel fuel.

No adjustments will be made for work performed after Substantial Completion, as defined in Subsection 105.19, has been achieved.

(C) Payment:

Price adjustments will be shown on the monthly progress estimate, but will not be included in the total cost of work for determination of progress or for extension of contract time.

(201CLGB, 10/18/10)

SECTION 201 - CLEARING AND GRUBBING:

201-3.02 Removal and Disposal of Materials: the second and third paragraphs of the Standard Specifications are revised to read:

In the disposal of all tree trunks, stumps, brush, limbs, roots, vegetation and other debris, the contractor shall comply with the requirements of Title 49, Chapter 3, of the Arizona Revised Statutes, and with the Rules and Regulations for Air Pollution Control, Title 18, Chapter 2, Article 6, adopted by the Arizona Department of Environmental Quality pursuant to the authority granted by the Arizona Administrative Code.

Burning will be permitted only after the contractor has obtained a permit from the Arizona Department of Environmental Quality and from any other Federal, State, County or City Agency that may be involved.

(202RMVL, 10/03/14)

SECTION 202 - REMOVAL OF STRUCTURES AND OBSTRUCTIONS:

202-3.07 Removal of Embankment Curb: the second paragraph of the Standard Specifications is revised to read:

Asphaltic concrete obtained from sources approved by the Engineer shall be used to fill and repair voids on the existing pavement surface that result from the removals.

202-3.09 Removal of Guardrail: the first paragraph of the Standard Specifications is revised to read:

All guardrail to be removed shall become the property of the contractor unless otherwise specified on the project plans. Guardrail removal shall include complete removal of posts, concrete foundations, and foundation tubes, and subsequent backfill of the remaining holes with moist soil in compacted lifts, as approved by the Engineer.

202-5 Basis of Payment: the first paragraph of the Standard Specifications is revised to read:

Payment for the accepted quantities of removal of structures and obstructions will be made by lump sum or by specific removal items or by a combination of both. Payment for removal of structures and obstructions not listed in the bidding schedule, but necessary to perform the construction operations designated on the project plans or specified in the Special Provisions shall be considered as included in the prices of contract items.

When saw cutting is not included as a contract pay item, full compensation for any saw cutting necessary to perform the construction operations designated on the plans shall be considered as included in the price of contract items.

(203QCEW, 07/15/05)

SECTION 203 EARTHWORK: of the Standard Specifications is modified to add:

203-2.02 Contractor Quality Control:

The contractor shall perform the quality control measures described in Subsection 106.04(C). At the weekly meeting, the contractor shall be prepared to explain and discuss how the following processes will be employed:

- (a) Backfill production, including crusher methods, pit extraction, and washing.
- (b) Stockpile management, including stacking methods, separation techniques, stockpile pad thickness, and segregation prevention.
- (c) Transporting and placing, including transport technique, lift thickness, processing and mixing technique, and compaction methods.
- (d) Excavation and transporting, including method of excavation and transporting methods.
- (e) Embankment, including method of mixing, compaction methods, unsuitable material control, waste site, and lift thickness.

The contractor shall obtain samples and perform the tests specified in the following table:

CONTRACTOR QUALITY CONTROL TESTING REQUIREMENTS				
TYPE OF	TEST	SAMPLING	MINIMUM TESTING	
TEST	METHOD	POINT	FREQUENCY	
Structural Backfill				
Gradation	ARIZ 201		1 per 500 CV	
PI	AASHTO T 89	Stockpile	1 per 500 CY per Source	
	AASHTO T 90		per Source	

Proctor	ARIZ 225			
Density	ARIZ 225 ARIZ 226	Stockpile	1 per Source	
Density	ARIZ 245	Stockpile	and as needed	
Field	711112 240			
Density	ARIZ 227			
Bonony	ARIZ 230		1 per 200 CV	
	ARIZ 232	In-place	1 per 200 CY,	
	ARIZ 235		minimum 1 per lift	
	ARIZ 246			
		Subgrade		
Gradation	ARIZ 201	J 3.		
DI	AASHTO T 89	Roadway	1 per Soil Type	
PI	AASHTO T 90			
Proctor	ARIZ 225			
Density	ARIZ 226	Roadway	1 per Soil Type	
	ARIZ 245			
Field	ARIZ 227			
Density	ARIZ 227 ARIZ 230			
	ARIZ 230 ARIZ 232	Roadway	1 per 1,000 feet	
	ARIZ 235	Noauway	i pei i,000 leet	
	ARIZ 246			
	711112 240			
		Embankment Less th	nan Five Feet	
Proctor	ARIZ 225			
Density	ARIZ 226	In-place	1 per Soil Type	
	ARIZ 245			
Field	ARIZ 227		!	
Density	ARIZ 230			
	ARIZ 232	In-place	1 per 1,000 feet	
	ARIZ 235	III place	1 per 1,000 leet	
	ARIZ 246			
	71112 2 10			
Embankment				
Proctor	ARIZ 225		_	
Density	ARIZ 226	In-place	1 per Soil Type	
	ARIZ 245			
Field	ARIZ 227			
Density	ARIZ 230			
	ARIZ 232	In-place	1 per 1,000 feet	
	ARIZ 235	III place	per lift	
	ARIZ 246			

Borrow Within Three Feet of Finished Subgrade Elevation			
Gradation	ARIZ 201		
PI	AASHTO T 89 AASHTO T 90	In-place	1 per 2,000 CY

(203ERWK, 03/23/11)

SECTION 203 EARTHWORK:

203-5.03(B)(4) Compaction of Backfill: the first paragraph of the Standard Specifications is revised to read:

Each layer of structure backfill material shall be compacted to at least 100 percent of the maximum density as determined in accordance with the requirements of the applicable test methods of the ADOT Materials Testing Manual, as directed and approved by the Engineer.

203-5.03(C) Geocomposite Wall Drain: the first sentence of the first paragraph of the Standard Specifications is revised to read:

Geocomposite wall drains shall be installed on the soil side of abutment walls, retaining walls, and culvert wing walls. If shown on the plans, geocomposite wall drains shall also be installed on the soil side of culvert sidewalls.

203-9.02 Materials: the last sentence of the Standard Specifications is revised to read:

Borrow placed within three feet of the finished subgrade elevation shall conform to the following requirement:

PC + $(2.83 \times PI)$ shall not exceed <u>76</u>,

where:

- PC = Percent of material passing the No. 200 sieve (determined in accordance with Arizona Test Method 201), and
- PI = Plasticity Index (determined in accordance with AASHTO T 90).

(303QCAB, 07/15/05)

SECTION 303 AGGREGATE SUBBASES AND AGGREGATE BASES: of the Standard Specifications is modified to add:

303-3.04 Contractor Quality Control:

The contractor shall perform the quality control measures described in Subsection 106.04(C). At the weekly meeting, the contractor shall be prepared to explain and discuss how the following processes will be employed:

- (a) Aggregate production, including crusher methods, pit extraction, and washing.
- (b) Stockpile management, including stacking methods, separation technique, stockpile pad thickness, and segregation prevention.
- (c) Transporting and placing, including transport technique, lift thickness, processing and mixing technique, and compaction methods.

The contractor shall obtain samples and perform the tests specified in the following table:

CONTRACTOR QUALITY CONTROL TESTING REQUIREMENTS			
TYPE OF	TEST	SAMPLING	MINIMUM TESTING
TEST	METHOD	POINT	FREQUENCY
	Aggregate E	Base Class 1, 2, or 3	
Fractured Coarse Aggregate Particles	ARIZ 212	Crusher belt or Stockpile	1 per 1,200 CY
Gradation	ARIZ 201	Cruchar halt	
PI	AASHTO T 89 AASHTO T 90	Crusher belt or Stockpile	1 per 600 CY
Proctor Density	ARIZ 225 ARIZ 226 ARIZ 245	Crusher belt or Stockpile	1 per Source and as needed
Field Density	ARIZ 227 ARIZ 230 ARIZ 232 ARIZ 235 ARIZ 246	Roadway	1 per 600 CY

Aggregate Subbase Class 4, 5, or 6			
Fractured Coarse Aggregate Particles (Class 4)	ARIZ 212	Crusher Belt or Stockpile	1 per 1,200 CY
Gradation PI	ARIZ 201 AASHTO T89 AASHTO T90	Crusher Belt or Stockpile	1 per 600 CY
Proctor Density	ARIZ 225 ARIZ 226 ARIZ 245	Crusher belt or Stockpile	1 per Source and as needed
Field Density	ARIZ 227 ARIZ 230 ARIZ 232 ARIZ 235 ARIZ 246	Roadway	1 per 600 CY

(403ACHP, 5/07/13)

SECTION 403 ASPHALTIC CONCRETE HOT PLANT REQUIREMENTS:

Requirements: the third paragraph of the Standard Specifications is revised to read:

The mineral admixture shall be added and thoroughly mixed with the mineral aggregate by means of a mechanical mixing device prior to the mineral aggregate and mineral admixture entering the dryer. For all asphaltic concrete mixes except ACFC (Specification Sections 407 and 411) and AR-ACFC (Specification Section 414), the moisture content of the combined mineral aggregate shall be a minimum of three percent by weight of the aggregate during the mixing process. For ACFC and AR-ACFC mixes, the mineral aggregate shall be wet with free moisture on the surface of the aggregate just prior to the mixing process. To ensure that adequate mixing water is available on the surface of the aggregate, the Engineer may require that the mineral aggregate for ACFC and AR-ACFC mixes have a moisture content of up to 1-1/2 percent above the combined water absorption.

Requirements: the twelfth paragraph of the Standard Specifications is revised to read:

The contractor shall provide daily documentation of the weight and proportion of each individual component (mineral aggregate, mineral admixture, and bituminous material) incorporated into the mix. In addition, when reclaimed asphaltic pavement (RAP) is

used, the contractor shall provide daily documentation of the weight, determined by a belt scale, and proportion of material from each individual RAP stockpile incorporated into the mix. The percent moisture content of the RAP material from each stockpile shall also be determined and provided daily by the contractor.

When Warm Mix Asphalt (WMA) technologies are used, the contractor shall provide the percent of water (for WMA water foaming processes) and/or the percent of WMA additive incorporated in the mix. The percent of each WMA technology shall be reported either by weight of total mix or by weight of total binder.

When incorporating WMA technologies, the hot plant shall be modified as required by the WMA technology manufacturer to introduce the WMA technology. Plant modifications may include additional plant instrumentation, the installation of asphalt binder foaming systems and/or WMA additive delivery systems, adjusting the plant burner and/or the mixing drum flights in order to operate at lower production temperatures, and/or reducing the production rate of WMA.

(404BITUM, 01/26/16)

SECTION 404 BITUMINOUS TREATMENTS:

Description: the first paragraph of the Standard Specifications is revised to read:

The work under this section shall consist of furnishing all materials and constructing or applying a single or multiple course bituminous treatment in accordance with the requirements of the specifications and in reasonably close conformity to the lines shown on the project plans or established by the Engineer.

404-2.02(A) General: the first paragraph of the Standard Specifications is revised to read:

The contractor shall provide a source of aggregate material in accordance with the requirements of Section 1001.

404-3.02(A) Distributor Truck: the second paragraph of the Standard Specifications is revised to read:

Prior to the spreading of bituminous material, all distributor trucks proposed for use shall have been tested for rate of transverse spread, in accordance with the requirements of Arizona Test Method 411, and certified within 12 months prior to the date of spreading in accordance with ADOT Materials Policy and Procedure Directive No. 14, "Testing and Certification of Bituminous Distributor Trucks". However, the Engineer may at any time require that each distributor truck be tested to determine the rate of the transverse spread.

404-3.12 Tack Coat: of the Standard Specifications is revised to read:

Tack coat shall be applied prior to placing a bituminous mixture on a primed surface, an existing bituminous surface, or an existing Portland cement concrete pavement surface. Tack coat shall also be applied between layers of bituminous mixtures. A light coat of bituminous material shall also be applied to edges or vertical surfaces against which a bituminous mixture is to be placed.

The contractor shall choose the bituminous material to be used for tack coat. The Engineer must approve the contractor's choice of bituminous material prior to its use.

The bituminous material used for tack coat shall conform to the requirements of Section 1005.

The rate of application for the specific usage will be specified by the Engineer. The following table shows approximate tack coat application rates:

Type of	Approximate Tack Coat Application Rates: Gallons / Square Yard		Payment
Bituminous Material	Prior to Placing ACFC or AR-ACFC	All Other Tack Coats	Factor
Emulsified Asphalt (Special Type) – See Note Below.	Not Allowed	0.12	0.7
Emulsified Asphalt (Other than Special Type)	0.08	0.08	1.0
Asphalt Cement	0.06 to 0.08	0.06 to 0.08	1.0

Note: Emulsified Asphalt (Special Type) shall consist of Type SS-1 or CSS-1 emulsified asphalt diluted with water to provide an asphalt content of not less than 26 percent.

If emulsified asphalt of any type is used, it shall have broken before the bituminous mixture is placed.

If emulsified asphalt of any type is held over night, it shall be reheated and agitated prior to further application.

The Engineer may either adjust the application rate or, except as specified below, eliminate the use of tack coat in any part of the work if, in the Engineer's judgment, the bituminous mixture to be placed will be effectively bonded to the underlying surface. For asphaltic concrete friction course, asphaltic concrete friction course (asphalt-rubber), or asphaltic concrete (asphalt-rubber), application of the tack coat immediately prior to placing such pavements shall not be eliminated, although the Engineer may adjust the application rate.

Tack coat shall be applied only as far in advance of the placement of the bituminous mixture as is necessary to obtain the proper condition of tackiness. In no event shall more tack coat be applied in one day than will be covered by the bituminous mixture during that same day.

404-3.13 Fog Coat: of the Standard Specifications is revised to read:

The type of bituminous material shall be <u>SS-1</u>. The material shall be diluted with one part water to one part bituminous material. The bituminous material shall be applied at the approximate rate of **0.08** gallons per square yard.

Blotter material shall be applied to the treated surface in one or more applications for a total application of approximately **2** pounds per square yard at a time specified by the Engineer and before opening to traffic.

Method of Measurement: the third paragraph of the Standard Specifications is revised to read:

Cover material, when specified, will be measured by the cubic yard. Cover material will be weighed, and the amount in tons of dry material will be converted to cubic yards. The weight of all moisture contained in the cover material will be deducted prior to the conversion of the weight in tons to the volume in cubic yards. The dry weight per cubic yard will be determined in accordance with the requirements of AASHTO T 19 (Shoveling Procedure).

404-5 Basis of Payment: the last sentence of the first paragraph of the Standard Specifications is revised to read:

Adjustments will be made in accordance with Section 1005.

(404BIMAT, 01/26/16)

SECTION 404 BITUMINOUS TREATMENTS:

404-5 Basis of Payment: of the Standard Specifications is modified to add:

The term "bituminous material" as used herein shall include asphalt cement, liquid asphalt, and emulsified asphalt.

The contract unit price for each item of bituminous material will be considered to include all costs for furnishing, hauling, handling, spreading, and mixing of the material as required, including the "initial cost" of bituminous material, but excluding any difference in the cost of bituminous material that occurs between the date of bid opening and the date that the material is used on the project.

A cost for bituminous material will be determined monthly by the Department based on the selling prices of asphalt cement published by the Asphalt Weekly Monitor, a publication of Poten & Partners, Inc. The cost will be the arithmetic average of the high and low selling prices for asphalt cement shown in the previous four reports for the Arizona/Utah and Southern California regions.

This cost will be deemed the "initial cost" (IC) for bituminous material for projects on which bids are opened during the following month. This cost will also be deemed the "current price" (CP) for bituminous material for the following month for projects in construction.

This value will be effective as of the last Wednesday of each month, and will be posted on the ADOT Contracts and Specifications Section website, on or shortly after the last Wednesday of month.

For each item of bituminous material for which there is a specific pay item, and for the bituminous material used in Asphaltic Concrete (Miscellaneous Structural), an adjustment will be made as follows for each month that a quantity of bituminous material was used on the project.

The "initial cost" (IC) for the month in which the project was bid will be compared with the "current price" (CP) as specified above for the appropriate current month. The "current price" (CP) will be as posted on the Department's website on the last Wednesday of each month, and will be used to adjust costs for bituminous material incorporated into the job during the following month (for example; bituminous material used in May will be adjusted, as specified herein, based on the "current price" (CP) for May as posted on the last Wednesday of April). Any difference in price between these two values will be applied to the quantity of eligible bituminous material incorporated into the work.

Determination of the eligible quantities of bituminous material will be based on contractor-furnished invoices, except as modified below.

The tons of emulsified products to which the adjustment will be applicable will be the tons of the emulsified asphalt prior to dilution.

Adjustments in compensation for emulsified asphalts will be made at 60 percent of either the increase or decrease.

The tons of Bituminous Material (Asphalt-Rubber) to which the adjustment will be applicable will be 0.80 multiplied times the total quantity of the item used. The adjustment will not apply to the 20 percent of the material which constitutes the crumb rubber additive.

The tons of bituminous material incorporated in Asphaltic Concrete (Miscellaneous Structural) or Asphaltic Concrete (Miscellaneous Structural-Special Mix) to which an adjustment will be applicable shall be as follows:

- (1) For mixes without reclaimed asphalt pavement (RAP), the adjustment will be equal to five percent of the quantity, measured in tons, of asphaltic concrete placed, regardless of the actual percentage of bituminous material incorporated into the mix.
- (2) For mixes with reclaimed asphalt pavement (RAP), the adjustment will be equal to four percent of the quantity, measured in tons, of asphaltic concrete placed, regardless of the actual percentage of bituminous material incorporated into the mix.
- (3) If the quantity of asphaltic concrete is measured by volume, the supplemental agreement establishing the method of measurement will specify the manner in which the tons of bituminous material eligible for the adjustment is determined.

The tons of bituminous materials which are paid for on the basis of testing by nuclear asphalt content gauge, ignition furnace, or other approved methods to which the adjustment will be applicable, are the tons which have been incorporated into the mixture.

When reclaimed asphalt pavement (RAP) is used in asphaltic concrete, only the virgin asphalt cement will be subject to a bituminous material price adjustment. RAP binder is not subject to a price adjustment.

No additional compensation will be made for any additional or increased charges, costs, expenses, taxes, etc., which the contractor may have incurred since the time of bidding and which may be the result of any increase in the "initial cost" of bituminous material.

Adjustment in unit prices of items governed by this provision will be made in the next regular monthly progress payment following actual use or application of the bituminous material.

Any adjustment in compensation made for bituminous material incorporated into the work after the expiration of the specified completion time set forth in the contract, or as may be extended in accordance with the provisions of Subsection 108.08, will be on the basis of the price of bituminous material shown on the Department's website and applicable for the date of the expiration of the specified completion time as hereinbefore specified.

(409AGGR, 01/26/16)

SECTION 409 ASPHALTIC CONCRETE (MISCELLANEOUS STRUCTURAL): the

title of the Standard Specifications is revised to read:

SECTION 409 ASPHALTIC CONCRETE (MISCELLANEOUS STRUCTURAL-SPECIAL MIX):

409-1 Description: of the Standard Specifications is revised to read:

The work under this section shall consist of constructing Asphaltic Concrete (Miscellaneous Structural-Special Mix), hereinafter asphaltic concrete, by furnishing all materials, mixing at a plant, hauling and placing a mixture of aggregate materials, reclaimed asphalt pavement (RAP) if used, mineral admixture, and bituminous material (asphalt cement) to form a pavement course or to be used for other specified purposes, in accordance with the details shown on the project plans and the requirements of the specifications, and as directed by the Engineer.

The contractor shall acquire and make all arrangements for a source or sources of material, furnish a mix design which will meet the design criteria specified hereinafter, and provide all the equipment, materials, and labor necessary to complete the work.

409-2 Materials: of the Standard Specifications is modified to add:

The bidding schedule quantity of asphaltic concrete is based on an estimated unit weight of **147** pounds per cubic foot.

409-2.01 Mineral Aggregate: of the Standard Specifications is revised to read:

Mineral aggregate shall conform to the following requirements when tested in accordance with the applicable test methods.

Mineral Aggregate Characteristics	Test Method	Requirement
Combined Bulk Oven Dry Specific Gravity	Arizona Test Method 251	2.350 - 2.850
Combined Water Absorption	Arizona Test Method 251	0 - 2.5%
Abrasion	AASHTO T 96	100 Rev., Max 9% 500 Rev., Max 40%
Sand Equivalent	AASHTO T 176 (After thoroughly sieving the sample, no additional cleaning of the fines from the plus No. 4 material is required.)	Minimum 55

Fractured Coarse Aggregate Particles	Arizona Test Method 212	Minimum 85% with at least two fractured faces and minimum 92% with at least one fractured face (plus No. 4 material)
Uncompacted Void Content	Arizona Test Method 247	Minimum 45.0%
Carbonates (1)	Arizona Test Method 238	Maximum 20%

- (1): Testing for carbonates only applies if either of the following conditions exist:
 - (a) The asphaltic concrete is the designed final pavement surface normally used by traffic.
 - (b) The asphaltic concrete, temporary or otherwise, will be subject to traffic for more than 60 days.

The gradation will be determined in accordance with Arizona Test Method 201, and shall conform to the requirements given below.

Mix Design Grading Limits		
Sieve Size	Percent Passing	
Sieve Size	Without Admix.	With Admix.
1 Inch	100	100
3/4 Inch	90 – 100	90 - 100
3/8 Inch	62 – 77	62 - 77
No. 8	37 – 46	38 -47
No. 40	10 – 18	11 - 19
No. 200	1.5 - 4.5	2.5 - 6.0

Fine mineral aggregate shall be obtained from crushed gravel or crushed rock. All uncrushed material passing the No. 4 sieve shall be removed prior to the crushing, screening, and washing operations necessary to produce the specified gradation. The contractor shall notify the Engineer a minimum of 48 hours in advance of crushing the material to be used as mineral aggregate, so all crushing operations can be inspected. Existing stockpile material which has not been inspected during crushing will not be permitted for use unless the contractor is able to document to the Engineer's satisfaction that the mineral aggregate has been crushed. Any material inspected by the Department as crushed material for the project shall be separated from the contractor's other stockpiles and reserved for use throughout the project duration.

The contractor may blend uncrushed fine aggregate up to a maximum of 15 percent of the total aggregate, provided that the composite of uncrushed fine aggregate and crushed fine aggregate meets the requirement for uncompacted void content. The uncrushed fine aggregate shall be 100 percent passing the 1/4 inch and not contain more than 4.0 percent passing the No. 200 sieve. Should the contractor modify the method of producing either the uncrushed or crushed fine aggregate, the Engineer shall be immediately notified and the materials sampled and tested for determination of uncompacted void content.

409-2.02 Bituminous Material: the first paragraph of the Standard Specifications is revised to read:

Asphalt cement shall be a performance grade (PG) asphalt binder, conforming to the requirements of Section 1005. The type of asphalt binder shall be PG 76-16.

Mineral Admixture: the last two paragraphs of the Standard Specifications are revised to read:

The mineral admixture content shall be 2.0 percent, by weight, of the mineral aggregate. However, a minimum of 1.0 percent mineral admixture may be used if the contractor submits test information showing a lowered percentage of mineral admixture produces mix design results for Index of Retained Strength of at least 60 percent (70 percent if the average elevation of the project is above 3,500 feet) and a Minimum Wet Strength of 150 psi when tested in accordance with Arizona Test Method 802.

The certification and acceptance of Portland cement, blended hydraulic cement, and hydrated lime shall be in accordance with ADOT Materials Policy and Procedure Directive No. 13, "Certification and Acceptance of Hydraulic Cement, Fly Ash, Natural Pozzolan, Silica Fume, and Lime".

Mix Design: the third and fourth paragraphs of the Standard Specifications are revised to read:

The mix design shall be prepared by or under the direct supervision of a professional engineer experienced in the development of mix designs and mix design testing. Reclaimed asphalt pavement (RAP) may be used in the mixture if properly designed per Arizona Test Method 833; however, RAP will not be allowed in the mixture when asphalt cement type PG 76-22 TR+ or PG 70-22 TR+ is specified in Subsection 409-2.02. Limits for the usage of RAP shall be in accordance with ADOT Materials Policy and Procedure Directive No. 20, "Guidance on the Use of Reclaimed Asphalt Pavement (RAP) in Asphaltic Concrete". The mix design engineer shall meet the requirements given in ADOT Materials Policy and Procedure Directive No. 4, "Asphaltic Concrete Mix Design Proposals and Submittals". The mix design shall be provided in a format that clearly indicates all the mix design requirements and shall be sealed, signed, and dated by the mix design engineer.

The mix design shall be prepared by a mix design laboratory that has met the requirements of ADOT Materials Policy and Procedure Directive No. 19, "ADOT System for the Evaluation of Testing Laboratories".

If approved by the Engineer, as an alternative to meeting the mix design requirements specified herein, a mix design meeting the requirements of the specifications for a Section 416 Asphaltic Concrete (End Product) (3/4 inch Special Mix), Section 417 Asphaltic Concrete (SHRP) (End Product) (1/2 inch Mix), or Section 417 Asphaltic Concrete (SHRP) (End Product) (3/4 inch Mix) may be substituted for use. The type of asphalt binder used in the alternative mix design must be the same as that specified in Subsection 409-2.02. The alternative mix design may include reclaimed asphalt pavement (RAP) if properly designed per Arizona Test Method 833. If a mix design meeting the requirements of Section 417 is used, the number of gyrations for N-design used in the alternative mix design must be at least that which would be specified at the location where the Asphaltic Concrete (Miscellaneous Structural-Special Mix) is to be placed. The lift thickness for the alternative mix design shall conform to the following table.

Alternative Mix Design	Minimum Lift Thickness
Section 416 (3/4 inch Special Mix)	2 inches
Section 417 (1/2 inch mix)	2 inches
Section 417 (3/4 inch mix)	2-1/2 inches

The contractor may propose the use of a mix design that has been developed for a previous project. The proposed mix design shall meet the requirements of these specifications. The contractor shall provide evidence that the type and source of bituminous material, the type of mineral admixture, and the source and methods of producing mineral aggregate, and RAP material if applicable, have not changed since the formulation of the previous mix design. The contractor shall also provide current test results for all specified characteristics of the mineral aggregate, and RAP material if applicable, proposed for use. The Engineer will determine if the previously used mix design is suitable for the intended use and if the previous use of the mix design was satisfactory to the Department. The Engineer will either approve or disapprove the proposed mix design. Should the Engineer disapprove the use of the previously used mix design, the contractor shall prepare and submit a new mix design proposal in accordance with the requirements of these specifications.

A previously used mix design older than two years from the date it was formulated, sealed, signed, and dated shall not be allowed for use. Once approved for use on a project, a previously used mix design may be used for the duration of that project.

409-2.04 Mix Design: the last three paragraphs of the Standard Specifications are revised to read:

A copy of the mix design and representative samples of the mineral aggregate, mineral admixture, and asphalt cement used in the mix design shall be submitted to the Engineer for calibration of the ignition furnace, and for the determination of sand equivalent, fractured coarse aggregate particles, and uncompacted void content. The Engineer shall witness the sampling of the mineral aggregate. The mix design and

samples shall be submitted to the Engineer at least five working days prior to the start of asphaltic concrete production.

The sand equivalent, fractured coarse aggregate particles, and uncompacted void content shall meet the requirements specified in Subsection 409-2.01. Additional testing of the uncrushed and crushed fine aggregate for uncompacted void content will be required if the method of producing either fine aggregate is modified.

If the mineral aggregate fails to meet the requirements specified herein, asphaltic concrete production shall not commence, and the contractor shall either submit a revised mix design which is representative of the materials produced or correct the deficiencies in the aggregate stockpiles.

The mix design shall meet the following criteria when tested in accordance with the requirements of the following test methods:

Criteria	Requirement	Arizona Test Method
1. Voids in Mineral Aggregate: %, Range	15.0 – 18.0	(See Note)
2. Effective Voids: %, Range	5.3 – 5.7	(See Note)
3. Absorbed Asphalt: %, Range	0 – 1.0	(See Note)
Note: For mixes without RAP, Arizona T RAP, Arizona Test Method 833.	est Method 815.	For mixes with

409-2.05 Sampling and Testing: of the Standard Specifications is revised to read:

Sampling and testing the materials and mixture for quality control purposes shall be the contractor's responsibility. The contractor shall perform sufficient testing to assure that mineral aggregate and asphaltic concrete are produced which meet all specified requirements.

For acceptance purposes, samples of the asphaltic concrete shall be taken by the contractor, under the observation of the Engineer, at random locations designated by the Engineer. A minimum of one sample shall be taken for each 500 tons of asphaltic concrete. Samples shall be taken in accordance with the requirements of Section 2 or Section 3 of Arizona Test Method 104. The Engineer will immediately take custody of the samples. The material will be tested by the Engineer for the following properties:

Test Property	Test Method	
Asphalt Cement Content	Arizona Test Method 427 (428 for RAP mixes) (See Note)	
Gradation		
Marshall Density	Arizona Test Method 410	
Maximum Theoretical Density	Arizona Test Method 417	

Effective Voids	Arizona Test Method 424	
Note: A new calibration of the ignition furnace shall be performed for each		
mix design, and at any other time the Engineer directs.		

409-3.03 Acceptance: of the Standard Specifications is revised to read:

Asphaltic concrete will be accepted complete in place unless the result of any test varies from the contractor's mix design target value (TV) as follows:

Test Property	Allowable Variation from Target Value	
Gradation (Sieve sizes)		
3/8 inch	TV -10.0	TV + 10.0
No. 8	TV – 8.0	TV + 8.0
No. 40	TV – 6.0	TV + 6.0
No. 200	TV – 2.5	TV + 2.5
Asphalt Cement Content	TV – 0.60	TV + 0.70
Effective Voids	TV -2.5	TV + 2.0

Within 15 days after receiving notice of any failing test result(s), the contractor may submit a written proposal to accept the material represented by the failing test result(s), in place, at a reduction in cost. If the failing test result(s) are only on asphalt cement content and/or effective voids, the reduction in cost will be \$5.00 per ton. If the failing test result(s) are only on gradation, the reduction in cost will be \$3.00 per ton. If the failing test result(s) are on asphalt cement content and/or effective voids, and also on gradation, the reduction in cost will be \$5.00 per ton. The proposal shall contain an engineering analysis of the anticipated performance of the asphaltic concrete if left in place. The engineering analysis shall also detail any proposed corrective action, and the anticipated effect of such corrective action on the performance. The engineering analysis shall be performed by an independent professional engineer, who is not an employee of the contractor or materials supplier, experienced in asphaltic concrete testing and the development of asphaltic concrete mix designs.

Within three working days, the Engineer will determine whether or not to accept the contractor's proposal. If the proposal is accepted, the asphaltic concrete shall remain in place, at a reduction in cost per ton, as described above, and any necessary corrective action shall be performed at no additional cost to the Department. If the proposal is not accepted, the asphaltic concrete shall be removed at no additional cost to the Department and replaced with asphaltic concrete meeting the requirements of these specifications.

If the asphaltic concrete, represented by failing test results, is used as temporary pavement which will be removed prior to, or after, the completion of construction, the Engineer reserves the right to waive the engineering analysis and accept the material in place, at a cost reduction described above, provided the temporary pavement maintains the functionality of the intended use for the duration of the project.

409-5.02 Reduction for Noncompliance: of the Standard Specifications is revised to read:

A reduction in payment to the contractor for asphaltic concrete will be made for quantities of asphalt cement (bituminous material) that do not meet the requirements of Section 1005 as determined by corresponding test results. Adjustments in payment will be made in accordance with the requirements of Table 1005-1 and the following formula:

R = (100 - P)
$$x \left[\frac{(CP) x T}{100} \right]$$

Where:

R = Amount of Reduction in Payment (dollars)

T = Quantity of asphalt cement in failure (tons, rounded to nearest tenth)

P = Percent of Contract Unit Price allowed (Table 1005-1)

CP = Current Price for asphalt cement (bituminous material), as determined by the Department, for the month in which a deficiency was noted. This value will be posted on the ADOT Contracts and Specifications Section website, on or shortly after the last Wednesday of each month.

SECTION 601 CONCRETE STRUCTURES:

Design and Drawings: the second to last paragraph of the Standard Specifications is revised to read:

Modifications of girders to support falsework and forming will not be allowed except as approved by the Engineer. This includes connections of any type in girder webs and flanges to support deck forming. Through-holes of any type in girder flanges will not be permitted. When modification of girders to support the deck falsework and forming has been approved by the Engineer, shop drawings for both the girders and the falsework and forming shall be submitted concurrently so that the review and approval of the drawings can be coordinated.

601-3.05(D) Finishing Bridge Deck: of the Standard Specifications is revised to read:

(1) General:

Bridge decks exposed directly to traffic shall be grooved or tined as specified in Subsection 601-3.05(D)(2).

The finishing operation shall be completed before the water sheen disappears. The deck surface shall be finished to a smooth floated surface, free of mortar ridges, hollows, and any other projections. Water shall not be applied to the deck surface at any time during floating or finishing except that a fine fog mist may be applied as approved by the Engineer.

Fogging equipment shall be capable of applying water to the concrete in form of a fine fog mist in sufficient quantity to curb the effects of rapid evaporation of mixing water from the concrete. The fine fog mist shall be applied at a distance not to exceed 12 inches from the surface. Application by brushes or any other method that concentrates water will not be permitted.

Excess concrete, mortar, or paste produced by the finishing process shall not be discarded into areas of the bridge deck that will be covered by sidewalks, medians, curbs, or parapets, or otherwise incorporated into the work, but shall be removed and disposed of properly.

The finished surface of the concrete shall be tested with a 10 foot straightedge placed on the deck surface. For deck surfaces exposed directly to traffic, the surface plane shall not vary by more than 1/8 inch, as measured from the bottom of the straightedge.

Deck surface areas tested during the plastic state that do not meet the smoothness criteria specified above shall be corrected immediately, refinished, and retested. All corrected areas shall be textured to match the finish of the surrounding deck surface.

Should the deck surface require additional corrections or repair after the concrete has cured, as determined by the Engineer, such work shall be in accordance with Subsection 105.04. If the bridge deck corrections require mechanical grinding, all corrected areas shall be re-textured with sawed grooves to match the finish of the surrounding deck surface. After such corrective grinding and re-grooving is completed, the minimum remaining cover over the reinforcing steel shall be not less than 2 1/4 inches.

(2) Grooving and Tining:

(a) General Requirements:

Unless longitudinal grooving is specified on the plans, the contractor shall texture the bridge deck, approach slab, and moment slab with transverse grooves.

Grooves shall be placed with tine brooming while the concrete is still plastic; however, if an item for Bridge Deck Texturing (Sawed Grooves) is included in the bidding schedule, the bridge deck, approach slab, and moment slab shall be textured with sawed grooves after the concrete has been cured.

A uniform textured surface of grooves shall be installed for the entire length of the bridge deck, approach slabs, and anchor slabs, except for those areas occupied by devices installed on the deck.

Closure pours in the bridge deck and abutment shall be finished to match the finish of the prefabricated interior and exterior deck units.

(b) Tine Brooming:

Tine broom texturing shall occur after the Engineer has accepted the smoothness of the finished surface, and during the plastic concrete state, but prior to the curing process.

The tined grooves shall terminate at 12 inches \pm 3 inches from the face of curbs, bridge rails or median dividers along each edge of the bridge deck surface. Texturing shall be stopped 9 inches to 12 inches from any devices installed on the bridge deck, including scuppers and expansion devices, whether perpendicular to the tined grooves or skewed.

The apparatus producing the texture grooves in the plastic concrete shall be mechanically operated from an independent self-propelled bridge. The bridge shall be used for texturing only, and shall be supported on the same steel rails used for the screed equipment. The tine brooming equipment shall be capable of producing grooves which meet the dimensional requirements specified in Subsection 601-4.01.

The timing of the texture operation in the plastic concrete is critical. The texturing shall be completed before the surface is torn or unduly roughened by the texturing operation. Grooves that close following the texturing will not be permitted.

Hand tine brooms shall be provided and available at the job site at all times when texturing plastic concrete.

(c) Sawed Grooves:

(1) General:

Sawed groove texturing shall occur after the Engineer has accepted the finished surface, and after the concrete has cured for at least seven days, but before the roadway is opened to traffic. Grooving shall occur prior to the application of any concrete sealer if a sealer is specified in the contract documents.

A self-propelled texturing machine built for grooving of concrete surfaces shall be used for making the sawed grooves. The saw grooving equipment shall be capable of producing grooves which meet the dimensional requirements specified in Subsection 601-4.01.

Sawed groove texturing shall terminate at 12 inches \pm 3 inches from the face of curbs, bridge rails or median dividers along each edge of the bridge deck surface. Texturing

shall be stopped 9 inches to 12 inches from any devices installed on the bridge deck, such as scuppers and expansion devices that are perpendicular to the grooves.

For skewed expansion devices on the bridge deck, the direction of the grooves as specified above shall not be altered, and texturing shall terminate no closer than six inches nor farther than four feet from the joint armor. The maximum gap in texturing, from one side to other of skewed expansion devices, shall not exceed five feet.

Overlapping of grooves by succeeding passes will not be permitted.

(2) Equipment:

The self-propelled texturing machine shall have diamond-tipped circular saw blades mounted on a multi-blade arbor, and shall have a depth control device that detects variations in the deck surface and adjusts the cutting head height to maintain the specified depth of the groove. The texture machine shall also include devices to control alignment. Single blade equipment may be authorized by the Engineer where multi-blade assemblies are not capable of sawing to within one foot of obstructions. Flailing or impact type grooving equipment shall not be used.

The grooving equipment shall be equipped with vacuum slurry pickup equipment which shall continuously pick up water and sawing dust, and pump the slurry to a collection tank.

(3) Construction:

The contractor shall submit a plan detailing the proposed layout of the texturing to the Engineer for approval at least seven days prior to the grooving operations. Spacing dimensions at the starting and ending point of each pass shall be noted. A description of the saw cutting equipment shall be included.

Prior to grooving operations, the contractor shall provide two gauges, designed for verification of groove depth, to the Engineer for approval. The gauges shall be accompanied by the manufacturer's instructions for their use. During grooving operations the contractor shall check the groove dimensions, under the observation of the Engineer, at random locations. If the minimum groove depth has not been achieved, the grooving operation shall stop and the necessary adjustments shall be made.

At the beginning of each work shift, the contractor shall furnish a full complement of saw blades for each texturing machine that are capable of cutting grooves of the specified width, depth, and spacing.

If during the work a single grooving blade on a machine becomes incapable of cutting a groove, the contractor shall continue work for the remainder of the work shift. The contractor will not be required to cut the groove omitted resulting from the failed blade.

If two or more grooving blades on a machine become incapable of cutting grooves, the contractor shall cease operating the machine until it is repaired.

The contractor shall continuously remove all slurry from the equipment throughout the grooving operations with a vacuum pickup, and shall dispose of the slurry at an approved off-site location, and in accordance with applicable laws and ordinances for disposal. All textured areas shall be flushed with clear water as soon as possible to remove any slurry material not collected by the vacuum pickup. Flushing shall be continued until all surfaces are clean and accepted by the Engineer.

The contractor shall repair all damage to the expansion devices caused by the grooving operation in a manner satisfactory to the Engineer. If the Engineer determines that the expansion device cannot be repaired in a manner which will allow proper functioning of the system, the contractor shall replace the device at no additional cost to the Department. The replacement shall be a new expansion device equal in all respects to the expansion device being replaced.

Damage to any other portion of the bridge deck, or to anything attached or embedded in the bridge deck, that is attributable to the contractor's operations shall be repaired in a manner satisfactory to the Engineer at no additional cost to the Department.

- **Supporting, Handling, and Transporting Precast Concrete Items:** the title and text of the Standard Specifications are revised to read:
- 601-3.07 Supporting, Handling, Transporting, and Erecting Precast Concrete Items:

(A) General:

Precast members for major structures shall be handled or supported at or near the final bearing points for storage.

Precast items shall be supported during transporting in a manner that will allow reasonable conformity to the proper bearing points. At all times, the items shall be handled or supported securely in an upright position.

Items that have been damaged in shipment will be rejected at the point of delivery.

Lifting devices shall not project above the surface of the item after placement unless they will be embedded in a subsequent concrete pour, will have a minimum concrete cover of two inches, and will not interfere with the placement of reinforcing steel or concrete.

(B) Bridge Girder Erection:

Girders shall be placed accurately on bearings to avoid creating eccentricities capable of initiating imbalance.

Girders with shapes that exceed a height to width ratio of two shall be temporarily braced. The girder width shall be determined from the outside dimension of the bottom flange.

The contractor shall secure such girders in position on the structure with temporary lateral bracing to resist loads as specified in the AASHTO Guide Design Specifications for Bridge Temporary Works. Lateral bracing shall be designed to allow for girder temperature movements. The bracing shall be placed prior to the release of the erection equipment from each girder.

Prior to erection of any girders, the contractor shall provide a lateral bracing plan, prepared and sealed by a professional engineer registered in the State of Arizona, for the Engineer's review. Such bracing plan shall be included with the working drawings specified in Subsection 105.03, and shall include supporting calculations. A deck unit pre-erection meeting will be scheduled following the review and prior to erection of any girders. All parties involved in the installation shall be represented, and no deck units shall be placed until the plan has been approved.

Temporary bracing shall remain in place until after permanent concrete diaphragms are installed at the bents, or the girder is integrated with a permanent feature that restricts the girder's lateral movement.

Surface Texture: of the Standard Specifications is revised to read:

The grooves for decks exposed directly to traffic shall be rectangular in shape and shall be 1/8 inch \pm 1/32 inch deep by 1/8 inch \pm 1/32 inch wide. Spacing of the grooves shall be 3/4 inches \pm 1/8 inch center to center. The textured groove depth will be measured in accordance with the requirements of Arizona Test Method 310.

Method of Measurement: the last paragraph of the Standard Specifications is revised to read:

No measurement or direct payment will be made for texturing of the bridge deck and approach and moment slabs, the cost being considered as included in contract items.

No measurement or direct payment will be made for the temporary bracing of erected girders, or for preparation of the girder bracing plan, the costs being considered as included in contract items.

SECTION 609 DRILLED SHAFT FOUNDATIONS:

609-3.05 Integrity Testing: of the ADOT Standard Specifications is revised to read:

(A) General:

Whether completed by wet or dry excavation method, or a temporary or permanent casing method, each drilled shaft foundation completed shall be inspected by means of a cross-hole sonic logging survey and a gamma-gamma logging survey. The drilled shaft Contractor shall furnish and install 2-inch internal diameter Schedule 80 PVC pipes for the surveys. The minimum number of inspection tubes shall be equal to the shaft diameter measured in feet, and rounded-up to the next whole integer, but not less than four, or as specified in the plans. The inspection tubes shall be approximately uniformly distributed along the outside circumference of the reinforcing steel cage. The pipes shall be joined to provide a clean, watertight, and unobstructed opening as specified in Subsection 609-3.05(B). The contractor shall be responsible for ensuring that the tubes remain undamaged during installation and testing. Remedial measures and any repairs due to damaged tubes shall be implemented at the contractor's cost. If testing cannot be performed because of blockage of the tubes, the Contractor shall core drill or otherwise determine the extent of any potential anomalies in the concrete, as approved by the Engineer, at no additional cost to the Department.

Cross-hole sonic log testing and gamma-gamma log testing shall be performed by a qualified subcontractor selected by the Contractor and approved by the Engineer. The subcontractor shall provide the equipment meeting the minimum requirements listed herein and shall have at least one year experience in cross-hole sonic logging survey and gamma-gamma logging survey evaluation. The subcontractor performing the gamma-gamma logging shall provide proof that it is licensed to possess and use radioactive material in accordance with the Arizona Radiation Regulatory Agency. Recorded measurements shall be interpreted and the required reports shall be prepared and sealed by a licensed professional engineer, registered in the State of Arizona, with at least three years of experience in cross-hole sonic logging survey and gammagamma logging survey evaluation. Resumes of proposed personnel shall be submitted to the Engineer for approval at least four weeks prior to commencement of work.

Integrity testing shall be performed no sooner than 48 hours after placement of the concrete. Cross-hole sonic logging tests shall be completed within four days after concrete placement, and gamma-gamma tests shall be completed within seven days of concrete placement.

The cross-hole sonic logging survey and the gamma-gamma survey requirements shall be as specified in Subsection 609-3.05(B). Inspection reports containing the acquired raw data, and evaluation reports, shall be provided as specified in Subsection 609-3.05(B). All reports shall be provided to the Engineer within three days of test completion.

If the testing indicates the presence of anomalies, as defined herein, or the Engineer determines that construction defects may have occurred, the Contractor shall conduct

remedial testing and make repairs, as specified in Subsection 609-3.05(B)(4), at no additional cost to the Department.

Concrete volumetric charts shall be completed for every drilled shaft. A copy shall be delivered to the Engineer within three days of the completion of the associated drilled shaft.

After all inspection has been completed and a given shaft has been accepted, all holes and test pipes in the accepted shaft shall be filled with an approved grout from the bottom up.

(B) Testing Requirements:

(1) General:

The inspection tubes shall have a round, regular, internal diameter free of defects or obstructions, including at any pipe joints, in order to permit the free, unobstructed passage of source and receiver probes from top to bottom. The tubes shall be watertight and free from corrosion, with clean internal and external faces, to ensure passage of the probes and to ensure a good bond between the concrete and the tubes. Standard glue-on PVC couplings shall be used. No compression, rubber, or clamp fittings will be allowed. Care shall be taken during reinforcement installation operations to not damage the tubes or break the fasteners of the tubes. Before placement of concrete, pipes shall be checked to ensure they are free from blockages, bends, crimps or other impediments to the free passage of the testing probes. The tubes' exterior surfaces shall be roughened by abrasion prior to installation to ensure a good bond between the tube surface and surrounding concrete.

Each pipe shall be fitted with a watertight shoe on the bottom and a removable cap on the top. The bottom cap of each tube shall be adequately secured such that it can withstand the hydrostatic pressure for the full depth of the shaft without water leakage. The pipes shall be securely attached to the exterior of the reinforcement cage in a straight line, and in a regular, symmetrical pattern. The Contractor shall submit placement drawings for the testing tubes with the shop drawings for the shaft reinforcement for Engineer review and approval prior to fabrication of the shaft reinforcing cage. The tubes shall be adequately secured to the reinforcing cage such that the tubes stay in position during placement of the rebar cage and concrete placement. At a minimum, the tubes shall be securely fastened to the reinforcing cage at least every 10 feet vertically. The tubes shall be as near to vertical and parallel as possible. Plastic roller centralizers shall be used to provide a minimum 6-inch clearance (for concrete cover). Centralizers shall be placed on the cage so that the cage is centered in the hole. Dobies (wood or concrete) or bent rebar shall not be used as centralizers.

The tubes shall extend from one-half foot above the as-drilled bottom of the shaft to at least four feet above the shaft top, or approximately two feet above the top of the rebar cage if above the ground. The bottom of the cage and/or testing tubes shall be adjusted to ensure that the bottom of the testing tubes are not more than six (6) inches above the

as-drilled and cleaned bottom of shaft. Failure to place test tubes in the designated area, contractor shall be required to core drill every test tubes to the designated area at sole expense of the contractor. Drilled cores with depth measurements shall be collected and made available to the Engineer and designer of record (Structural and Geotechnical) for inspection in three (3) days. Under no circumstance shall the tubes be allowed to rest on the bottom of the drilled excavation. If lowering the cage with the tubes is necessary to meet the requirement of the location of the bottom of the tubes with respect to the as-drilled bottom of shaft, then the Contractor shall be responsible for appropriate adjustment of the top of the cage or other reinforcing adjustments to meet structural requirements as approved by the Engineer and at the sole expense of the Contractor. If the shaft top is subsurface, the tubes shall extend at least two feet above the ground surface. Any joints required to achieve full length tubes shall be made watertight. Care shall be taken to not damage the tubes during reinforcement installation operations in the drilled shaft hole.

The tube tops shall be bare clean pipe (no pipe joints), level cut, and capped to keep debris out of the tubes. If the rebar cage extends above the top of the tubes, the circular or spiral tie-raps shall temporarily be cleared away from one foot below the tube top to approximately three feet above. After placement of the reinforcement cage, the tubes shall be filled with clean water as soon as possible, immediately before or after concrete placement, but not later than one hour after placement. Care shall be exercised in the removal of caps or plugs from the pipes after installation so as to not apply excess torque, hammering, or other stresses which could break the bond between the tubes and the concrete.

Before the start of testing, the Contractor shall:

- Run a 1.5" diameter six-foot long rigid cylinder through the complete length of each access tube to check for tube blockage.
- Clean the top of the shaft. The shaft top shall serve as the reference zero depth for all cross-hole sonic and gamma-gamma testing. Therefore, the shaft top must be level and, if mud covered, be cleaned before testing.
- Provide proper access to the shafts so that the testing subcontractor can park their logging truck within two to three feet of each access tube.
- Provide any special safety equipment required.
- Make sure the access tubes extend at least four feet above the top of the concrete and are capped and filled with water all the way to the top.
- Make sure each access tube is bare (no pipe joints) clean pipe (grind edges and concrete residue), level cut, and capped.
- Provide an independent and stable source of 110 Volt, 1000 Watt power.
- Using a permanent pen marker, mark each access tube with the shaft designation and tube number. For example, P2S3-T4 denotes Pier 2 Shaft 3 Tube 4. By definition, Tube 1 is the northernmost tube, with other tubes referenced in a clockwise direction from Tube 1. Tube 1 shall also be marked in the field with paint.

The Contractor shall also provide documentation that the testing equipment has been calibrated and is functioning properly.

(2) Requirements for Cross-hole Sonic Logging (CSL) Tests:

The minimum equipment requirements for cross-hole sonic logging shall be as follows:

- (a) The ultrasonic source and receiver probes shall be capable of producing records with good signal amplitude and energy through uniform, good quality concrete. The probes shall be of a diameter and have cabling such that they descend freely through the two-inch internal diameter Schedule 80 PVC pipe for the full depth of the shafts shown on the plans. Probes shall allow a generated or detected pulse within four inches of the bottom of the access tubes, and the transmitter probe shall generate an ultrasonic pulse with a minimum pulse frequency of 40,000 Hz. The weight of each probe shall in all cases be sufficient to allow it to sink under its own weight in the access tubes. The probe housing shall be waterproof to at least 1.5 times the maximum depth of the testing. The receiver probe shall be of a similar size and compatible design to the transmitter probe, and be used to detect the arrival of the ultrasonic pulse generated by the transmitter probe.
- **(b)** The depth of the probes shall be recordable with a measurement wheel or other suitable measuring device.
- **(c)** The cross-hole sonic logging equipment shall include a microprocessor-based system for analog to digital conversion and recording of data, for display of individual records, and for analysis of receiver responses and printing of logs.
- (d) The cross-hole sonic logging system shall have an appropriate filter for amplification of data and cable systems.
- **(e)** Synchronized triggering of the recording system with the ultrasonic pulse shall be a feature of the cross-hole sonic logging system.
- (f) The system shall be able to indicate zero depth at the shaft top and not at the bottom of access tubes. In addition, the system shall be able to log both from the top of the shaft to the bottom as well as from the bottom to the top.
- **(g)** The winch unit shall be motorized and capable of recording logging speed in the data records.

The minimum testing procedure requirements for cross-hole sonic logging shall be as follows:

(a) Preparation of the tubes for Cross-hole Sonic Logging Tests: All inspection tubes shall be filled with water prior to testing. During testing, the water level in any tube shall not drop below the top of the tube.

(b) Cross-hole Sonic Logging Procedure: Information on the shaft bottom and top elevations, tube lengths and position, along with construction dates, shall be provided by the contractor to the cross-hole sonic logging subcontractor prior to the logging being performed.

All possible tube pairs shall be tested. The tests shall be carried out with the source and receiver probes in the same horizontal plane unless test results indicate potential defects, in which case the questionable zone shall be further evaluated with angled tests (source and receiver vertically offset in the tubes).

The electronic circuit shall be thoroughly checked. The choice of time base will be such that the "zero signal" and first arrival time are 2-3 divisions apart on the horizontal axis. Amplitude shall be such that the signal fills 2/3 to 3/4 of the screen vertically.

Once the slack is taken up out of the cables to provide accurate depth measurements of the logs, the probes shall be pulled simultaneously and uniformly with a motorized winch from the bottom of the tubes over the depth wheel or other measuring device. All slack shall be taken out of the cables before the analyzer is switched on. The speed of ascent should be less than 20 to 25 feet per minute. The cross-hole sonic measurements shall be taken at two-inch intervals or less from the bottom to top of shaft.

- (c) Anomaly Identification: Anomaly in a drilled shaft shall be determined by evaluating the pulse arrival times and amplitude/energy signals. Zones where the measured sonic velocity is 10 percent or more lower than the local mean measured sonic velocity within a five-foot interval above and below the suspected anomalous zone shall be reported to the Engineer. The Engineer may require further tests such as offset elevation cross-hole sonic logging or tomographic testing to evaluate the extent of such defects. Any such additional testing shall be considered as included in the contract item for drilled shafts.
- (d) Cross-hole Sonic Logging Results: Results of the cross-hole sonic logging completed at a given substructure element shall be submitted to the Engineer in a report(s) within three working days of completion of testing at that given substructure element. The Engineer will review the report within three working days of the contractor's submittal. The report shall include:
 - Dates of shaft construction; shaft diameters; shaft lengths; shaft tip elevations; shaft cutoff elevations; type and size of drilling equipment; type of slurry if used; description of concrete mix; reinforcement details; inspection tube placement; concrete placement method; shaft layout with shaft numbers.
 - Dates of logging; brief description of the testing equipment; number of shafts logged; location of obstructions in PVC tubes; location of PVC couplers; calibration date, data and plot; summary of any unusual occurrences during testing; description and explanation of adjustments made to instrumentation or

- data (if any); identification of anomalies using the criteria described herein; delineation of affected tubes; vertical location and extent of anomalies; and estimated percentage of anomalous cross-sectional area.
- The cross-hole sonic logs expressing the results in terms of velocity and pulse amplitude/energy versus depth. The cross-hole sonic logs shall be presented for each tube pair with all anomalous zones indicated on the logs.
- 4. Analyses of the initial pulse arrival time versus depth, velocity versus depth, and pulse amplitude/energy versus depth.
- 5. Appropriate discussion of the results in the text of the report shall be included.
- 6. Tomography of anomalous zones.

(3) Requirements for Gamma-Gamma Logging (GGL) Tests:

The minimum equipment requirements for gamma-gamma logging shall be as follows:

- (a) The gamma-gamma probe shall consist of a rigid cylinder containing a gamma particle emitting source and a gamma particle detector. The probe shall be suspended by a cable of sufficient design and length that it is safely capable of raising and lowering the gamma-gamma probe within a two-inch internal diameter Schedule 80 PVC inspection pipe to the desired test depths.
- **(b)** The cables affixed to the probe shall be of sufficient strength and durability to raise and lower the probe safely and at a controlled rate of speed. The winch mechanism shall be such that it does not damage the cables or compromise data collected in the test. A means of determining and recording probe depth shall be provided.
- (c) The gamma particle emitting source shall be Cesium-137 in a sealed source form.
- (d) The gamma-gamma probe detector shall consist of a proven method of gamma detection, such as Geiger Mueller or scintillation-based counters.
- **(e)** The detector shall be connected to a readout device that is capable of displaying and/or recording counts, densities, and sampling duration or probe speed.
- **(f)** The gamma-gamma probe shall possess a minimum density precision of 1.0 pounds per cubic foot.
- **(g)** The gamma-gamma probe shall have a minimum radius of detection of 4.0 inches in concrete with density between 140 and 160 pounds per cubic foot. The probe shall have the capability of varying the radius of detection up to seven inches in concrete with density between 140 and 160 pounds per cubic foot.

(h) Prior to use for gamma-gamma logging, the contractor shall provide the Engineer with the calibration of the gamma-gamma probe and readout unit to correlate count rate and concrete density. The calibration shall not be more than one year old, and shall be performed using the same source and detector combination as that proposed for the GGL testing on the project. Furthermore, the calibration shall have been conducted in an environment (e.g., water-filled, Schedule 80 PVC pipes) similar to the shafts being tested for the project. Gamma-gamma logging shall not be performed until the Engineer has approved the calibration records. Upon approval, the contractor shall perform the gamma-gamma tests exactly in the manner as the calibration of the probe and readout unit was performed.

The minimum testing procedure requirements for gamma-gamma logging shall be as follows:

- (a) Preparation of Gamma-Gamma Logging Access Tubes: A gamma-gamma logging survey may be performed by an experienced subcontractor using inspection tubes completely filled with water only if the gamma-gamma probe has been calibrated in concrete calibration samples that contained inspection tubes filled with water, and the radius of detection and density precision calibration have been performed under water and found to be within the prescribed limits. In the event of gamma-gamma testing in water filled tubes, the water level during testing in any tube shall not drop below the top of the tube.
- **(b) Gamma-Gamma Logging Procedure.** Information on the shaft bottom and top elevations, tube lengths and position, along with construction dates shall be provided by the contractor to the gamma-gamma logging subcontractor prior to the logging being performed.

The test shall be started by lowering the probe to the bottom of the access tube. When extracting the probe, the readings shall be taken at depth intervals not exceeding 1.5 inches and within the density precision of 1.0 pounds per cubic foot. The probe shall be extracted at a rate of between 8 to 10 feet per minute, and recorded.

To evaluate the repeatability of the GGL tests, the contractor shall perform one repeat log for each shaft in which GGL tests have been performed. After all the tubes in a given shaft have been GGL tested, the repeat log shall be performed in the first tube that was tested.

- **(c) Gamma-Gamma Logging Data Analysis:** The following steps shall be used in the analysis of the gamma-gamma logging data:
 - Apply the approved calibration parameters from the concrete calibration samples
 to the raw count readings and obtain bulk concrete densities. Verify that the data
 set contains no logging errors, duplicated data or skipped data points.

- 2. Determine the arithmetic mean of a set of bulk densities and record it on each log. A set shall consist of data collected from a single inspection pipe, using the same equipment, within the same time period. Data that shall not be included in the calculation of the mean density are: (1) repetitive data points collected at a single depth, (2) data collected at the top of the drilled shaft where the reading(s) were influenced by the gamma detector component exiting the shaft concrete, (3) data collected in the access tube above the top of the drilled shaft, (4) data affected by the anomalous zones of concrete, and (5) data that cause the population distribution to be statistically non-normal.
- 3. In the event that a known difference in the steel reinforcement layout (e.g., splices using overlapping bars) exists in a segment of a drilled shaft that affects the apparent mean, a separate mean shall be generated and utilized as the mean for that portion of the data.
- 4. Subtract the mean from each data point in the set to obtain a data set that reflects the variation from the mean.
- 5. Repeat the above 4 steps for all inspection tubes contained within an individual shaft and plot and present that data as (1) a single plot from all tubes, and (2) an individual plot for each tube.
- (d) Gamma-Gamma Logging Standard Deviation Analysis: The following steps shall be used in the standard deviation analysis of the gamma-gamma logging data:
 - 1. Determine the standard deviation (SD) of a compilation of bulk densities. A compilation shall consist of data collected from the test drilled shaft using the same equipment, within the same time period. Data that shall not be included in the calculation of the mean density are: (1) repetitive data points collected at a single depth, (2) data collected at the top of the drilled shaft where the reading(s) were influenced by the gamma detector component exiting the shaft concrete, (3) data collected in the access tube above the top of the drilled shaft, (4) data affected by the anomalous zones of concrete, and (5) data that cause the population distribution to be statistically non-normal.
 - 2. The SD value that is used in step 3 shall be between 2.5 pounds per cubic foot and 3.75 pounds per cubic foot. If the calculated value is below 2.5 pounds per cubic foot, then 2.5 pounds per cubic foot shall be used in step 3. If the calculated value is above 3.75 pounds per cubic foot, then 3.75 pounds per cubic foot shall be used in step 3.
 - 3. Multiply the value obtained for SD from the above step by -2.0 and -3.0 to obtain values of "Minus Two Standard Deviations" (-2SD) and "Minus Three Standard Deviations" (-3SD), respectively.

- **(e) Anomaly Identification:** Anomaly in a drilled shaft shall be determined by evaluating the data points developed by the above processes to the -3SD deviation criterion as follows:
 - 1. In a single inspection tube over any 0.5-foot or greater depth interval, all of the density readings have a value less than the determined value for -3SD.
 - 2. In the same inspection tube identified anomalous by the above step, any data point that falls below the value for -3SD within a one-foot vertical extent immediately above or below, then that depth shall be considered as anomalous in addition to the depth identified in the previous step.
 - 3. In all inspection tubes adjacent to inspection tubes already identified as anomalous, if at least one data point within two feet vertically above or below the adjacent tube anomaly falls below the value for the -3SD, then the depth in that tube at which the anomaly is found is also anomalous, in addition to the depths identified in the previous two steps.
- (f) Gamma-Gamma Logging Results: Results of the gamma-gamma logging completed at a given substructure element shall be submitted to the Engineer in a report(s) within three working days of completion of testing at that given substructure element. The Engineer shall review the reports within three working days of the contractor's submittal. The report shall include:
 - 1. Dates of shaft construction; shaft diameters; shaft lengths; shaft tip elevations; shaft cutoff elevations; type and size of drilling equipment; type of slurry if used; description of concrete mix; reinforcement details; inspection tube placement; concrete placement method; shaft layout with shaft numbers.
 - 2. Dates of logging; brief description of the testing equipment; number of shafts logged; location of obstructions in PVC tubes; location of PVC couplers; calibration date, data and plot; summary of any unusual occurrences during testing; description and explanation of adjustments made to instrumentation or data (if any); identification of anomalies using the criteria described herein; delineation of affected tubes; vertical location and extent of anomalies; and estimated percentage of anomalous cross-sectional area.
 - 3. Plots of each individual tube with the data points and the values of -2SD and -3SD. The plots shall indicate these points and values at all depths. Utilize symbols or line formats that permit lines corresponding to -2SD and -3SD to be distinguishable from data points.
 - 4. Appropriate discussion of the results in the text of the report shall be included.

(4) Procedures in Case of Anomalies:

If the testing indicates the presence of anomalous zones, as identified by the <u>concreting curve</u>, sonic cross-hole, and/or gamma-gamma tests, in the drilled shaft foundation, or if the Engineer determines that construction defects may have occurred, the contractor shall conduct three-dimensional tomographic surveys of the anomalies, at no additional cost to the Department. The results of the tomographic surveys shall be presented in the form of concrete velocity images in two-dimensions (2-D) between each pair of tubes, and in three-dimensions (3-D) for the whole shaft.

The costs for any analysis and design required by the Department as a result of anomalous zones shall be deducted from monies due the contractor. Should the Engineer determine that the anomalous zones reveal defects, the contractor shall submit a plan to repair, replace, or supplement the defective work in a manner approved by the Engineer, which may include constructing one or more additional drilled shafts at the locations directed by the Engineer. After review and acceptance by the Engineer, the contractor shall perform the work specified in the approved plan at no additional cost to the Department.

609-3.07(A) General: the first sentence of the first paragraph of the ADOT Standard Specifications is revised to read:

The reinforcing cage shall be placed in the drilled shaft within one (1) hour after the shaft bottom has been cleaned. The shaft bottom shall be inspected immediately prior to lifting the cage and re-cleaned if deemed necessary by the Engineer. The Contractor shall begin placement of concrete within 24 hours after the completion of the drilled shaft excavation and within one (1) hour after placement of the reinforcing cage.

609-5 BASIS OF PAYMENT the first paragraph of the ADOT Standard Specifications is revised to read:

The accepted quantities of drilled shafts and rock sockets, measured as provided above, will be paid for at the contract unit price per lineal foot for the diameter designated in the bidding schedule, complete in place, including excavation and disposal of spoils; drilling slurry; metal casing; steel reinforcing within the shaft between the bottom of shaft and the drilled shaft cut-off elevation; Portland cement concrete; any needed forming, curing and finishing; exposing of concrete and the subsequent repair of foundations; furnishing all materials, equipment, and labor for splicing of reinforcing steel; all labor, conduit, and equipment for sonic cross-hole logging and gamma-gamma logging; and all required testing and test reports. No additional payment will be made for metal casing that is to remain in place. No additional payment will be made for providing a manufacturer's representative for the drilling slurry, the costs considered to be included in the cost of constructing the drilled shaft foundation.

(701PDMPT, 05/03/16)

SECTION 701 - MAINTENANCE AND PROTECTION OF TRAFFIC:

701-1 Description: the first and third paragraphs of the Standard Specifications are revised to read:

The work under this section shall consist of providing flagging services and pilot trucks, and furnishing, installing, maintaining, moving and removing barricades, warning signs, lights, signals, cones, and other traffic control devices to provide safe and efficient passage through and/or around the work and to protect workers in or adjacent to the work zone. The work shall be done in accordance with the requirements of Part 6 of the Manual on Uniform Traffic Control Devices (MUTCD) and the associated Arizona Department of Transportation supplement. When referred to herein, these documents will be referred to as MUTCD and associated ADOT Supplement.

When a traffic control plan is included in the project plans, this plan shall govern unless an alternate plan, acceptable to the Engineer, is submitted by the contractor. If no traffic control plan is provided or if the contractor desires to deviate from the provisions for maintaining traffic as described in this section, it shall submit to the Engineer for approval a proposed sequence of operations and a compatible method of maintaining traffic.

The contractor's submittal shall be prepared by an individual meeting one of the following criteria:

- (a) Has successfully completed a recognized traffic control supervisor training and certification program. The traffic control supervisor training and certification provided by the American Traffic Safety Services Association (A.T.S.S.A.) or the International Municipal Signal Association (IMSA) shall be acceptable. Training and certification through other programs must be approved in advance by the Engineer. The individual's training and certification shall be current and must be valid throughout the duration of the project. In order to remain current with the Department, training and certification shall be completed or renewed at least once every four years.
- (b) Be a licensed professional engineer registered in the State of Arizona and have completed an approved traffic control supervisor training program, as specified in Subsection 108.03. The training shall be current and must be valid throughout the duration of the project. In order for the training to remain current with the Department, it shall be completed or renewed every four years.

The contractor shall submit proof of the proposed individual's credentials at the preconstruction conference. The contractor bears all responsibility for any such

contractor-submitted traffic control plan, whether prepared by its direct employee or other individual.

The contractor's proposal shall be submitted early enough to allow at least two weeks for review and approval before use of the proposed traffic control plan.

- **701-2.01(B)(1)** General Requirements: item (d) of the second paragraph of the Standard Specifications is revised to read:
 - (d) The name, title and signature of a person having legal authority to bind the manufacturer or supplier of the Category I and II devices. The binding authority shall be in accordance with the applicable requirements of Subsection 106.05(B).
- **Temporary Concrete Barrier:** the second paragraph of the Standard Specifications is revised to read:

The contractor shall provide, at the preconstruction conference, a certificate of compliance, conforming to the requirements of Subsection 106.05, stating that any temporary concrete barrier to be used on the project conforms to Signing and Marking Standard Drawing C-3. The contractor shall include the project number on the submittal.

Temporary Impact Attenuation Devices: the second paragraph of the Standard Specifications is revised to read:

Temporary impact attenuation devices shall also meet evaluation criteria for Test Level 3-per NCHRP (National Cooperative Highway Research Program) Report 350, or for Test Level 3 per MASH (AASHTO Manual for Assessing Safety Hardware). The contractor shall provide, at the preconstruction conference, a certificate of compliance, conforming to the requirements of Subsection 106.05, certifying that any temporary impact attenuation devices to be used on the project will meet the above requirement. The contractor shall include the project number on the submittal.

701-2.08 Barricades: the title and second paragraph of the Standard Specifications are revised to read:

701-2.08 Barricades and Other Channelizing Devices:

All sheeting for barricades and other channelizing devices shall conform to the requirements of Section 1007.

701-3.05 Temporary Pavement Markings (Application and Removal):

(C) Preformed Pavement Markings: the first paragraph of the Standard Specifications is revised to read:

Preformed pavement markings for temporary applications shall be Type II (Temporary-Removable) and III (Temporary-Nonremovable) and shall conform to the requirements of Section 705 of the specifications.

Truck-Mounted Attenuator: the title and text of the Standard Specifications are revised to read:

701-3.07 Truck-Mounted and Trailer-Mounted Attenuators:

The contractor shall provide trucks and truck-mounted attenuators, or trailer-mounted attenuators and host vehicles, at the locations shown on the project plans and/or as directed by the Engineer.

Attenuators shall meet either NCHRP Report 350, Test Level 3 criteria, or MASH (Manual for Assessing Safety Hardware), Test Level 3 criteria, passing both mandatory and optional tests. The truck and attenuator combination shall only be used in the configuration tested. Either the truck or attenuator shall have a sequential arrow display panel or changeable message board.

Attenuators that require chocking or blocking of the vehicle to meet NCHRP Report 350 or MASH certification shall not be used.

Attenuators shall have rear-mounted, retroreflective chevron stripes and a standard trailer lighting system, including brake lights, turn signals, ICC-bar lights, and two yellow rotating beacons, or strobe lights, or LED lights mounted on opposite rear corners of the truck or attenuator approximately 4-1/2 feet above the bottom of the tires. A Type C arrow panel or changeable message board shall be provided and shall be installed in accordance with the NCHRP 350/ MASH Crashworthiness Certification or FHWA Letter of Acceptance. There shall be a minimum of seven feet from the roadway to the bottom of the panel or board. Frame work shall be an integral part of the truck and be permanently mounted in such a way as to prevent the unit from separating from the truck in the case of a collision.

For each proposed truck-mounted or trailer-mounted attenuator, the contractor shall provide a Certificate of Compliance, in accordance with Subsection 106.05, to the Engineer for approval prior to use. For truck-mounted attenuators, the certificate shall also include the certified weigh bill for the truck, and for trailer-mounted attenuators the certificate shall state the minimum weight for the host vehicle. The certificate shall state that the attenuator meets the specified criteria, and shall clearly state the roll-ahead distance. A copy of this documentation shall be kept in the truck cab or host vehicle, available for immediate inspection when requested by the Engineer.

When in use for attenuation, trucks shall be used exclusively for attenuators. When in use for attenuation, such trucks shall not be used to carry or store equipment or devices, secured or unsecured. No modification in configuration or use shall be allowed without a resubmitted certified weigh bill for the Engineer's approval.

Truck-mounted or trailer-mounted attenuators used as shadow vehicles per the MUTCD shall be positioned at a distance greater than the roll-ahead distance in advance of the workers or equipment being protected so that there will be sufficient distance, but not so much that errant vehicles will travel around the shadow vehicle and strike the protected workers and/or equipment.

The contractor shall cease operations when a truck-mounted or trailer-mounted attenuator is damaged. The contractor shall not resume operations until the attenuator has been repaired or replaced, unless authorized by the Engineer.

701-3.08 Changeable Message Board: of the Standard Specifications is revised to read:

Changeable message boards shall be furnished and maintained by the contractor at the locations shown on the plans and as specified by the Engineer. The operations and messages programmed into the board controller shall be as directed by the Engineer. The changeable message board shall be a complete and operational portable unit which shall consist of a wheeled trailer with an adjustable, changeable message board, board message controller and self-contained power supply.

The power supply for the changeable message board shall be a fully independent self-contained trailer-mounted system. The changeable message board power supply shall be battery operated and rechargeable from a solar panel mounted above the changeable message board.

The message characters shall be delineated by either electromagnetically actuated reflective dots or optically enhanced light emitting diode pixels (LED) operating under the control of a digital computer.

The contractor shall submit, at the pre-construction conference, a Certificate of Compliance that the changeable message board to be used on this project shall be as described herein.

The character formation system and components shall conform to the following requirements:

(1) The changeable message board shall be programmable, and shall be capable of displaying a minimum of three lines of message copy, with a minimum of eight characters per line, in various alphanumeric combinations.

- (2) The changeable message board matrix configuration shall be 35 dots or pixels per character in a five horizontal by seven vertical arrangement of the dots or pixels.
- (3) The dot or pixel size shall be a 2.5-inch high by 1.625-inch wide rectangle (minimum), or equivalent area.
- (4) Each character shall be 18 inches in height and 12 inches in width (minimum).
- (5) The horizontal character separation shall be three inches or more.
- (6) Dot color shall be fluorescent yellow upon activation and flat black when not activated. The LED pixels shall emit amber light upon activation and be dark when not activated.
- (7) The line separation shall be five to 12 inches.
- (8) Changeable message boards shall be protected with a clear lexan-type or equivalent shield that shall not interfere with or diminish the visibility of the sign message.
- (9) The programmable message board shall be capable of displaying moving arrow patterns as one of the operator-selected programs.
- (10) The message board shall also be capable of displaying up to two messages in sequence, with variable timing in a minimum of quarter-second increments.
- (11) The message board shall be clearly visible and legible from a distance of 800 feet under both day and night conditions. The dot-matrix board shall have an internal illumination system that shall automatically activate under low light conditions to achieve the visibility requirements. The LED-pixel matrix board shall adjust light output (pulse width modulation) to achieve the visibility requirements.
- (12) The power supply achieved from the battery and solar panel recharging system shall have sufficient capacity to operate the changeable message board for a minimum of 20 days without direct sunshine. The solar panel array shall be capable of recharging the batteries such that 2.5 to 3.5 hours of direct sunshine shall provide for a minimum of one 24-hour period of usage. Additionally, the battery recharging controller shall have an ambient temperature sensing device which will automatically adjust the voltage supplied from the solar panels to the batteries. The sensing device shall ensure that the batteries are properly charged in hot or cold weather and shall provide the sign with sufficient power to operate the sign as specified.

When in operation, the changeable message board trailer shall be offset a minimum of eight feet from the nearest edge of pavement. If the trailer is located behind temporary concrete barrier, a minimum offset of six feet will be required. Should the specified shoulder width not be available, a minimum two-foot offset from the nearest edge of pavement or temporary concrete barrier shall be required. When positioned on the highway, the changeable message board trailer shall be delineated with a minimum of 10 Type II barricades or vertical panels with Type C steady burn lights at a spacing of 10 to 20 feet, or as shown on the approved traffic control plan.

When not in operation, the changeable message board shall be moved a minimum of 30 feet from the edge of pavement.

The changeable message board trailer shall be placed on a level surface and be secured as recommended by the manufacturer and as directed by the Engineer. The contractor shall provide any necessary incidental grading and clearing work required to provide a level surface and clear area for the sign.

701-3.10 Sign Sheetings: of the Standard Specifications is revised to read:

Sign sheeting for all temporary work zone signs shall conform to the requirements of Section 1007.

701-3.13 Flagging Services: of the Standard Specifications is revised to read:

Flagging services shall consist of either civilian, local enforcement officers and their vehicles, or DPS (Department of Public Safety) officers and their vehicles. The Engineer will determine the type of flagger needed, and may adjust the relative number of hours of each type of flagger specified in the traffic control plan.

If available, only DPS officers shall be used on Interstate Highways and Urban Freeways. DPS officers shall also be used on other construction projects except when a local law enforcement agency has jurisdiction, in which case a local law enforcement officer and vehicle shall be used.

The contractor shall be responsible to procure civilian flaggers, DPS officers, and local enforcement officers. When procuring DPS officers, the contractor shall contact DPS at least two business days before flagging services will be required. Such contact must be made between the hours of 7:00 A.M. and 5:00 P.M. (M.S.T.).

In the event that local enforcement officers or DPS officers are temporarily unable to provide flagging services, the contractor shall ensure that traffic control is maintained and all personnel are protected, either by providing civilian flaggers or through other means as approved by the Engineer. No adjustments to the contract will be allowed for any delays resulting from the unavailability of local enforcement officers or DPS officers.

A DPS or local enforcement officer shall not work more than 12 consecutive hours unless an emergency situation exists which, in the opinion of the Engineer, requires that the officer remain in the capacity of a flagger.

The contractor shall furnish verification to the Engineer that all civilian flaggers have completed a recognized training and certification program. Flaggers certified by the American Traffic Safety Services Association (A.T.S.S.A.) or by the National Safety Council shall be acceptable. Certification through other programs offering flagger training must be approved by the Engineer. Flagger certification must be current. Training and certification shall be required at least once every four years.

701-4.03(E) Limitation of Measurement: the second paragraph of the Standard Specifications is revised to read:

Measurement will be made after the initial installation and once weekly thereafter for items in continuous use and at any other times changes are made in the use of traffic control elements listed under Subsection 701-4.01(B). The contractor shall notify the Engineer when any changes are made in the use or location of traffic control elements.

- **701-4.04 Measurement of Work Elements:** Sub-paragraph (A) of the Standard Specifications is revised to read:
 - (A) Temporary concrete barrier will be measured by the linear foot along the center line of the uppermost surface upon its initial installation (Complete-in-Place), and upon any subsequent relocations, as defined in Subsection 701-5.01. Barrier will be measured by linear foot for each 24-hour day for the "In-Use" condition.
- **701-4.04 Measurement of Work Elements:** Sub-paragraph (C) of the Standard Specifications is revised to read:
 - (C) Truck-Mounted Attenuators, including driver, and Trailer-Mounted Attenuators, including host vehicle and driver, will be measured by the day for each 24-hour day that a truck-mounted or trailer-mounted attenuator and operator are used to protect the work site.
- **701-4.04 Measurement of Work Elements:** Sub-paragraph (F) of the Standard Specifications is revised to read:
 - (F) Civilian flagging services will be measured by the hour for each hour that a civilian flagger is provided. Flagging services by DPS officers and local enforcement officers will be measured for each hour that a uniformed, off-duty DPS officer or law enforcement officer with vehicle is employed directly by the contractor as a flagger within the project limits, when authorized in advance by the Engineer. Quantities will be rounded to the nearest 0.5 hour.

Civilian, DPS, or local enforcement flagging services and traffic control devices required to permit contractors' traffic to enter safely into normal traffic within the project limits will be paid under their respective items. Flaggers required by a written local permit agreement will be measured for payment under this item. Additional civilian, DPS, or local enforcement flagging services used within the project limits shall be measured for payment under this item, subject to the approval of the Engineer.

Civilian, DPS, or local enforcement flagging services and traffic control devices used outside the project limits will be measured under their respective items. The Department will pay 50 percent of the unit bid price for such flaggers and traffic control devices used as described in this paragraph, subject to the approval of the Engineer. The project limits are defined as the construction work zone as shown on the approved traffic control plan for the specific section of highway under construction.

Temporary Concrete Barrier (Installation and Removal): of the Standard Specifications is revised to read:

Temporary concrete barrier, measured as provided above, will be paid for at the contract unit price, which price shall be full compensation for the work, complete in place, as specified herein and as shown on the plans, including furnishing, placing, dismantling, and removal. The price bid shall also include any required connection devices, barrier markers, and glare screen.

Fifty percent of the contract unit price for temporary concrete barrier will be paid upon satisfactory installation.

Should it be necessary to dismantle, pick up and relocate a portion of the barrier installation during construction, whether laterally or vertically, that portion of the removed and relocated barrier will be considered a new installation and paid for at 100 percent of the contract unit price.

Fifty percent of the contract unit price will be paid upon final removal.

No payment will be made for portions of the barrier which the contractor can adjust or realign without dismantling and picking up, such cost being considered as included in the bid price for Temporary Concrete Barrier "Installation and Removal." The Engineer will be the sole judge as to whether devices are to be dismantled, picked up and reinstalled, or are to be adjusted or realigned.

Temporary Impact Attenuators (Installation and Removal): of the Standard Specifications is revised to read:

Temporary Impact Attenuation Devices shall include Sand Barrels and Energy Absorbing Terminals. Temporary Impact Attenuation Devices, measured as provided above, will be paid for at the contract unit price, which price shall be full compensation

for the work, complete in place, as specified herein and as shown on the plans, including furnishing the devices with replacement parts, installing, removing and stockpiling the devices.

Fifty percent of the contract unit price for temporary impact attenuators will be paid upon satisfactory installation.

Should it be necessary to dismantle, pick up and reinstall attenuation devices during construction, the work of removing and reinstalling the devices will be considered a new installation and paid for at 100 percent of the contract unit bid price.

Fifty percent of the contract unit price will be paid upon final removal.

The Engineer will be the sole judge as to whether devices are to be dismantled, picked up and reinstalled or are to be adjusted or realigned. No additional payment will be made for devices which are adjusted or realigned, the cost being considered as included in the contract unit price paid for Temporary Impact Attenuator "Installation and Removal."

Measurement and payment for furnishing materials, equipment and labor and repairing attenuation devices that are damaged by the traveling public will be made in accordance with the requirements of Subsection 109.04 of the specifications.

No measurement or direct payment will be made for furnishing replacement parts and repairing devices damaged by other than the traveling public.

701-6.05 Truck-Mounted Attenuators: of the Standard Specifications is revised to read:

The accepted quantities of truck-mounted attenuators or trailer-mounted attenuators, measured as provided above, will be paid for at the unit bid price for truck-mounted attenuators per day of work site protection, which rate shall be full compensation for the work, complete, including, but not limited to, furnishing all materials; equipment; attached arrow panel or changeable message board; and labor (including the operator); and maintaining and repairing the truck and truck-mounted attenuator, or trailer-mounted attenuator and host vehicle, as specified herein and on the project plans. No adjustment to the unit bid price for truck-mounted attenuators will be made when trailer-mounted attenuators are provided, such price being considered as full compensation for the work, as specified herein, regardless of which type of attenuator is used to protect the work site. It shall be the contractor's responsibility to replace any damaged or destroyed parts of the truck-mounted attenuator or trailer-mounted attenuator and host vehicle at no additional cost to the Department.

701-6.06 Flashing-Arrow Panels, and Changeable Message Boards: the second paragraph of the Standard Specifications is revised to read:

The accepted quantities of changeable message boards, measured as provided above, will be paid for at the unit bid price per day, which price shall be full compensation for the work, complete, including incidental grading; furnishing, operating, maintaining, and relocating the boards on the work site; and providing all necessary labor. Signs, sign stands, Type II barricades, or vertical panels and lights that are used to delineate changeable message boards shall be paid for at the respective unit bid prices.

701-6.07 Pilot Services, and Flagging Services: the last paragraph of the Standard Specifications is revised to read:

The accepted quantities of flagging services provided by the DPS officers, measured as provided above, will be paid for at the predetermined hourly rate of \$65.26, as shown in the bidding schedule. Of this amount, \$44.00 per hour shall be remitted to the DPS officer, and \$12.75 per hour shall be remitted to DPS. The remaining \$8.51 per hour represents profit and overhead for both the prime contractor and subcontractor. Such price shall be considered full compensation for the work. No additional payment will be made for costs in excess of the predetermined rate, for overtime hours, and for travel time to and from the project, such costs being considered as included in contract items.

(704THRMO, 8/24/11)

SECTION 704 - THERMOPLASTIC PAVEMENT MARKINGS:

704-1 Description: of the Standard Specifications is revised to read:

The work under this section shall consist of cleaning and preparing pavement surfaces and furnishing and applying either white or yellow thermoplastic reflectorized pavement markings using extrusion or ribbon dispensing devices of the required shape and thickness to the prepared pavement surface at the locations and in accordance with the details shown on the project plans, the manufacturer's specifications, and the requirements of these specifications.

704-2.02 Composition: of the Standard Specifications is revised to read:

(A) General:

The thermoplastic composition shall conform to the following requirements:

Component	Percent by Weight	
Component	White	Yellow
Binder (Min.)	20	20
Titanium dioxide (Min.)	10	
Yellow Lead-Free Pigment (Min.)		1.5
Reflective glass inter-mix beads	30 – 45	30 – 45
Calcium carbonate or equivalent filler	20 – 42	20 - 42

The ingredients of the thermoplastic composition shall be thoroughly mixed and in a solid or sectionalized block, or free-flowing granular form. When heated in a melting apparatus, the material shall readily liquefy into a uniform solution. This solution shall be free from all skins, dirt, foreign objects or any other ingredient which would cause bleeding, staining, blotting, or discoloration when applied to the bituminous or concrete pavement surfaces.

The thermoplastic formulation shall utilize an alkyd binder. The alkyd binder shall consist of a mixture of synthetic resins, at least one of which is solid at room temperature, and of high-boiling-point plasticizers. At least one third of the binder composition and no less than eight percent by weight of the entire material formulation shall be solid maleic-modified glycerol ester resin or solid maleic-modified pentaerythritol ester resin. The alkyd binder shall not contain any petroleum-based hydrocarbon resins.

(B) Reflective Glass Beads:

In addition to incorporating glass beads in the thermoplastic mix, glass beads shall be evenly applied to the surface of the molten material as specified in Subsection 704-3.02(G).

(C) Filler:

The filler shall be a white calcium carbonate or equivalent filler with a compressive strength of at least 5,000 pounds per square inch.

(D) Titanium Dioxide:

Titanium Dioxide shall conform to the requirements of ASTM D 476 for Type II (92 percent).

(E) Yellow Pigment:

The yellow pigment shall be heat resistant and lead free. The type of yellow pigment shall be at the option of the manufacturer provided that the material conforms to all color requirements in a stable and durable fashion as specified herein.

704-2.03(C) Retroreflectance: of the Standard Specifications is revised to read:

The white and yellow thermoplastic materials shall have the following minimum retroreflectance values at 86.5 degrees illumination angle and 1.5 degrees observation angle as measured by the Department, using an LTL-X Delta Retrometer or similar device, within 30 days after application to the roadway surface:

Product	Retroreflectance (millicandelas)
White	350
Yellow	200

704-2.03(E) Water Absorption and Specific Gravity: the last paragraph of the Standard Specifications is revised to read:

The specific gravity of the material, as determined by Section 16 of AASHTO T 250, shall be between 1.85 and 2.15.

704-2.03 Physical Characteristics of the Composition: of the Standard Specifications is modified to add:

(P) Color Stability:

Using accelerated weathering per ASTM G 155, Cycle 1, white color stability shall be measured for no color change after 500 hours of exposure, and yellow color stability shall be measured for no color change after 1000 hours of exposure.

704-2.04 Physical Requirements for Glass Beads: the second paragraph of the Standard Specifications is revised to read:

The inter-mix beads shall conform to AASHTO M 247 Type I, and may be coated or uncoated as recommended by the manufacturer. If uncoated beads are used, the thermoplastic formulation shall be configured to minimize settling of the intermix beads when the material is heated and applied.

Drop-on beads shall conform to the gradation requirements of AASHTO M 247 for Type I and Type III beads.

704-3.02(B) Material Selection and Compatibility: the second, third, and fourth paragraphs of the Standard Specifications are revised to read:

All materials shall be properly packaged and stored. Each container to be used on the project shall be clearly labeled to indicate the following information:

Nature, type, and formulation of the material; Manufacturer, batch number, and date of manufacture; Application requirements and constraints; and Compatibility requirements and constraints, particularly those pertaining to equipment, storage, and other materials to be used.

Preparation and application equipment shall be in accordance with the plans and specifications, and shall conform to the recommendations of the materials manufacturer.

Thermoplastic Application: the first and second paragraphs of the Standard Specifications are revised to read:

The thermoplastic pavement marking material shall be extruded on to the pavement surface at a material temperature between 385 and 415 degrees F, depending on manufacturer's recommendations, ambient air and pavement temperatures, and the nature of the pavement surface. The contractor shall verify temperature requirements with a non-contact infrared thermometer as directed by the Engineer.

The thermoplastic material temperatures shall not exceed 450 degrees F. Material temperatures exceeding 440 degrees F shall be allowed for short periods of time; however, in no case shall the material be held for more than four hours at temperatures above 440 degrees F. Total heating time for any batch of material shall not exceed six hours. The contractor shall note in the temperature log the time when each batch of thermoplastic material is first heated. The start of heating time shall also be marked on the side of the kettle to which it applies.

704-3.02(G) Thermoplastic Application: the fifth and sixth paragraphs of the Standard Specifications are revised to read:

Drop-on glass beads shall be mechanically deposited into the thermoplastic material immediately after the thermoplastic marking is applied, using a double drop method. Each drop shall be comprised of a minimum of six pounds of glass beads per 100 square feet of line (200 linear feet of six-inch stripe). One drop shall be Type I glass beads and the other drop shall be Type III glass beads. The contractor shall determine which type of glass bead is to be applied in each drop; however, both types shall be used. Double drop methods using all Type I or Type III beads will not be allowed.

The dispensers shall evenly distribute the beads in the thermoplastic material. Both Type I and Type III glass beads shall be embedded in the surface of the thermoplastic to a depth of between 50 and 60 percent of the bead diameter. If the glass beads do

not adhere to the thermoplastic marking, operations shall be stopped until the problem has been corrected. All markings which do not meet the requirements of Subsection 704-2.03(C), as determined by the Engineer, shall be removed by the contractor and replaced at no additional cost to the Department.

Unless otherwise specified, all thermoplastic pavement markings shall be extruded, and shall be 0.090 ± 0.002 inches thick. The thermoplastic thickness shall be uniform and consistent throughout the total length of the marking project.

704-3.02(G) Thermoplastic Application: the last two paragraphs of the Standard Specifications are revised to read:

The finished thermoplastic line shall have well defined edges and be free from waviness. Lateral deviation of the thermoplastic line shall not exceed one inch in 100 feet. The longitudinal deviation of a painted segment and gap shall not vary more than six inches in a 40-foot cycle. The actual width of line shall be within the limits specified in the following table, according to the width of line called for on the plans:

Plan Width	Actual Width
4 inches	4 to 4-1/2 inches
8 inches	8 to 9 inches
Over 8 inches	± 1 inch

After application and sufficient drying time, the thermoplastic marking shall show no appreciable deformation or discoloration under local traffic conditions with air and road temperatures ranging from -10 to 180 degrees F. The drying time shall be defined as the minimum elapsed time, after application, when the thermoplastic pavement markings shall have and retain the characteristics required herein, and after which normal traffic will leave no impression or imprint on the newly applied marking. When applied within a temperature range of 400 ± 15 degrees F and thickness of 0.090 inches, the material shall set to bear traffic in not more than two minutes when the air and pavement surface temperatures are approximately $50 \pm$ three degrees F and not more than 10 minutes when the air and road surface temperatures are approximately 90 \pm three degrees. The Engineer may conduct field tests in accordance with ASTM D 711 to verify actual drying times.

(708PPM, 6/15/09)

SECTION 708 - PERMANENT PAVEMENT MARKINGS:

708-2.02(B) Physical Requirements: of the Standard Specifications is modified to add:

(6) Heavy Metal Concentration:

Heavy metal concentration in glass beads shall be as specified in the following table, when tested by an independent laboratory, approved by the Engineer, using EPA Method 3052 and EPA Method 6010B. A Certificate of Analysis conforming to Subsection 106.05 shall be furnished to the Engineer prior to use.

Heavy Metal	Concentration
Arsenic	< 75 ppm
Antimony	< 75 ppm
Lead	< 100 ppm

708-3.02 Application: the last paragraph of the Standard Specifications is revised to read:

Tolerances for Placing Paint, Beads, and Primer:

The length of painted segment and gap shall not vary more than six inches in a 40-foot cycle.

The finished line shall be smooth, aesthetically acceptable and free from undue waviness.

Painted lines shall be four, eight, or 12 inches wide as shown on the plans with a tolerance of \pm 1/8 inch and shall be placed at a minimum rate of 16 gallons per mile for a solid four-inch line and four gallons per mile for a broken four-inch line, based on a 10-foot stripe and a 30-foot gap (40-foot cycle aggregate).

Glass reflectorizing beads shall be applied on the wet paint at a minimum rate of eight pounds per gallon of paint.

Wet thickness shall not be less than 15 mils, unless otherwise shown on the plans.

ITEM 7370202 - TEMPORARY TRAFFIC SIGNAL:

Description:

The work under this item consists of furnishing all materials, labor and equipment required for a temporary traffic signal as designated on the project plans. The traffic signal will consist of two portable traffic signals located at the beginning and end of the one-way operation for the bridge/barrier work. The traffic signals shall be able to communicate with each other and provide the following traffic signal phasing.

WB direction open with green indication/EB direction closed with red indication

Duration – one minute (or as directed by the Engineer)

WB and EB directions closed with red indication

Duration – one minute (or as directed by the Engineer)

EB direction open with green indication/WB direction closed with red indication

Duration – one minute (or as directed by the Engineer)

WB and EB directions closed with red indication

Duration – one minute (or as directed by the Engineer)

When no vehicles are present, the traffic signal shall rest in an all-red condition.

Materials:

The traffic signal components shall be per the requirements in Sections 732, 733 and 734. The communication between the portable traffic signals shall be via radio or a hard connection (conductors). If conductors are utilized for the communication, they shall be protected from construction activities and vehicle traffic.

Construction Requirements:

The portable traffic signals shall be located stable/level surface (slope equal to or less than 6:1) and be visible from a minimum distance of 500 feet.

Method of Measurement:

Temporary Traffic Signal will be measured for a single complete unit.

Basis of Payment:

The accepted quantities of Temporary Traffic Signal, measured as provided above, will be paid for at the contract unit price for a single complete system, which price shall be full compensation for the work, complete in place, as specified herein and as shown on the project plans

ITEM 8050003 - SEEDING (CLASS II):

1.0 Description:

The work under this item shall consist of furnishing all materials, preparing the soil, applying Class II seed, and establishing the seeded areas.

Areas to be seeded are those disturbed or unvegetated areas listed herein, shown on the plans, called for in the contractor's erosion control plan, or designated by the Engineer. Seeding is required to stabilize the unpaved disturbed dry area within the Waters of the U.S. Seeding area below the Ordinary High Water Mark (OHWM) shall exclude any definable low flow channels.

Seeding may be included as part of a landscape project as specified in Section 807, or used for erosion control as part of a Storm Water Pollution Prevention Plan (SWPPP) as specified in Subsection 104.09 of the specifications, or both.

In either case, seeding shall be accomplished in two (2) stages. The first stage shall consist of tillage; furnishing and applying compost, chemical fertilizer, and sulfur; furnishing and planting the contract-specified seed mix; and furnishing, applying and affixing final mulch cover. The second stage, beginning after the first stage has been accepted by the Engineer, shall be a 45 calendar-day period during which time the contractor shall be responsible for maintaining and stabilizing the seeded and mulched areas, and restoring damaged or eroded areas.

Seeding used as part of a SWPPP shall be completed, including the 45 calendar-day maintenance period, before the end of the contract time, or sooner as required in the SWPPP. Seeding used as part of a landscape project shall be completed, including the 45 calendar-day maintenance period, before the end of the Construction Phase. When seeding is part of a landscape project, the maintenance activities described herein shall be in addition to the work specified in Section 807 for landscape establishment. No time extension will be granted for seeding not completed as specified herein, including the 45 calendar-day maintenance period, before the end of the contract time or Construction Phase as applicable.

2.0 Materials:

2.01 General:

Appropriate documentation, as specified below, shall be submitted to the Engineer a minimum of 30 calendar days before the start of a scheduled seeding activity. No materials shall be delivered to the site until the documentation has been approved by the Engineer.

Unless otherwise specified, Certificates of Compliance conforming to the requirements of Subsection 106.05 of the specifications shall be provided for all materials.

The contractor shall also provide test from accredited laboratories for all materials, as specified herein. Should the contractor perform its own testing, such test results shall also be provided to the Engineer.

2.02 Seed:

(A) General Requirements:

The species, variety, and strain of seed (designated elsewhere herein as contract-specified seed) shall be as shown on the plans or as specified herein. The contract-specified seed shall be obtained from seed suppliers through harvesting of wildland collections, or field-grown seeds grown prior to or during the contract period.

A Certificate of Analysis for each seed species shall be furnished to the Engineer at least four (4) weeks prior to seeding construction. No seed shall be furnished to, or delivered to the project until approved by the Engineer and Roadside Development. The Certificates of Analysis shall contain the following information for each seed sample: the test results of the Fifty States Noxious Weed list, all seeds including weed seeds listed, purity and germination, tetrazolium test results, when used and any pathology found to be present. The sample testing, when available for the native plant species, shall use the rules for testing seeds published by the "Association of Official Seed Analysts" or the "Society of Commercial Seed Technologists".

If the samples indicate species listed as noxious, restricted or invasive, the lot will be rejected or evaluated for use on the project. The list of noxious, restricted or invasive species is located at Roadside Development and linked to the following website:

<u>http://www.azdot.gov/business/engineering-and-construction/roadway-engineering/roadside-development</u>

Within 30 calendar days after the award of contract, the contractor shall submit the name of the seeding subcontractor to be used, along with written confirmation from seed suppliers and collectors, on their letterhead, that the source(s) for the contract-specified seed has been secured. If any of the contract-specified seed is expected to be unavailable prior to the time specified for seeding, in accordance with Subsection 2.02(B) below, the contractor shall notify the Engineer at this same time.

The seed shall be delivered to the project site unmixed in standard, sealed, undamaged containers for each seed species. Each container shall be labeled in accordance with the appropriate provisions of the Arizona Revised Statutes and the U.S. Department of Agriculture rules and regulations under the Federal Seed Act. Labels shall indicate the variety or strain of seed, the percentage of germination, purity and weed content, the date of analysis which shall not be more than twelve (12) months prior to the delivery date, and testing information. A Certificate of Analysis from an accredited seed-testing laboratory, and conforming to Subsection 106.05 of the specifications, shall accompany each container of seed.

Unless otherwise approved by the Engineer, weed content of the contract-specified seed mix shall not exceed 0.5 percent.

The contractor shall provide all seed tag labels to the Engineer. No payment will be made for seed until tag labels and Certificates of Analysis from all seed to be used on the project have been submitted as specified.

Both the contractor and the seed supplier shall store seed under dry conditions, at temperatures of between 35 °F and 120 °F, and out of direct sunlight. Prior to using the seed, the contractor, as well as seed supplier, shall both provide a certification letter to the Engineer verifying that the seed was stored as specified herein.

Legume seed shall be inoculated with appropriate bacteria cultures approved by the Engineer, in accordance with the culture manufacturer's instructions.

Tetrazolium staining shall be acceptable to test for germination and hard seed. Cut or fill testing will not be allowed. As directed by the Engineer, seeds with an expiration date past the acceptable test date or not meeting the specified conditions for storage shall be retested by the contractor. The Engineer may perform random sampling of seeds throughout the project. Mixing of the specified seed at the project site shall be under the supervision of the Engineer.

Application rates of seed as specified are for Pure Live Seed (PLS). PLS is determined by multiplying the sum of the percent germination of seeds, including hard or dormant seeds, by the percent purity.

Seed mix species and the PLS rates are shown in Table 1 below:

TABLE 1			
SEED MIX - for All Unpaved Disturbed Areas, Unvegetated Areas, and/or Designated Areas			
Botanical Name	Common Name	Per Pound Value for Substitution (see text)	
Abronia villosa	Sand Verbena	1	\$90
Aristida purpurea	Purple Threeawn	3	\$30
Atriplex polycarpa	Desert Saltbush	0.25	\$23
Baileya multiradiata	Desert Marigold	1.5	\$70
Bouteloua aristidoides	Needle Grama	3	\$20
Distichlis stricta	Desert Saltgrass 0.75		\$65
Encelia farinosa	Incienso Brittlebush	1.5	\$17
Encelia frutescens	1	\$19	

Eriogonum fasciculatum var. polifolium	Flattop buckwheat	0.25	\$65
Eschscholtzia mexicana	Mexican Poppy	1.5	\$40
Hilaria berlangeri	Curly Mesquitegrass	1.5	\$35
Lesquerella gordonii	Gordon's Bladderpod	1	\$40
Lupinus arizonicus	Arizona Lupine	1	\$65
Lupinus succulentus	Arroyo Lupine	5	\$13
Phacelia crenulata	Arizona Desert Bluebell	1	\$30
Plantago ovata	Desert Indian Wheat	1.5	\$5
Salvia columbariae	Desert Chia	1	\$55
Senna covesii	Desert Senna	2	\$35
Sphaeralcea ambigua	Desert Globemallow	1	\$55
Sporobolus airoides	Alkali Sacaton	1	\$25
Sporobolus cryptandrus	Sand Dropseed	0.5	\$10
Per Acre Subtotal Value \$990.25			\$990.25

(B) Seed Substitution:

No substitution of the contract-specified seed will be allowed unless evidence is submitted documenting that the contractor has made a diligent effort to obtain the contract-specified seed from either seed suppliers or collectors, and that the contract-specified seed will not become available prior to the time specified for seeding in the contractor's approved construction schedule.

The contractor may also request a substitution if the lowest price available for the contract-specified seed is greater than two (2.0) times the value shown in Table 1. The contractor shall provide documentation from a minimum of three (3) seed suppliers or collectors supporting such request. Documentation shall include copies of the invoices from each supplier or collector. Only those invoices obtained within three (3) weeks of the time specified for seeding in the contractor's approved construction schedule will be acceptable.

Should a substitution of the contract-specified seed be requested for one of the two (2) reasons specified above, and the contractor's documentation is approved by the Engineer, the Department's Roadside Development Section will specify an alternate seed within five (5) working days of the Engineer's approval of the contractor's documentation. The alternate seed will only be allowed when there is an insufficient quantity of the contract-specified seed, as determined in the previous two (2) paragraphs, for the areas to be seeded as called for herein or as required for erosion control. The contractor shall obtain and apply the alternate seed, as required, to all such remaining areas. Unless otherwise approved by the Engineer, the approved

alternate seed will only be allowed until such time that contract-specified seed meeting the availability and price requirements specified herein can be provided.

For each pound of contract-specified seed not provided by the contractor, the value indicated in Table 1 will be deducted from the contract amount. The price per pound for the alternate seed selected by the Department, as specified above, will be determined in accordance with Subsection 109.04(D)(2) of the specifications. No additional adjustments will be made for substituting the alternate seed, the costs being considered as included in the contract item for seeding.

No payment will be made for areas seeded with unapproved seed.

2.03 Tacking Agent:

Tacking agent shall be a naturally occurring organic compound, and shall be non-toxic. The tacking agent shall be a product typically used for binding soil and mulch in seeding or erosion control operations. Approved types shall consist of mucilage or gum by dry weight as active ingredient obtained from guar or plantago. The tacking agent shall be labeled indicating the type and mucilage purity.

The contractor shall have the tacking agent swell volume tested by an approved testing laboratory using the USP method. The standard swell volume shall be considered as 30 milliliters per gram. Material shall have a swell volume of at least 24 milliliters per gram. Certified laboratory test results for homogenous consistency shall be furnished to the Engineer for each shipment of tacking agent to be used on project areas. Tacking agent rates shall be adjusted to compensate for swell volume variation. Material tested with lesser swell volume shall have the tacking agent rate increased by the same percentage of decrease in swell volume from the standard 30 milliliters per gram. Material tested with greater volume may reduce tacking agent rates by the same percentage of increase in swell volume from the standard 30 milliliters per gram. Tacking agent shall be pure material without starches, bentonite, or other compounds that would alter the swell volume test results of mucilage, or the effectiveness of the tacking.

2.04 Thermally-Refined Wood Fiber:

Wood cellulose fiber mulch shall conform to the requirements of Subsection 805-2.03 of the Standard Specifications, except as modified herein, and shall be from thermomechanically processed wood, processed to contain no growth germination inhibiting factors. The mulch shall be from virgin wood manufactured and processed so the fibers will remain in uniform suspension in water under agitation to form homogenous slurry. Paper products will not be considered as virgin wood. The thermally-refined wood fiber mulch shall have the properties shown in Table 2 below:

TABLE 2		
Virgin Wood Cellulose Fiber	90% min.	
Recycled Cellulose Fiber	10% max.	
Ash Content	0.8% +/-0.3%	
рН	4.5 +/-1.0	
Water Holding Capacity	10:1 (water:fiber) Min.	

2.05 Straw Mulch:

(A) General:

Straw mulch shall conform to the requirements of Subsection 805-2.03 of the Standard Specifications, except as modified herein, and shall be from the current season's crop. A letter of certification from the supplier shall be required stating that the straw was baled less than twelve (12) months from the delivery date.

All straw, including hydraulically applied straw, shall be free from noxious weeds in compliance with the standards and procedures of the North American Weed Management Association (NAWMA) or the Arizona Crop Improvement Association (ACIA). The contractor shall provide documentation, including a transit certificate, and appropriate labels and/or marking twine, from the ACIA or NAWMA that straw materials to be used for mulch are free of noxious weeds. The straw shall be accompanied by the certification, labels and/or marking twine at the time of delivery to the project site. Straw delivered to the project without such information will be rejected, and promptly removed from the project.

Rye straw and oat straw will not be acceptable.

(B) Straw Mulch for Hydraulic Application:

Hydraulically applied straw mulch shall be wheat or rice straw processed to various particle sizes, mixed with water and tacking material, and applied as a non-clogging slurry using a hydroseeder. A minimum of 70 percent of the wheat or rice straw in the mix shall be not less than 1/2 inch \pm 1/4 inch in length. Straw particles may be longer provided that the particles can be used with the selected hydroseeder without clogging. Hydraulically applied straw mulch, as furnished by the manufacturer, may contain up to ten (10) percent paper or cotton materials in dry weight. Hydraulically applied straw mulch shall also contain 20 percent of wood fiber in dry weight. The combined dry weight percentage of paper, cotton, and wood fiber materials together shall be not less than 15 percent nor more than 30 percent of the hydraulically applied straw mulch.

Hydraulically applied straw mulch material from the following sources shall be acceptable:

Hydra Matrick North American Green 5401 St Wendel-Cynthia Road Poseyville, IN 47633

Phone: 1-800-772-4297

Shot Straw Rio Ranches LLC PO Box 156

Palo Verde, AZ 85343 Phone: 602-680-8320 Hydro Straw Hydrostraw LLC 3676 W 9000 N Road Manteno, IL 60950 Phone: 1-800-545-1755

DuraBlend 361

PrimeOne Products LLC

PO Box 30816 Spokane, WA 99223 Phone: 509-981-8555

2.06 Slow-release Chemical Fertilizer and Sulfur:

Chemical fertilizer shall conform to the requirements of Subsection 805-2.06 of the specifications and shall be the kind hereafter specified. Fertilizer shall be composed of a mixture of one part sulfur-coated urea 25-4-8, one part monammonium phosphate 11-52-0, and one part methylene urea 38-0-0. The sulfur-coated urea, a blended fertilizer 25-4-8, shall have approximately 80 percent of the nitrogen defined as slow release, and contain five (5) percent Iron, ten (10) percent sulfur and trace amounts of zinc and manganese. The result shall be a 24-18-2 chemical blended fertilizer, as specified herein.

In addition to the fertilizer mixture, agricultural sulfur compounds, comprised of between 80 percent and 96 percent sulfur, shall be applied at the rate specified in Section 3.02. Chemical fertilizer and sulfur shall not be applied for the seeding area below the OHWM.

2.07 Water:

Water shall be free of oil, acid, salts or other substances which are harmful to plants. The source shall be as approved by the Engineer prior to use.

2.08 Compost:

Compost in bulk or furnished in containers or bags, shall consist of composted organic vegetative materials and may contain worm castings. No animal manures or city biosolids shall be used in the composting or added to the compost. Prior to being furnished on the project, compost samples shall be tested for the specified microbiological and nutrient conditions, including maturity and stability, by a testing laboratory approved for testing of organic materials. During pre-activity seeding construction meeting, compost test written results submitted to the Engineer for approval shall be within nine (9) months from the date of the official lab test.

Compost material shall be dark brown in color with the parent material composted and no longer visible. The structure shall be a mixture of fine and medium size particles and humus crumbs. The maximum particle size shall be within the capacity of the contractor's equipment for application to the constructed slopes. The odor shall be that of rich humus with no ammonia or anaerobic odors.

Bulk Compost shall also meet the requirements of Table 3:

TABLE 3		
Cation Exchange Capacity (CEC)	Greater than 45 meq/100 g	
Carbon : Nitrogen Ratio (C : N)	Less than 20 :1	
PH (of extract)	6.5 – 8.5	
Organic Matter Content	Greater than 30%	
Total Nitrogen (not added)	Greater than 1%	
Maturity Index	Greater than 50% on Maturity Index at a 10:1 ratio	
Less than 4mg CO ₂ -C/g OM/d is desirable. Stability Indicator, CO ₂ Evolution: Biologically Available C (BAC) Greater than 8mg CO ₂ -C/g OM/day is not acceptable.		
The CEC lab testing method shall refer to EPA9081 at the web link: http://epa.gov/osw/hazard/testmethods/sw846/pdfs/9081.pdf		

Bulk compost is preferred and shall be applied to areas designated for seeding at the specified rate of 15 cubic yards per acre prior to final tillage for incorporation into the soil seedbed. Unless otherwise approved by the Engineer, bulk compost shall be engaged to all areas where equipment can be operated for final tillage in order to incorporate into the soil seedbed.

In areas where bulk compost cannot be applied by broadcast methods, compost shall be applied hydraulically as per the approval of the Engineer. Hydraulically applied compost shall be applied at the rate of 1,500 Pounds per acre to mini-benched slopes or on other approved areas for incorporation into the soil seedbed. Hydraulically applied compost may be combined with soil amendments and fertilizer in the same slurry under the approval of the Engineer. Seed shall be employed separately after the implementation of hydraulically applied compost and prior to the final mulch cover.

Hydraulically applied compost shall meet the requirements of Table 4 below:

TABLE 4		
Cation Exchange Capacity (CEC)	Greater than 55 meq/100 g *	
Carbon : Nitrogen Ratio (C : N)	Less than 20 :1	
PH (of extract)	6.5 – 8.5	
Organic Matter Content	Greater than 35%	
Total Nitrogen (not added)	Greater than 1%	
Micronutrients (added)	S, Ca, Mg, Na, Fe, Al, Mn, Cu, Zn, B	
Stability Indicator, CO ₂ Evolution: Biologically Available C (BAC) Biologically Available C (BAC) Less than 4mg CO ₂ -C/g OM/da is desirable. From 4 through 8mg CO ₂ -C/g OM/day is acceptable. Greater than 8mg CO ₂ -C/g OM/day is not acceptable.		
The CEC lab testing method shall refer to EPA9081 at the web link:		
http://epa.gov/osw/hazard/testmethods/sw846/pdfs/9081.pdf		

^{*} When CEC is from 50 meq/100 g through 55 meq/100 g, in order to be approved, the contractor may add 100 pounds additional Hydraulically Applied Compost per acre to compensate for the lower-than-standard CEC value.

Compost shall not be applied for the seeding area below the OHWM.

2.09 Soil Conditioners:

Soil conditioners, when required, will be as shown in the Special Provisions.

3.0 Construction Requirements:

3.01 General:

(A) Seeding Operations:

At least two (2) weeks prior to beginning seeding, the contractor shall complete and submit a batch mix and seed application form to the Engineer for approval. The batch mix form will be supplied by the Engineer.

After acceptance of the form, the Engineer and contractor shall determine a one-acre sample area to be seeded and mulched prior to applying seed to the remainder of the project. Both regular straw mulch and hydraulically applied straw mulch shall be applied to the sample area. Both straw mulches shall be representative of the materials proposed for use on the project. If the seeding and mulching procedures are acceptable, the contractor shall begin seeding operations as specified herein.

The contractor shall notify the Engineer at least two (2) days prior to commencing any phase of seeding operations for the remainder of the project.

The equipment and methods used to distribute seeding materials shall provide an even and uniform application of seed, mulch, and other materials at the specified rates.

Unless specified otherwise in the Special Provisions, seeding operations shall not be performed on undisturbed soil outside the clearing and grubbing limits of the project or on steep rock cuts.

The contractor shall coordinate the seeding operations with the grading operations to determine mobilization frequency as embankment and cut slopes are finished throughout the duration of the project. Seeding shall be done during suitable weather and soil conditions for tillage and placement of materials. Seeding operations shall not be performed when wind exceeds ten (10) miles per hour or, if in the opinion of the Engineer, conditions would prevent uniform application of materials or would carry seeding materials into areas not designated for seeding.

The contractor shall not expose an area greater than 750,000 square feet at any one location within the project limits until the seeding proposed for that portion of the project has been installed and accepted by the Engineer. Seeding shall be accomplished within 14 days after slopes and disturbed areas have been completed. Seeding operations shall comply with Subsection 104.09 and the applicable portions of Section 203 of the specifications, and as directed by the Engineer.

Frequent mobilizations may be required to accomplish seeding as specified herein. The Department will consider the cost of such multiple mobilizations to be included in the price bid for the seeding. No adjustments will be made to the contract for the number of seeding mobilization activities. Should the contractor fail to provide seeding for a subarea as specified herein, the Engineer will immediately notify the contractor of such non-compliance. Should the contractor fail to immediately remedy the unstabilized area, the Engineer may suspend work until such seeding stabilization has been completed, or proceed to provide the necessary seeding stabilization. The entire cost of such work will be deducted from the monies due or to become due to the contractor. In addition, no adjustment to the contract time will be made for suspensions resulting from the contractor's failure to provide seeding for a sub-area within the time periods specified herein.

3.02 Tillage:

Where equipment can operate, the area to be seeded shall be prepared with a ripper bar, chisel plow, or with other devices to provide thorough soil cultivation to the depth specified below. Where equipment is not suitable for operation, hand tillage and/or other manual methods shall be utilized as approved by the Engineer. Tillage depth shall follow the requirements specified herein to maximum extent practicable (MEP).

For areas too steep to be prepared for seeding after the slope has been completed, as determined by the Engineer, tillage shall be accomplished with appropriate equipment as the slope is being constructed. On slope areas, all tillage shall be horizontal and parallel to the contours of the areas involved in order to create a roughened surface condition. All seeded areas suitable for tillage shall be pre-tilled to promote on-site stormwater infiltration and alleviate stormwater surface runoffs, as a part of stormwater Volume Reduction Approaches (VRAs). All areas which are eroded shall be restored to the specified condition, grade, and slope as directed prior to seeding.

Cut slopes shall be prepared with ridges and deep tillage, or shall be mini-benched. On fill slopes, the operations shall be conducted in such a manner as to form minor ridges thereon to assist in retarding erosion and favor germination of the seed.

Except as specified herein, slopes shall be constructed in accordance with Subsection 203-3.03(B) of the specifications. Cut slopes flatter than 3:1 (horizontal to vertical) shall be tilled a minimum of 12 inches in depth, and fill slopes flatter than 3:1 shall be tilled to a six-inch minimum depth. All slopes steeper than 3:1, and areas which could potentially be affected by underground utilities, shall be tilled to a minimum six (6) inches in depth, and left in a roughened surface condition as they are constructed.

Tillage shall be a minimum of two (2) inches in depth for the first ten (10) feet from the toe of AC wedge including shoulder build-up areas (edge of pavement build-up areas) or from the outside edge of curb and gutter.

Care shall be taken during the seeding operations to prevent damage to existing trees and shrubs in the seeding area in accordance with the requirements of Subsection 107.11 of the specifications.

Tillage may require passing the equipment over the area several times to provide thorough soil cultivation. Furrows from tillage shall be no more than 12 inches apart. No work shall be done when the moisture content of the soil is unfavorable to tillage.

All competitive vegetation shall be uprooted prior to seeding and the soil shall be left in a friable roughened surface condition free of clods or large stones over four (4) inches in any dimension, and other foreign material that would interfere with the seeding operation. Exposed stones larger than four (4) inches shall be removed and disposed of in an approved manner prior to grading and seeding.

Regardless of the method of seeding application, all areas prepared with tilling shall have chemical fertilizer and soil amendments (sulfur and compost) uniformly applied and incorporated into the soil prior to final tillage and seeding.

Chemical fertilizer and sulfur shall be applied at the rate of 200 pounds each per acre. Compost shall be applied at the rate of 15 cubic yards per acre.

Unless otherwise approved by the Engineer, bulk compost shall be applied using broadcast methods to all areas where equipment can be operated. For areas where bulk compost cannot be applied by broadcast methods, as determined by the Engineer, compost shall be applied hydraulically at the rate of 1,500 pounds per acre. Hydraulically applied compost shall not be combined with seed and/or final mulch cover in the same slurry. However, sulfur and fertilizer may be utilized together with hydraulically applied compost in the same slurry with the approval of the Engineer.

Slopes 3:1 and flatter shall have fertilizer, sulfur, and compost tilled into a minimum of the top four (4) inches of the surface. Slopes steeper than 3:1 shall have fertilizer, sulfur, and compost uniformly broadcast for incorporation into the soil as directed by the Engineer. Unless otherwise operated together with hydraulically applied compost for the approved locations, fertilizer and sulfur shall not be applied hydraulically to areas for seeding.

For mini-benched slopes, fertilizer, compost, and sulfur shall be applied at the specified rates with no tillage or incorporation.

3.03 Seeding:

(A) General:

Drill seeding with straw mulch shall be considered as the preferred method of seed application when practicable. Unless otherwise approved by the Engineer, drill seeding shall be used for all areas with slopes of 3:1 or less.

Hydroseeding shall be the alternative method for seed distribution for slopes in excess of 3:1, and where drill seeding is not practicable or suitable for soil conditions and seed types, as determined by the Engineer.

Seeds not suitable for drill seeding and hydroseeding methods shall be broadcast manually. Areas to be seeded manually shall be completed after the final soil tillage and prior to any drill or hydroseeding.

Straw mulch or hydraulically applied straw mulch shall be applied on all seeded areas, as specified in Sections 3.04 or 3.05, within 24 hours of seed application. Seeding application shall be accomplished prior to application of straw mulch or hydraulically applied straw mulch. Combining the seed application process with the mulching process will not be acceptable.

Unless otherwise specified in the Special Provisions, Class II seeding areas shall not be watered after planting.

(B) Drill Method:

After the tillage and incorporation of fertilizer, sulfur, and compost is completed and accepted by the Engineer, seed shall be planted with a drill seeder capable of accurately metering the specific seed mix. Use of a drill seeder shall not damage the prepared seedbed, and shall provide a soil cover over the planted seed.

Seed shall be planted approximately 1/4 inch deep, with a maximum depth of 1/2 inch. The distance between the furrows produced using the drill process shall not be more than eight (8) inches. If the furrow openers on the drill exceed eight (8) inches, the area shall be drilled twice. Seeding shall be done with grass seeding equipment with double disc openers, depth bands, packer wheels or drag chains, rate control attachments, seed boxes with agitators and separate boxes for small seed. Seed of different sizes shall be sowed from at least two (2) separate boxes adjusted or set to provide the planting rate as specified.

(C) Hydroseed Method:

Areas and seed types not suitable for drill-seeding, as determined by the Engineer, shall be hydroseeded. The contract-specified seed shall be applied in a slurry containing 200 pounds of thermally-refined wood fiber and a minimum of 40 pounds tacking agent per acre. Seed shall not be in the slurry for more than 30 minutes. Hydroseeded areas shall also be mulched, as specified in Sections 3.04 or 3.05, within 24 hours of application of the seed.

(D) Manual Application:

Manually applied seeds shall be broadcast evenly to produce uniform distribution over the seeded areas.

3.04 Applying Straw Mulch:

(A) General:

Within 24 hours after each area is planted, straw mulch shall be uniformly applied at the minimum rate of 2 1/2 tons per acre for areas to be crimped and tacked, and minimum two (2) tons per acre for tacked-only areas. Except for edge of pavement build-up areas, and unless otherwise specified by the Engineer, straw mulch shall be applied to all seeded areas. Areas to receive hydraulically applied straw mulch, if directed by the Engineer, shall be mulched in accordance with Section 3.05.

During seeding and mulching operations, care shall be exercised to prevent drift and displacement of materials. Mulch material which is placed upon trees and shrubs, roadways, structures, and upon any areas where mulching is not specified, or which is placed in excessive depths on mulching areas, shall be removed as directed. Mulch materials which are deposited in a matted condition shall be loosened and uniformly spread to the specified depth over the mulching areas. Any unevenness in materials

shall be immediately corrected by the contractor. In addition, the contractor shall minimize production of dust or other airborne particulate matter during application of straw mulch, either by moistening the straw, modifying equipment with misters, or through other means approved by the Engineer.

Except as specified in the next paragraph, straw mulch applied to seeded areas shall be immediately affixed by crimping and tacking after application. No mulch shall be applied to seeding areas which cannot be crimped and/or tacked by the end of each day. Any drifting or displacement of mulch before crimping and/or tacking shall be corrected by the contractor at no additional cost to the Department.

Crimping shall not be required for areas that are steeper than 3:1. Crimping may also be waived, when specifically directed by the Engineer, for drill seeded or hydroseeded areas with rocky conditions or other areas deemed unsuitable by the Engineer for crimping. Straw mulch applied to such areas shall only be tacked, as specified in Subsection 3.04(C) below.

Prior to the application of a tacking agent, protective covering shall be placed on all structures and objects where stains would be objectionable. All necessary precautions shall be taken to protect the traveling public and vehicles from damage due to drifting spray.

(B) Anchorage by Crimping:

Except as specified above in 3.04(A), crimping shall be required for all straw mulched areas. Straw mulch shall be anchored into the soil with a heavy disc. Discs shall be flat and serrated, with at least 1/4 inch thickness having dull edges, and spaced no more than nine (9) inches apart. Straw mulch shall be anchored to a depth of at least two (2) inches and shall not be covered with an excessive amount of soil. Anchoring operations shall be across the slopes where practical, with no more than two (2) passes of the anchoring equipment. Immediately following the crimping operation, the crimped area shall be tacked as specified in Subsection 3.04(C) below.

(C) Anchorage by Tacking:

Straw mulch shall be anchored by tacking, using a slurry consisting of a minimum of 150 pounds of tacking agent, 500 pounds of thermally refined wood fiber mulch, and 300 gallons of water per acre. The contractor may increase the quantities of components to ensure the stability of the straw mulch to provide erosion control during the 45 calendar-day maintenance period at no additional cost to the Department.

3.05 Hydraulically Applied Straw Mulch with Tacking Agent:

Areas seeded but not practical for straw mulch, as determined by the Engineer, shall have hydraulically applied straw mulch with tacking agent applied at the variable rates shown in the Table 5 below.

TABLE 5			
Slope (H:V)	Hydraulically Applied Straw Mulch (pounds per acre - dry weight)	Tacking Agent (pounds pure mucilage per acre - dry weight)	Thermally-Refined Wood Fiber (pounds per acre - dry weight)
Flat to 6:1	2,000	150	400
From greater than 6:1 to 3:1	2,500	150	500
Greater than 3:1	3,000	200	600
Erosive Soil Slopes or Highly Erosive Areas*	3,500	250	700
* As determined by Engineer			

The contractor shall submit a batch (tank) mix quantity schedule for mulch application to the Engineer for approval prior to mixing hydraulically applied straw mulch, thermally-refined wood fiber, and tacking agent in a slurry. Batch mixing and coverage will be monitored throughout the seeding operations. The contractor shall coordinate the mixing and application operations with the Engineer in advance of all mixing. Fertilizer or seed shall not be mixed into any slurry for temporary erosion control mulch application.

3.06 Shoulder Build-up Areas - Edge of Pavement Build-up Areas:

Seeding shall be applied to all new earthen and milled asphaltic concrete edge of pavement build-up areas. Edge of pavement build-up areas shall be tilled two (2) inches deep from the toe of AC wedge to the toe of the edge of pavement build-up area prior to seeding.

After the two-inch tillage is complete, compost, fertilizer, seeding, and mulching shall be done in three (3) separate steps. For the first step, fertilizer and compost shall be broadcast evenly over both types of edge of pavement build-up areas. For the next step, seed shall be applied by hydroseeding for both types of areas. For the third step, seeded edge of pavement build-ups comprised of milled asphaltic concrete shall have hydraulically applied straw mulch and tacking agent applied, and earthen edge of pavement build-up areas shall have straw mulch or hydraulically applied straw mulch applied, with a tacking agent in either case. No crimping shall be required.

The application rate of hydraulically applied straw mulch and tacking agent shall be as specified in Table 5 above.

3.07 Seeding Acceptance:

After application the Engineer will inspect seeded areas or sub-areas for conformance to the contract requirements. The contractor shall correct, to the satisfaction of the

Engineer, any areas not conforming to the specifications. The 45-day maintenance period will begin upon acceptance of the area by the Engineer.

The contractor shall maintain and stabilize each area or sub-area, including edge of pavement build-up areas, for a minimum period of 45 calendar days after application of the seeding and mulching materials, and acceptance by the Engineer. Any areas damaged from erosion, or that have less than 90 percent of applied mulch remaining, shall be re-seeded, re-mulched, and re-tacked at no additional cost to the Department.

Except for projects with Landscape Establishment, seeding shall be completed, including the 45 calendar-day maintenance period, before the end of the contract time, or sooner if required in the SWPPP or elsewhere in the contract documents. Seeding used as part of a landscape project shall be completed, including the 45 calendar-day maintenance period, before the end of the Construction Phase.

4.0 Method of Measurement:

Seeding (Class II) will be measured by the acre, to the nearest one acre of ground surface seeded. Measurements will be along the ground surface for the areas seeded and mulched, as approved by the Engineer.

5.0 Basis of Payment:

The accepted quantities for Seeding (Class II), measured as provided above, will be paid in two (2) phases corresponding to the application stage and the 45 calendar-day maintenance stage.

Upon completion of the application stage and acceptance by the Engineer, the contractor will be paid 70 percent of the contract bid price per acre for the completed work. Such price will be considered full compensation for furnishing and applying the contract-specified seed mix, fertilizers, soil amendments, tillage, mulch materials, and tacking agent, all required testing, and all equipment and labor required to complete the work as specified herein.

Upon completion of the 45 calendar-day maintenance stage, and acceptance by the Engineer, the contractor will be paid 30 percent of the contract bid price per acre for the completed work. Such price will be considered full compensation for seeding maintenance, including all equipment, labor, and materials required to correct deficiencies in seeded, mulched areas, as specified herein.

No measurement or payment will be made for the mobilizations required to apply and stabilize the seeding for each area or sub-area, as specified herein, the cost being considered as included in the contract price for Seeding (Class II).

An adjustment to the contract will be made if a contractor-requested seed substitution is approved as specified in Subsection 2.02(B) above.

(810ERCON, 3/24/11)

SECTION 810 - EROSION CONTROL AND POLLUTION PREVENTION:

810-2.06(A) General: the first paragraph of the Standard Specifications is revised to read:

Sediment logs, sediment wattles, and fiber rolls shall be manufactured or constructed rolls of fiber matrix, secured with netting, and used for the purpose of controlling erosion by slowing high flow water velocity and trapping silt sediments. Netting for fiber rolls and sediment wattles shall have a minimum durability of one year after installation, and shall be tightly secured at each end of the individual rolls. All wheat straw used in sediment logs, sediment wattles, and fiber rolls shall comply with the requirements of Subsection 810-2.05(B).

ITEM 8101018 - EROSION CONTROL (STABILIZED CONSTRUCTION ENTRANCE/EXIT GRAVEL PAD):

Description:

The placement of Erosion/Sediment Control Gravel Pad Best Management Practice (BMP) for Stabilized Construction Entrance/Exit is being provided to assist in controlling and minimizing the transportation of debris/soil/dust from the disturbed project site onto the adjacent roadways/surface streets or Waters of the US. The fractured/crushed Gradation C rocks and associated nonwoven separation fabric will be required to be completely removed at the completion of the project. The contractor, in conjunction with the Resident Engineer, shall determine the locations of the construction entrance/exit. Multiple Stabilized Construction Entrance/Exit Gravel Pads may be installed at no additional cost to the Department, with the approval of the Engineer, or the multiple Stabilized Construction Entrance/Exit Gravel Pads may be relocated at no additional cost to the Department, with the approval of the Engineer, as the project progresses.

Construction Requirements:

The bed for the rock mulch shall be shaped and leveled to provide even surfaces and at a depth to accommodate the rock size as well as depth of rock materials specified on the plans.

Rock materials shall be sound and durable, clean and washed angular shape aggregate/gravel materials and free of silt/dust, seams as well as free of coatings, and of such characteristics that they will not disintegrate when subjected to the action of water. Rock materials shall also conform to ADOT Standard Specification for the Gradation C Rock Mulch. The Bulk Specific Gravity (Saturated Surface Dry - SSD) shall be determined in accordance with the requirements of AASHTO T 85 and shall be

a minimum of 2.4. Rock materials installed in place shall be well graded, angular crushed rocks. Control for the rock gradation will be by visual inspection of the Engineer.

The source from which the rock materials will be obtained shall be selected well in advance of the time when it will be required in the work. The acceptability of the rock materials will be determined by the Engineer. If testing is required, suitable samples of rock shall be taken in the presence of the Engineer at least 25 days in advance of the time when its use is expected. The approval of some rock fragments from a particular quarry site shall not be construed as constituting the approval of all rock fragments taken from that quarry.

The finished surface rock materials may be placed by dumping and spreading in layers by bulldozers or other suitable equipment. Placement depth shall be six (6) to twelve (12) inches based on the necessities of construction vehicle/equipment as per the approval of the Engineer.

Install nonwoven fabric when water is applied for construction vehicle/equipment cleaning on gravel pad. Edge treatment trenching and nonwoven fabric shall not be required if NO wash water is used for vehicle/equipment cleaning.

If installed, fabric used below the angular crushed rocks shall comply with ADOT Standard Specifications Subsection 1014-4.04 for Nonwoven Very High Survivability Fabric.

Bury the edge of Nonwoven Very High Survivability Fabric in the installation trench a minimum of forty-nine inches (49") along perimeter of gravel pad as shown in the Detail. The section of the trench shall be a minimum of 18" (depth) X 12" (width). Bury Nonwoven Very High Survivability Fabric along the sides and bottom of the trench to form a "U".

The contractor shall remove and legally dispose from the site all rock materials and fabric associated with this element of work within the time frame as approved by the Engineer.

The contractor may propose alternative methods of the Stabilized Construction Entrance/Exit Erosion/Sediment Control BMP at no additional cost to the Department. If applied, shop drawings shall be submitted to the Engineer for approval.

Method of Measurement:

Item 8101018 - EROSION CONTROL (STABILIZED CONSTRUCTION ENTRANCE/EXIT GRAVEL PAD) will be measured by the Square Yard installed. Measurement will not include any separate measurement of the nonwoven separation fabric or removal and disposal of materials which are being considered an incidental cost to this item of work.

Basis of Payment:

The accepted quantities of Item 8101018 - EROSION CONTROL (STABILIZED CONSTRUCTION ENTRANCE/EXIT GRAVEL PAD) measured as provided above, will be paid for at the contract price per Square Yard, which price shall be full compensation for the work, complete in place, including grading area to accept rocks, excavating, furnishing and placing material, removing and disposing of all materials and backfilling, and re-compacting and all other work specified shall be considered as included in the unit cost.

(901MOBE, 09/18/12)

SECTION 901 MOBILIZATION:

901-5 Basis of Payment: of the Standard Specifications is revised to read:

Payment for mobilization, measured as provided above, will be made at the contract lump sum price, which shall be full compensation for supplying and furnishing all materials, facilities and services and performing all the work involved as specified herein.

Partial payments under this item will be made in accordance with the following provisions. Reference herein to the adjusted contract shall mean the original contract amount exclusive of mobilization:

The first payment of the lump sum price for mobilization will be paid after the Preconstruction Conference provided that all submissions required under Subsection 108.03 are submitted by the contractor at the Preconstruction Conference to the satisfaction of the Engineer. The amount paid for the first partial payment will be in accordance with Table 901-1.

The second payment of the lump sum price for mobilization will be made when the Engineer has determined that a significant amount of equipment has been mobilized to the project site which will be used to perform portions of the contract work. The amount paid for the second partial payment will be in accordance with Table 901-1.

The third payment of the lump sum price for mobilization will be made on the first estimate following completion of five percent of the adjusted contract. Such percentage determination will not include partial payments for material on hand. The amount paid for the third payment will be in accordance with Table 901-1.

The fourth payment of the lump sum price for mobilization will be made on the first estimate following completion of 10 percent of the adjusted contract. Such

percentage determination will not include partial payments for material on hand. The amount paid for the fourth payment will be in accordance with Table 901-1.

The total sum of all payment shall not exceed the original contract lump sum price for mobilization, regardless of the fact that the contractor may have, for any reason, shut down its work on the project or moved its equipment away from the project and back again.

TABLE 901-1 AMOUNT ALLOWED FOR MOBILIZATION DURING THE LIFE OF THE CONTRACT			
Contract	Contract % Of Basis Of Payment		
Amount: \$	Contract		
		25% of the lump sum price for	
0 - 5,000,000	12% *	mobilization or 3% of the original	
		contract amount, whichever is less.	
	25% of the lump sum price for		
5,000,000 +	10% *	mobilization or 2.5% of the original	
		contract amount, whichever is less.	
* If the price bid for mobilization exceeds this percentage, any			
excess will be paid to the contractor upon completion of the			
contract.			

The adjustment provisions in Section 104 and the retention of funds provisions in Section 109 shall not apply to the item of mobilization.

When other contract items are adjusted as provided in Section 104, and if the costs applicable to such items of work include mobilization costs, such mobilization costs will be considered as recovered by the contractor in the lump sum price paid for mobilization, and will be excluded from consideration in determining compensation under Section 104.

When mobilization is not included as a contract item, full compensation for any necessary mobilization required will be considered as included in the prices paid for the various contract items involved and no additional compensation will be made.

(905GRDRL, 12/14/09)

SECTION 905 - GUARDRAIL:

905-3.05 Reconstruct Guardrail: of the Standard Specifications is revised to read:

(A) General:

Existing guardrail, guardrail transitions, tangent and flared guardrail terminals, end anchors, and other guardrail systems shall be removed and reconstructed at the locations shown on the project plans, and in accordance with the provisions specified herein for new construction.

Guardrail shall be reconstructed in accordance with either Subsection 905-3.05(B) or 905-3.05(C).

For reconstructed guardrail transitions, tangent and flared guardrail terminals, end anchors, and other guardrail systems, all components shall be completely removed and then reconstructed using existing posts, blocks, and hardware, unless otherwise specified herein.

Reconstructed tangent and flared guardrail terminals and end anchors shall be installed with new foundation tubes.

Unless otherwise specified herein, where existing posts include a concrete foundation, the concrete foundation shall be fully removed and the hole backfilled with moist soil in compacted lifts, as approved by the Engineer. No separate payment will be made for removal of concrete foundations, or the subsequent backfill and compaction, the cost being considered as included in the contract item.

All guardrail components to be re-used shall be removed in such a manner as to prevent damage to and minimize the loss of the components.

Items designated to be reused which are lost, damaged or destroyed as a result of the contractor's operations shall be repaired or replaced by the contractor at no additional cost to the Department.

If any materials designated for reconstruction are deemed by the Engineer to be unsuitable for reuse or if the quantities of existing materials are insufficient to complete the work, the contractor shall furnish new materials in sufficient quantities to complete the work and the cost of furnishing such materials will be paid for in accordance with the provisions of Subsection 109.04.

Existing posts, blocks, rail elements, or hardware which are not required for guardrail reconstruction or which the Engineer deems unsuitable for reconstruction, shall be removed and disposed of as directed by the Engineer.

(B) Reconstruct Guardrail With Existing Materials:

When reconstruct guardrail with existing materials is specified, all guardrail components shall be completely removed and then reconstructed using existing rail elements, posts, blocks, and hardware.

Where new bolt holes in reused rail elements are permitted and approved by the Engineer, the holes shall be made by drilling or punching. Flame-cut bolt holes will not be permitted. All metal cut in the field shall be cleaned and painted in accordance with Subsection 905-3.01.

(C) Reconstruct Guardrail With New Posts, Blocks, and Hardware:

When reconstruct guardrail with new posts, blocks and hardware is specified, all guardrail components shall be completely removed and then reconstructed using existing rail elements, and new posts, blocks, and hardware.

Nested Guardrail: the second paragraph of the Standard Specifications is revised to read:

Nested guardrail shall be defined as additional steel W-beam sections attached as an appurtenance to the normal guardrail, as shown on the plans.

Method of Measurement: the seventh paragraph of the Standard Specifications is revised to read:

Nested guardrail, Type 1, 2, or 3, attached as an appurtenance to new or reconstructed guardrail, shall be measured by the linear foot of additional steel W-beam attached to the normal guardrail to provide a complete installation, as shown on the plans. Such measurement shall be in accordance with the pay limits shown on the plans, and shall be separate from and in addition to the quantity of normal guardrail.

905-5 Basis of Payment: the seventh, eighth, ninth, and tenth paragraphs of the Standard Specifications are revised to read:

The accepted quantities of nested guardrail, Type 1, 2, or 3, comprised of additional steel W-beam attached to the normal guardrail, measured as provided above, will be paid for at the contract unit price per linear foot, complete in place. Such payment for nested guardrail shall be separate from the price paid for the normal guardrail specified above.

The accepted quantities of bolted guardrail anchors, measured as provided above, will be paid for at the contract unit price each, and shall be full compensation for the work,

complete in place, including steel brackets, hardware, excavation, backfill, removing and replacing surfacing, cutting and fitting steel beam posts or timber posts, drilling anchor bolt holes in steel posts, timber posts and box culverts, and disposal of surplus materials.

The accepted quantities of construct guardrail, guardrail transitions, and end anchors from salvage, measured as provided above, will be paid for at the contract unit price, complete in place, including all new guardrail delineation, removal of existing delineation as necessary, excavation, backfill and disposal of surplus or unusable materials.

The accepted quantities of reconstruct guardrail with existing materials, measured as provided above, will be paid for at the contract unit price, complete in place, including all new guardrail delineation, removal of existing delineation as necessary, excavation, backfill and compaction, and disposal of surplus or unusable materials.

The accepted quantities of reconstruct guardrail with new posts, blocks, and hardware, measured as provided above, will be paid for at the contract unit price, complete in place, including all new posts, blocks, and hardware, new guardrail delineation, removal of existing delineation as necessary, excavation, backfill and compaction, and disposal of surplus or unusable materials.

The accepted quantities of reconstruct guardrail transitions, tangent and flared guardrail terminals, and end anchors, measured as provided above, will be paid for at the contract unit price, complete in place, including new guardrail delineation, removal of existing delineation as necessary, excavation, backfill and compaction, and disposal of surplus or unusable materials. Payment for reconstructing end anchors, and tangent and flared guardrail terminals, will include all costs for providing and installing new foundation tubes.

The contractor will be paid in accordance with the provisions of Subsection 109.04 for furnishing new posts, blocks, rail elements or hardware to replace components deemed by the Engineer unsuitable for reuse, or to supplement insufficient existing quantities for reconstructing the various types of guardrail, or for constructing the various types of guardrail from salvage.

(916EMBCB, 7/01/14)

SECTION 916 EMBANKMENT CURB:

Description: of the Standard Specifications is revised to read:

The work under this section shall consist of furnishing all materials and constructing Portland cement concrete embankment curbs at the locations shown on the project plans or otherwise designated in accordance with the details shown on the plans and the requirements of the specifications.

916-2 Materials: the second paragraph of the Standard Specifications is revised to read:

Fine aggregate and coarse aggregate shall conform to the requirements of Subsection 1006-2.03. The designated size of coarse aggregate shall be No. 8, No. 7, No. 67, or No. 57.

ITEM 9240010 - FORCE ACCOUNT WORK (ABC TECHNOLOGY SHOWCASE)

Description:

The work under this item shall consist of providing on-site accommodations and a safe viewing area for the Accelerated Bridge Construction (ABC) technology showcase event during bridge construction.

Construction Requirements:

The contractor shall provide on-site accommodations and a safe viewing area of the construction activity within ADOT Right-of-Way as directed by the Engineer for approximately 30 to 40 delegates consisting of project owners, stakeholders and design team members during the 96-hour roadway closure period for bridge construction. The accommodations are to include the following:

- Personal Safety Devices (PSD)
- temporary shade structure
- temporary seating
- portable toilet
- hand & eye washing station
- bottled water
- vehicle parking area
- trash can(s)
- first aid kit
- heat source/station if temperatures are anticipated to fall below 65°F
- On-site coordinator

Coordination:

The Engineer shall provide the final number of delegates, and method(s) of transport/number of vehicles that are anticipated no later than three weeks prior to the 96-hour roadway closure period.

The on-site coordinator should be easily recognizable from other workers through distinguishable clothing as deemed appropriate by the contractor and approved by the Engineer.

The on-site coordinator shall not carry out additional construction-related functions during the showcase, unless a back-up coordinator is readily available.

The on-site coordinator shall conduct a coordination and safety meeting for the delegates to go over pertinent information and situational awareness as it relates to the project and the manner in which they are to conduct themselves that will not impeded the progression of work.

The on-site coordinator, contractor's staff and the subcontractors shall have full authority to direct any delegate to any area, prevent any delegate from entering an area, and stop any delegate activity that would negatively impact the progress of work or the safety of the site at any time for any reason.

Pre-Showcase:

The on-site coordinator shall work with the Engineer to preview the site to identify and rectify any identifiable tripping and/or safety hazards to the best extent possible. The site shall be free from any derogatory and offensive language, signs, and graffiti. Use of offensive language and derogatory statements or actions shall be discouraged during the showcase. The on-site coordinator shall communicate the need for additional safety awareness among the contractor's and subcontractor's staff.

Personal Safety Devices:

The amount and type of Personal Safety Devices (PSD) required will be determined by the contractor and coordinated with the On-site coordinator and Engineer three weeks prior to the 96-hour roadway closure period.

PSDs shall include, but not be limited to, the following:

- Hard hats
- Eye protection
- Safety Vest
- Stickers/Ribbons, or other means, that can be used to easily identify and distinguish delegates from other on-site personnel.

Release Agreements:

The contractor may require the signature of indemnity release agreements. Such agreements shall be provided to the Engineer for review and concurrence three weeks prior to the 96 hour roadway closure period. Obtaining signed agreements will be the responsibility of the On-site coordinators. Copies of signed agreements shall be provided to the Engineer.

Method of Measurement:

Force Account Work (ABC Technology Showcase) will be measured on a Force Account basis in accordance with the requirements of Subsection 109.04 of the Standard Specifications and these Special Provisions.

Basis of Payment:

Payment for Force Account Work (ABC Technology Showcase) will be the actual cost as shown on the invoice submitted by the contractor plus a five percent mark-up, as follows:

Sub-total = Invoice x 1.05

Also, an amount equal to 65 percent of the Sub-total, as determined above, multiplied by the applicable sales tax rate will be added to the Sub-total. Finally, an amount equal to 0.50 percent of the Sub-total will be added for the Performance and Payment Bond. The total contractor payment (TCP) will be as follows:

 $TCP = (Sub-total) + (0.65 \times Sub-total \times sales tax rate) + (0.005 \times Sub-total)$

The on-site coordinator will be paid in accordance with Subsection 109.04(D)(1) of the Standard Specifications.

ITEM 9240046 - MISCELLANEOUS WORK (CONSTRUCT CLOSURE POURS):

Description:

The work under this section shall consist of furnishing all materials and constructing closure pours to the forms, shapes and dimensions shown on the Project Plans and to the lines and grades established by the Engineer and in accordance with the requirements of the Standard Specifications and these Special Provisions.

Materials:

The Contractor shall develop a high early strength concrete mix design for use in the longitudinal closure pours.

The high early strength concrete shall conform to the requirements of Section 1006 of the Standard Specifications and the following criteria:

1. Use Portland cement conforming to AASHTO M 85 with compatible admixtures and air entraining agent.

- Water-cementitious material ratio shall not exceed 0.4 by weight, including water in the admixture solution and based on saturated surface dry condition of aggregates.
- Use a maximum size coarse aggregate of ¾".
- 4. The amount of entrained air shall be per Section 1006 of the Standard Specifications.
- 5. A slump test shall be developed as part of the QC plan and shall address changing environmental conditions.
- 6. High early strength concrete shall achieve a minimum compressive strength of 3,000 psi at 6 hours after the final set. The minimum 28-day compressive strength shall be 4500 psi.
- 7. A shrinkage reducing admixture shall be added to the concrete mix according to the manufacturer's recommendation such that there will be no cracks at 14 days in the sample tested per AASHTO T334. A shrinkage reducing admixture shall be tested by an approved testing lab and meet the requirements of ASTM C494-10 Type S, except that in Table 1 length change shall be measured as: Length Change (percent of control) shall be a minimum of 35% less than that of the control. Table 1 Length Change (increase over control) shall not apply. Shrinkage reducing admixtures shall not contain expansive metallic materials.
- 8. The maximum allowable total chloride content in concrete shall not exceed 0.1% by weight of cement.

Proposed mix design with data sheets and trial batches shall be submitted to the Engineer for review and approval.

All tests necessary to demonstrate the adequacy of the concrete mix shall be performed by the Contractor, including, but not limited to: slump, air content, temperature, initial set and final set (AASHTO T197). Compressive strength tests shall be determined on field cured cylinders (6" x 12" cylinders) at 9 hours, 12 hours, 15 hours, 18 hours, 24 hours, 30 hours, 36 hours, 42 hours, 2 days and 3 days, and standard cured cylinders at 7 days and 28 days. Additionally, a confined shrinkage test as outlined in the AASHTO T334 - Practice for Estimating the Crack Tendency of Concrete shall be performed by an independent testing company.

Construction Requirements:

All work shall conform to Section 601 of the Standard Specifications and other applicable sections and subsections of the Standard Specifications, these Special Provisions and Project Plans unless noted otherwise. Closure pours shall be finished to match prefabricated deck unit slab finishes.

Curing Methods

The concrete curing methods shall be developed by the Contractor as part of the QC plan. The curing methods used in the production placements shall be the same as the curing methods used for the trial placement.

High Early Strength Concrete Crack Inspection

The Contractor shall document the location and frequency of cracks on the closure pours (number of cracks per square foot). Cracks greater than 0.016 inches in width shall be repaired as required by the membrane waterproofing manufacturer The Contractor shall develop repair procedures as part of the QC plan.

Method of Measurement:

Item 9240046 – Miscellaneous Work (Construct Closure Pours) will be measured per cubic yard, measurement will be made in accordance with the dimensions shown on the Project Plans or such other dimensions as may be ordered in writing by the Engineer. No deduction will be made for the volume occupied by reinforcing steel or structural steel.

Basis of Payment:

The accepted quantity of Item 9240046 – Miscellaneous Work (Construct Closure Pours), measured as provided above, will be paid at the contract price per cubic yard. The price shall be full compensation for the work complete as hereinbefore specified.

The contract price paid for closure pour concrete shall include full compensation for furnishing all labor, materials, tools, equipment, and incidentals and for doing all work involved in furnishing, placing, and curing closure pour concrete and transporting and erecting falsework, and forms, to provide a concrete closure pour complete in place as shown on the Project Plans, as specified herein, and as directed by the Engineer.

ITEM 9240047 – MISCELLANEOUS WORK (GEOGRID REINFORCED BACKFILL):

Description:

The work under this item consists of constructing geogrid reinforced backfill at the locations and in accordance with the details as shown on the Project Plans and these Special Provisions.

This item of work includes any necessary backfill material and geogrid as described herein and on the Project Plans.

Materials:

Backfill:

The backfill material shall be supplied in accordance with and conform to the material requirements of Subsection 303-2 of the Standard Specifications and these Special Provisions. The backfill material shall be AASHTO #57 Coarse Aggregate Stone with

the following gradation and maximum PI (Plasticity Index) of 5 determined in accordance with the requirements of AASHTO T 90.

Sieve Size	Percent Passing
1-1/2"	100%
1"	95-100%
1/2"	25-60%
#4	0-10%
#8	0-5%

Notes:

- (1) The percentage, by weight, passing each sieve will be determined in accordance with the requirements of Arizona Test Method 201.
- (2) Resistance to abrasion for Class 1 through Class 4 aggregate will be determined in accordance with the requirements of AASHTO T 96 and shall meet the following requirements:

Maximum loss of 9 percent at 100 revolutions Maximum loss of 40 percent at 500 revolutions

Geogrid:

The geogrid material shall be supplied in accordance with and conform to the material requirements of Subsections 1014-1 and 1014-3 of the Standard Specifications. Geogrid packaging, handling and storage shall be in accordance with the requirements of Subsection 306-2.02 of the Standard Specifications.

Separation Geotextile Fabric:

The separation geotextile fabric shall be supplied in accordance with and conform to the material requirements of Subsections 1014-1 and 10414-4 of the Standard Specifications. The separation geotextile fabric used shall be Moderate Survivability Fabric per the requirements of Subsection 1014-4.02 of the Standard Specifications. Separation geotextile fabric packaging, handling and storage shall be in accordance with the requirements of Subsection 208-2.02 of the Standard Specifications.

Construction Requirements:

All work shall conform to Subsections 208-3, 306-3 and other applicable sections and subsections of the Standard Specifications, these Special Provisions and Project Plans unless noted otherwise.

Method of Measurement:

Item 9240047 – Miscellaneous Work (Geogrid Reinforced Backfill) will be measured by the cubic yard of material based on the volume calculated from the pay limits shown on the Project Plans.

Basis of Payment:

The accepted quantities of Item 9240047 – Miscellaneous Work (Geogrid Reinforced Backfill), measured as provided above, will be paid for at the contract unit price. The price shall be full compensation for the work complete as hereinbefore specified.

No measurement or payment will be made for furnishing and installing geogrid, the cost being considered as included in the cost of contract items.

No measurement or payment will be made for furnishing and installing separation geotextile fabric, the cost being considered as included in the cost of contract items.

No measurement or payment will be made for furnishing and installing geogrid reinforced backfill drainage systems, the cost being considered as included in the cost of contract items.

ITEM 9240119 - MISCELLANEOUS WORK (PREFABRICATED INTERIOR DECK UNIT):

ITEM 9240120 - MISCELLANEOUS WORK (PREFABRICATED EXTERIOR DECK UNIT):

Description:

Furnish, erect, and install prefabricated superstructure deck units including interior deck units and exterior deck units, herein referred to as deck unit(s), for bridges including all necessary materials and equipment to complete the work as shown on the Project Plans. The deck units shall be prefabricated using a concrete decked steel stringer system as shown in the Project Plans.

Use of cast- in-place construction will not be considered for substitution.

Prefabricated Interior Deck Unit:

Includes steel girders, stiffeners, diaphragms, shear studs, lifting anchors, hardware, connectors, shear keys, neoprene erection pads, grout, concrete slab, reinforcing, and bridge deck texturing.

Prefabricated Exterior Deck Unit:

Includes steel girders, stiffeners, diaphragms, shear studs, lifting anchors, hardware, connectors, shear keys, neoprene erection pads, grout, concrete slab, reinforcing, and bridge deck texturing.

Submittals

Assembly Plan:

Prepare an assembly plan in accordance with the requirements of Subsection 105.03 of the Standard Specifications.

Sequence of construction shall be as shown in the Project Plans. Deviations shall be submitted to the engineer for approval prior to assembly in the field.

The assembly plan shall include, but not necessarily be limited to, the following:

- A work area plan, depicting utilities overhead and below the work area, drainage inlet structures, protective measures, etc.
- Details of all equipment that will be employed for the assembly of the superstructure.
- Details of all equipment to be used to lift deck units including cranes, excavators, lifting slings, sling hooks, jacks, etc. Include crane locations, operation radii, lifting calculations, etc.
- Computations to indicate the magnitude of stress in the deck units during erection and to demonstrate that all of the erection equipment has adequate capacity for the work to be performed.
- Detailed sequence of construction and a CPM schedule for all operations.
 Account for setting and cure time for any grouts and concrete closure pours.
- Methods of providing temporary support of the deck units. Include methods of adjusting, bracing and securing the deck unit after placement.
- Procedures for controlling tolerance limits.
- Methods for leveling any differential camber between adjacent deck units prior to placing closure pour.
- Methods of forming, placing and curing closure pours.
- Method for diamond grinding to achieve deck profile.
- Method for providing bridge deck texturing.

Shop Drawings for Deck Units:

Prepare shop drawings in accordance with the requirements of Subsection 105.03 of the Standard Specifications.

The shop drawings shall include, but not necessarily be limited to, the following:

- Show all lifting inserts, hardware, or devices and locations on the shop drawings for Engineer's approval.
- Show any leveling inserts in the deck and include the leveling procedure for deck units.
- Show minimum compressive strength attained for concrete slab prior to handling the deck units.
- Show details of structural steel, shear connectors and bracing.

Do not order materials or begin work until receiving final approval of the shop drawings. The Engineer will reject any deck unit fabricated before receiving written approval, or any deck units that deviate from the approved drawings. The Contractor shall be responsible for costs incurred due to faulty detailing or fabrication.

<u>Defects and Breakage of Prefabricated Elements:</u>

Submit proposed written repair procedures for approval.

Materials:

Concrete:

Concrete slab: Concrete material shall be supplied in accordance with and conform to the material requirements of Subsection 601-2 of the Standard Specifications.

Closure Pour: Concrete material shall be supplied in accordance with and conform to the Special Provisions for ITEM 9240046 – MISCELLANEOUS WORK (CONSTRUCT CLOSURE POURS) and the requirements of the Project Plans.

Reinforcing Steel:

Reinforcing steel material shall be supplied in accordance with and conform to the material requirements of Subsection 601-2 of the Standard Specifications.

Structural Steel.

Structural steel material shall be supplied in accordance with and conform to the material requirements of Subsection 604-2 of the Standard Specifications and the requirements of the Project Plans.

High-Strength Bolts, Nuts, and Washers.

High-strength bolts, nuts and washers shall be supplied in accordance with and conform to the material requirements of Subsection 604-2 of the Standard Specifications and the requirements of the Project Plans.

Welding.

Welding shall be in accordance with and conform to the requirements of Subsection 604-3 of the Standard Specifications.

Neoprene Erection Pad.

Neoprene erection pads shall be of 60 durometer neoprene, conform to Section 1013 of the Standard Specifications and as required in the Project Plans.

Construction Requirements:

Quality Assurance:

Fabrication of structural steel plate girders provided as part of the deck units shall be completed in accordance with the requirements of Section 604 of the Standard Specifications. Placement of the concrete slab provided as part of the deck units shall be completed in accordance with the requirements of Section 601 of the Standard Specifications. In addition, site casting shall conform to the Alternate Site Casting provisions listed in the Project Plans and procedures must be approved by the Engineer prior to any deck unit fabrication.

Permanently mark each deck unit with date of fabrication, supplier identification and deck unit identification. Stamp markings in fresh concrete.

Prevent cracking or damage of concrete slab during handling and storage.

Replace defects and breakage of concrete slab according to the following:

- Deck units that sustain concrete damage or surface defects during fabrication, handling, storage, hauling, or erection are subject to review or rejection.
- Obtain approval before performing concrete repairs.
- Concrete repair work must reestablish the deck unit's structural integrity, durability, and aesthetics to the satisfaction of the Engineer.
- Determine the cause when damage occurs and take corrective action.
- Failure to take corrective action, leading to similar repetitive damage, can be cause for rejection of the damaged deck unit.
- Cracks that extend to the nearest reinforcement plane and fine surface cracks that do not extend to the nearest reinforcement plane but are numerous or extensive are subject to review and rejection.

Deck units will be rejected for any of the following reasons:

- Fabrication not in conformance with the contract documents.
- Full depth cracking of concrete and concrete breakage that is not repairable to 100% conformance to the actual product are cause for rejection.
- Camber that does not meet the requirements required by the Project Plans or shop drawings.
- Honeycombed texture.
- Dimensions not within the allowable tolerances specified in the contract documents.
- Defects that indicate concrete proportioning, mixing and molding not conforming to the contract documents.
- Damage during storage, transportation, erection, or construction determined to be significant by the Engineer.

Construct deck units to the following tolerances:

 Deck surfaces must meet a 1/8 inch in 10-foot straightedge requirement in longitudinal and transverse directions. Control of camber during fabrication is required to achieve ride quality.
 Differences in camber between adjacent deck units shall not exceed 1/4 inch before shipping to the site. Establish the differential camber by pre-assembling the deck units as required herein.

The quality control file will contain at least the following information:

- Deck unit identification.
- Date and time of fabrication of concrete pour.
- Concrete cylinder test results.
- Quantity of used concrete and the batch printout.
- Form-stripping date and repairs if applicable.
- Location/number of blockouts and lifting inserts.
- Temperature and moisture of curing period.
- Document lifting device details, requirements, and inserts.

Fabrication:

Concrete slab shall conform to Section 601 of the Standard Specifications. Site casting shall conform to the Alternate Site Casting provisions listed in the Project Plans and materials and procedures must be approved by the Engineer prior to any deck unit fabrication.

Concrete slab forms shall be well constructed, carefully aligned, clean, substantial, and firm, and securely placed and fastened together to provide a level, true riding surface. The deck unit supports and deflection control shall be checked prior to pouring and monitored throughout the pouring process. Holes, cutouts, anchorage, reinforcement, and any other related details shown on the Project Plans shall be provided for in the deck units.

Do not place concrete in the forms until the Engineer has inspected the form and has approved all materials and the placement of the materials in the form.

Provide the Engineer a tentative casting schedule at least two weeks in advance to make inspection and testing arrangements. A similar notification is required for the shipment of deck units to the job site.

Finish the concrete slab according to Section 601 of the Standard Specifications. The top surface (wearing surface) of the concrete slab shall have a texture applied conforming to Subsection 601-3.05 of the Standard Specifications.

Forms shall not be removed until the concrete has reached the required minimum compressive strength of 4500 psi.

The prefabricated superstructure shall be pre-assembled to assure proper match between deck units to the satisfaction of the Engineer before shipping to the job site. The procedure for leveling any differential camber shall be established during the pre-assembly and approved by the engineer. The deck units shall be matched as closely as

possible for camber, and match-marked. Dimensions shall be provided to the Contactor for setting precast substructure elevations.

Handling, Storing, and Transportation:

Handling and Storage

- Follow Chapter 5 of the PCI Design Handbook for handling and erection bracing requirements.
- Deck units damaged during handling and storage will be repaired or replaced at the Engineer's direction at no cost to the Department.
- Deck units shall be lifted at the designated points by approved lifting devices properly attached to the deck unit and proper hoisting procedures. The Contractor is responsible for handling stresses in the deck units and shall include all necessary precast concrete modifications to resist handling stresses on the shop drawings. The Engineer may institute an instrumentation program to monitor handling and erection stresses in the deck units. The costs for the instrumentation and monitoring, if performed, will be paid for separately by the Department and are not included in the bid prices for the deck units. The contractor shall provide the necessary cooperation for the instrumentation program.
- Storage areas shall be smooth and well compacted to prevent damage due to differential settlement.
- Deck units shall be protected from freezing temperatures (32°F) for 5 days or until the concrete slab attains design compressive strength detailed on the Project Plans, whichever comes first. Do not remove protection any time before the units attain the specified compressive strength when the surrounding air temperature is below 20°F.
- Deck units may be loaded on a trailer as described above. Shock-absorbing cushioning material shall be used at all bearing points during transportation. Tie-down straps shall be located at the lines of blocking only.
- The deck units shall not be subject to damaging torsional, dynamic, or impact stresses.

Transportation

- A deck unit shall not be transported from the casting yard until the concrete slab attains the minimum 28 day compressive strength specified in the Project Plans as shown by test cylinders cured in accordance with AASHTO T 23, and a minimum of 7 days has elapsed from casting of the precast concrete.
- A 48-hour notice of the loading and shipping schedule shall be provided to the Engineer.
- Transport deck units horizontal with steel beams on bottom side for support.
 Support the deck units at approximately the same points they will be supported when installed.
- Material, quality and condition after shipment will be inspected after delivery to the construction site, with this and any previous inspections constituting only partial acceptance.

General Procedure for Installation of Deck Units:

Do not place deck units on precast substructure until the compressive test results for the precast substructure connections have reached the required minimum values.

Survey the top elevation of the precast concrete substructures. Establish working points, working lines, and benchmark elevations prior to placement of all deck units.

Clean bearing surface before deck units are erected.

Lift and erect deck units using lifting devices as shown on the shop drawings in conformance with the assembly plans.

Set deck unit in the proper location. Survey the top elevation of the deck units. Check for proper alignment and grade within specified tolerances. Approved neoprene pads shall be used between the precast abutment seats and the girder to compensate for minor differences in elevation between deck units and approach elevations. Follow match-marks.

Temporarily support, anchor, and brace all erected deck units as necessary for stability and to resist wind or other loads until they are permanently secured to the structure. Support, anchor, and brace all deck units as detailed in the assembly plan.

Differences in camber between adjacent deck units shipped to the site shall not exceed 1/4 inch. If there is a differential camber the contractor shall apply dead load to the high beam to bring it within the connection tolerance. A leveling beam can also be used to equalize camber. The leveling procedure shall be demonstrated during the preassembly process prior to shipping to the site. The assembly plan shall indicate the leveling process to be applied in the field. If a leveling beam is to be used, have available a leveling beam and suitable jacking assemblies for attachment to the leveling inserts of adjacent deck units. Equip all deck units with leveling inserts for field adjustment or equalizing of differential camber. The inserts with threaded ferrules are cast in the deck, centered over the beam's web. A minimum tension capacity of 5500 lbs is required for the inserts.

Form closure pours as required by the approved assembly plan. The closure pour forms and shear keys shall be free of any material such as oil, grease, or dirt that may prevent bonding of the joint.

Cast closure pours as shown on the Project Plans. Cure closure pours.

Remaining concrete defects and holes for inserts shall be repaired as required by the Engineer.

Do not apply superimposed dead loads or construction live loads to the prefabricated superstructure until the compressive test result of the cylinders for the closure pour concrete has reached the specified minimum compressive strength of 3000 psi.

Diamond Grind Bridge Deck:

Diamond grind the bridge deck for profile improvement as required by the Project Plans. Diamond grinding of the bridge deck shall not begin until the closure pour concrete has reached the specified minimum compressive strength of 3000 psi.

Bridge Deck Texturing:

Bridge deck texturing shall conform to the ADOT Standard Specifications and these Special Provisions.

Method of Measurement:

Item 9240119 – Miscellaneous Work (Prefabricated Interior Deck Unit) will be measured as each prefabricated interior deck unit as shown on the Project Plans that is acceptably installed.

Item 9240120 – Miscellaneous Work (Prefabricated Exterior Deck Unit) will be measured as each prefabricated exterior deck unit as shown on the Project Plans that is acceptably installed.

Basis of Payment:

The accepted quantity of Item 9240119 – Miscellaneous Work (Prefabricated Interior Deck Unit) and Item 9240120 – Miscellaneous Work (Prefabricated Exterior Deck Unit), measured as provided above, will be paid at the contract price per each. The price shall be full compensation for manufacturing, furnishing, and placement of each prefabricated superstructure element.

ITEM 9240121 - MISCELLANEOUS WORK (PREFABRICATED INTERIOR APPROACH SLAB):
ITEM 9240122 - MISCELLANEOUS WORK (PREFABRICATED EXTERIOR APPROACH SLAB):
ITEM 9240127 - MISCELLANEOUS WORK (PREFABRICATED MOMENT SLAB):

Description:

Furnish, erect, and install prefabricated concrete approach and moment slab elements including interior and exterior approach slabs, herein referred to as precast elements. This work includes all necessary materials and equipment to complete the work as shown on the Project Plans. The prefabricated concrete approach and moment slab elements can be precast by an approved precast manufacturer or site cast.

The use of cast-in-place concrete will not be considered for substitution.

<u>Prefabricated Interior Approach Slab:</u>

Includes precast concrete approach slabs, reinforcing, closure pours, lifting anchors, joint material, approach slab texturing, and controlled density fill.

Prefabricated Exterior Approach Slab:

Includes precast concrete approach slabs, reinforcing, closure pours, lifting anchors, joint material, approach slab texturing, and controlled density fill.

Prefabricated Moment Slab:

Includes precast concrete moment slabs, reinforcing, lifting anchors, joint material, moment slab texturing, and controlled density fill.

Submittals

Assembly Plan:

Prepare an assembly plan in accordance with the requirements of Subsection 105.03 of the Standard Specifications.

The assembly plan shall include, but not necessarily be limited to, the following:

- A work area plan, depicting utilities overhead and below the work area, protective measures, etc.
- Details of all equipment that will be employed for the assembly of the precast elements.
- Details of all equipment to be used to lift precast elements including cranes, excavators, lifting slings, sling hooks, jacks, etc. Include crane locations, operation radii, lifting calculations, etc.
- Detailed sequence of construction and a CPM schedule for all operations.
 Account for setting and cure time for concrete closure pours.
- Methods of providing temporary support of the precast elements. Include methods of adjusting and securing the element after placement.
- Procedures for controlling tolerance limits both horizontal and vertical.
- Methods for forming and placing closure pours.
- Methods for curing closure pour concrete.
- Methods for placement of controlled density fill below the precast elements.
- Method for providing concrete surface texturing.

Shop Drawings of Precast Elements:

Prepare shop drawings in accordance with the requirements of Subsection 105.03.

The shop drawings shall include, but not necessarily be limited to, the following:

Show all lifting inserts, hardware, or devices and locations on the shop

- drawings for Engineer's approval.
- Show locations and details of the lifting devices, including supporting calculations, type, and amount of any additional reinforcing required for lifting.
- Show minimum compressive strength attained prior to handling the precast elements.
- Show details of vertical adjusting hardware, if any.

Do not order materials or begin work until receiving final approval of the shop drawings. The Engineer will reject any precast element fabricated before receiving written approval, or any precast elements that deviate from the approved drawings. The Contractor shall be responsible for costs incurred due to faulty detailing or fabrication.

Defects and Breakage of Precast Elements:

Submit proposed written repair procedures for approval.

Materials:

Concrete:

Precast Elements: Concrete material shall be supplied in accordance with and conform to the material requirements of Subsection 601-2 of the Standard Specifications.

Closure Pour and Lifting Hole Concrete: Concrete material shall be supplied in accordance with and conform to the Special Provisions for ITEM 9240046 – MISCELLANEOUS WORK (CONSTRUCT CLOSURE POURS) and the requirements of the Project Plans.

Reinforcing Steel:

Reinforcing steel material shall be supplied in accordance with and conform to the material requirements of Subsection 601-2 of the Standard Specifications.

Construction Requirements:

Quality Assurance:

Provide precast elements produced by an approved precast manufacturer or site cast. Site casting shall conform to the Alternate Site Casting provisions listed in the Project Plans and procedures must be approved by the Engineer prior to any concrete casting.

Permanently mark each precast element with date of casting and supplier identification as applicable. Stamp markings in fresh concrete.

Prevent cracking or damage of precast elements during handling and storage.

Replace defects and breakage of precast elements according to the following:

- Precast elements that sustain damage or surface defects during fabrication, handling, storage, hauling, or erection are subject to review or rejection.
- Obtain approval before performing repairs.
- Repair work must reestablish the precast elements' structural integrity, durability, and aesthetics to the satisfaction of the Engineer.
- Determine the cause when damage occurs and take corrective action.
- Failure to take corrective action, leading to similar repetitive damage, can be cause for rejection of the damaged precast element.
- Cracks that extend to the nearest reinforcement plane and fine surface cracks that do not extend to the nearest reinforcement plane but are numerous or extensive are subject to review and rejection.
- Full depth cracking and breakage greater than one foot are cause for rejection.

Construct precast elements to tolerances in conformance with Subsection 601-4.02 of the Standard Specifications and as shown on the Project Plans.

The quality control file shall contain at least the following information:

- Precast element identification.
- Date and time of cast.
- Concrete cylinder test results.
- Quantity of used concrete and the batch printout.
- Form-stripping date and repairs if applicable.
- Location/number of blockouts and lifting inserts.
- Temperature and moisture of curing period.
- Document lifting device details, requirements, and inserts.

Fabrication:

Precast elements shall conform to Sections 601 of the Standard Specifications. Site-casting shall conform to the Alternate Site Casting provisions listed in the Project Plans and materials and procedures must be approved by the Engineer prior to any concrete casting.

Do not place concrete in the forms until the Engineer has inspected the form and has approved all materials in the precast elements and the placement of the materials in the form.

Provide the Engineer a tentative casting schedule at least two weeks in advance to make inspection and testing arrangements. A similar notification is required for the shipment of precast elements to the job site.

Removal of forms shall conform to Section 601 of the Standard Specifications. Minimum compressive strength prior to moving unit shall be 4000 psi.

Continuously wet cure the precast elements for 7-days commencing immediately after final finishing with all exposed surfaces covered. The precast elements will have a minimum cure of 14 days prior to placement.

Supply test data such as slump, air voids, or unit weight for the fresh concrete and compressive strengths for the hardened concrete after 7, 14, and 28 days, if applicable

Finish the precast elements according to Section 601 of the Standard Specifications. The top surface (wearing surface) of the approach slab precast elements shall have a texture applied conforming to Subsection 601-3.05 of the Standard Specifications.

Handling, Storing, and Transportation:

Handling and Storage

- Follow Chapter 5 of the PCI Design Handbook for handling and erection bracing requirements.
- Precast elements damaged during handling and storage will be repaired or replaced at the Engineer's direction at no cost to the Department.
- Precast elements shall be lifted at the designated points by approved lifting devices embedded in the concrete and proper hoisting procedures. The Contractor is responsible for handling stresses in the precast elements and shall include all necessary precast element modifications to resist handling stresses on the shop drawings.
- Storage areas shall be smooth and well compacted to prevent damage due to differential settlement. Stacks of precast elements may be supported on the ground by means of continuous blocking located perpendicular to the strands at the ends. Intermediate blocking between precast elements shall be located directly over the blocking below.
- Precast elements shall be protected from freezing temperatures (32°F) for 5 days or until attaining design compressive strength detailed on the Project Plans, whichever comes first. Do not remove protection any time before the units attain the specified compressive strength when the surrounding air temperature is below 20°F.
- Precast elements may be loaded on a trailer as described above. Shockabsorbing cushioning material shall be used at all bearing points during transportation of the precast elements. Tie-down straps shall be located at the lines of blocking only.
- The precast elements shall not be subject to damaging torsional, dynamic, or impact stresses.

Transportation

- A precast element shall not be transported from the casting yard until the minimum 28 day compressive strength specified on Project Plans has been attained as shown by test cylinders cured in accordance with AASHTO T 23, and a minimum of 7 days has elapsed from casting of the precast elements.
- Material, quality and condition after shipment will be inspected after delivery to the construction site, with this and any previous inspections constituting only

partial acceptance.

General Procedure for Installation of Precast Elements:

- After properly backfilling, grading, and compacting approach roadway base material per Project Plans, establish working points, working lines, and benchmark elevations prior to placement of all precast elements.
- Lift approach slab precast elements using lifting devices as shown on the shop drawings.
- Set approach slab precast elements in the proper location. Survey the top elevation of the approach slab. Check for proper alignment and grade within specified tolerances.
- Place controlled density fill below approach slab to fill voids under approach slab as shown on the Project Plans.
- Cast closure pours as shown on the Project Plans. Cure closure pours.
- Do not apply superimposed dead loads or live loads to the precast concrete approach slab until the compressive test result of the cylinders for the closure pour concrete has reached a minimum compressive strength of 3000 psi.

Concrete Surface Texturing:

Concrete surface texturing of the approach slabs and moments slabs shall conform to the ADOT Standard Specifications and these Special Provisions.

Method of Measurement:

Item 9240121 – Miscellaneous Work (Prefabricated Interior Approach Slab) will be measured as each prefabricated interior approach slab as shown on the Project Plans that is acceptably installed.

Item 9240122 – Miscellaneous Work (Prefabricated Exterior Approach Slab) will be measured as each prefabricated exterior approach slab as shown on the Project Plans that is acceptably installed.

Item 9240127 – Miscellaneous Work (Prefabricated Moment Slab) will be measured as each prefabricated moment slab as shown on the Project Plans that is acceptably installed.

Basis of Payment:

The accepted quantity of Item 9240121 – Miscellaneous Work (Prefabricated Interior Approach Slab), Item 9240122 – Miscellaneous Work (Prefabricated Exterior Approach Slab) and Item 9240127 – Miscellaneous Work (Prefabricated Moment Slab), measured as provided above, will be paid at the contract price per each. The price shall be full compensation for manufacturing, furnishing, and placement of each interior and exterior approach slab.

ITEM 9240133 - MISCELLANEOUS WORK (PREFABRICATED ABUTMENT CAP): ITEM 9240134 - MISCELLANEOUS WORK (PREFABRICATED ABUTMENT BACKWALL): ITEM 9240135 - MISCELLANEOUS WORK (PREFABRICATED ABUTMENT CHEEKWALL):

Description:

Furnish, erect, and install prefabricated concrete substructure elements including abutment caps, abutment backwalls and cheekwalls, herein referred to as precast element(s). This work includes all necessary materials and equipment to complete the work as shown on the Project Plans. The prefabricated substructure elements can be precast by an approved precast manufacturer or site cast.

The use of cast-in-place concrete will not be considered for substitution.

Abutment Cap:

Includes precast abutment cap, reinforcing, galvanized metal corrugated ducts and grout for drilled shaft connection details, lifting anchors and preformed closed cell foam.

Abutment Backwall:

Includes precast abutment backwall, reinforcing, galvanized metal corrugated ducts and grout for drilled shaft connection details and lifting anchors.

Abutment Cheekwall:

Includes precast abutment cheekwall, reinforcing, galvanized metal corrugated ducts and grout for drilled shaft connection details and lifting anchors.

Submittals

Assembly Plan:

Prepare an assembly plan in accordance with the requirements of Subsection 105.03 of the Standard Specifications.

Sequence of construction shall be as shown in the Project Plans. Deviations shall be submitted to the engineer for approval prior to assembly in the field.

The assembly plan shall include, but not necessarily be limited to, the following:

- A work area plan, depicting utilities overhead and below the work area, drainage inlet structures, protective measures, etc.
- Details of all equipment that will be employed for the assembly of the substructure.

- Details of all equipment to be used to lift precast elements including cranes, excavators, lifting slings, sling hooks, jacks, etc. Include crane locations, operation radii, lifting calculations, etc.
- Detailed sequence of construction and a CPM schedule for all operations.
 Account for setting and cure time for grouts and grouted reinforcement connections.
- Methods of providing temporary support of the precast elements. Include methods of adjusting and securing the element after placement.
- Procedures for controlling tolerance limits both horizontal and vertical.
- Proposed methods for installing non-shrink grout and the sequence and equipment for the grouting operation.
- Methods for curing grout.

Shop Drawings of Prefabricated Elements:

Prepare shop drawings in accordance with the requirements of Subsection 105.03 of the Standard Specifications.

The Shop Drawings shall include, but not necessarily be limited to, the following:

- Show all lifting inserts, hardware, or devices and locations on the shop drawings for Engineer's approval.
- Show locations and details of the lifting devices, including supporting calculations, type, and amount of any additional reinforcing required for lifting.
- Show minimum compressive strength attained prior to handling the precast elements.
- Show details of vertical adjusting hardware, if any.
- Show dead load camber of precast per Project Plans.

Do not order materials or begin work until receiving final approval of the shop drawings. The Engineer will reject any precast element fabricated before receiving written approval, or any precast elements that deviate from the approved drawings. The Contractor shall be responsible for costs incurred due to faulty detailing or fabrication.

Structural Non-Shrink Grout:

Submit a Certificate of Compliance to Engineer.

Submit a proposed method for forming grout voids and installing the structural nonshrink grout within grout tube connections, sequence, and equipment for grouting operation to Engineer for review for a minimum of 28 days. Obtain approval before placing grout.

<u>Defects and Breakage of Prefabricated Elements:</u>

Submit proposed written repair procedures for approval.

Materials:

Concrete:

Precast Elements: Concrete material shall be supplied in accordance with and conform to the material requirements of Subsection 601-2 of the Standard Specifications.

Lifting Hole Concrete: Concrete material shall be supplied in accordance with and conform to the Special Provisions for ITEM 9240046 – MISCELLANEOUS WORK (CONSTRUCT CLOSURE POURS) and the requirements of the Project Plans.

Reinforcing Steel:

Reinforcing steel material shall be supplied in accordance with and conform to the material requirements of Subsection 601-2 of the Standard Specifications.

Non-Shrink Grout:

Use structural, gray, non-shrink grout for joints between drilled shaft and abutment cap; abutment backwall/cheekwall and abutment cap; and grout tube connections, as shown on the Project Plans. Non-shrink grout shall be quick- setting, rapid strength gain, high-bond strength grout. Grout shall not contain calcium chloride or admixture containing calcium chloride or other ingredient in sufficient quantity to cause corrosion to steel reinforcement. Mix grout just prior to use according to the manufacturer's instructions.

Follow manufacturer's recommendation for dosage of corrosion inhibitor admixture.

The following structural non-shrink grouts from the ADOT Approved Products List are acceptable for use provided that the requirements of these Special Provisions are met.

MasterFlow 928 BASF Construction Chemicals LLC 889 Valley Park Drive Shakopee MN 55379 (952) 496-6000

SikaGrout 212 Sika Corp. 201 Polito Ave. Lyndhurst NJ 07071 (201) 933-8800

Hi-Flow Grout The Euclid Chemical Company 19218 Redwood Road Cleveland OH 44110 (800) 321-7628

Corrugated Metal Pipe:

Use corrugated metal pipe to form precast abutment cap, backwall and cheekwall pockets of diameter and length required by the Project Plans. Conform to the requirements shown on the Project Plans.

Construction Requirements:

Quality Assurance:

Provide precast elements produced by an approved precast manufacturer or site cast. Site casting shall conform to the Alternate Site Casting provisions listed in the Project Plans and procedures must be approved by the Engineer prior to any concrete casting.

Permanently mark each precast element with date of casting and supplier identification as applicable. Stamp markings in fresh concrete.

Prevent cracking or damage of precast elements during handling and storage.

Replace defects and breakage of precast elements according to the following:

- Precast elements that sustain damage or surface defects during fabrication, handling, storage, hauling, or erection are subject to review or rejection.
- Obtain approval before performing repairs.
- Repair work must reestablish the precast elements' structural integrity, durability, and aesthetics to the satisfaction of the Engineer.
- Determine the cause when damage occurs and take corrective action.
- Failure to take corrective action, leading to similar repetitive damage, can be cause for rejection of the damaged precast element.
- Cracks that extend to the nearest reinforcement plane and fine surface cracks that do not extend to the nearest reinforcement plane but are numerous or extensive are subject to review and rejection.
- Full depth cracking and breakage greater than one foot are cause for rejection.

Construct precast elements to tolerances in conformance with Subsection 601-4.02 of the Standard Specifications and as shown on the Project Plans.

The quality control file shall contain at least the following information:

- Precast element identification.
- Date and time of cast.
- Concrete cylinder test results.
- Quantity of used concrete and the batch printout.
- Form-stripping date and repairs if applicable.
- Location/number of blockouts and lifting inserts.
- Temperature and moisture of curing period.
- Document lifting device details, requirements, and inserts.

Fabrication:

Precast elements shall conform to Sections 601 of the Standard Specifications. Site-casting shall conform to the Alternate Site Casting provisions listed in the Project Plans and materials and procedures must be approved by the Engineer prior to any concrete casting.

Do not place concrete in the forms until the Engineer has inspected the form and has approved all materials in the precast elements and the placement of the materials in the form.

Provide the Engineer a tentative casting schedule at least two weeks in advance to make inspection and testing arrangements. A similar notification is required for the shipment of precast elements to the job site.

Removal of forms shall conform to Section 601 of the Standard Specifications. Minimum compressive strength prior to moving unit shall be 4000 psi.

Continuously wet cure the precast elements for 7-days commencing immediately after final finishing with all exposed surfaces covered. The precast elements will have a minimum cure of 14 days prior to placement.

Supply test data such as slump, air voids, or unit weight for the fresh concrete and compressive strengths for the hardened concrete after 7, 14, and 28 days, if applicable

Finish the precast elements according to Section 601 of the Standard Specifications. Trowel finish the top surface of all precast elements.

Handling, Storing, and Transportation:

Handling and Storage

- Follow Chapter 5 of the PCI Design Handbook for handling and erection bracing requirements.
- Precast elements damaged during handling and storage will be repaired or replaced at the Engineer's direction at no cost to the Department.
- Precast elements shall be lifted at the designated points by approved lifting devices embedded in the concrete and proper hoisting procedures. The Contractor is responsible for handling stresses in the precast elements and shall include all necessary precast element modifications to resist handling stresses on the shop drawings.
- Storage areas shall be smooth and well compacted to prevent damage due to differential settlement. Stacks of precast elements may be supported on the ground by means of continuous blocking located perpendicular to the strands at the ends. Intermediate blocking between precast elements shall be located directly over the blocking below.
- Precast elements shall be protected from freezing temperatures (32°F) for 5 days or until attaining design compressive strength detailed on the Project

Plans, whichever comes first. Do not remove protection any time before the units attain the specified compressive strength when the surrounding air temperature is below 20°F.

- Precast elements may be loaded on a trailer as described above. Shockabsorbing cushioning material shall be used at all bearing points during transportation of the precast elements. Tie-down straps shall be located at the lines of blocking only.
- The precast elements shall not be subject to damaging torsional, dynamic, or impact stresses.

Transportation

- A precast element shall not be transported from the casting yard until the minimum 28 day compressive strength specified on Project Plans has been attained as shown by test cylinders cured in accordance with AASHTO T 23, and a minimum of 7 days has elapsed from casting of the precast elements.
- Material, quality and condition after shipment will be inspected after delivery to the construction site, with this and any previous inspections constituting only partial acceptance.

General Procedure for Installation of Precast Elements:

- Review the approved assembly plan. Sequence of construction shall be as shown in the Project Plans, or as approved by the engineer. If changes are warranted due to varying site conditions, resubmit the plan for review and approval.
- Establish working points, working lines, and benchmark elevations prior to placement of all precast elements.
- Check the condition of the receiving bonding surface prior to connecting
 precast elements and take any necessary measures to remove dust, rust,
 debris, etc. to provide the satisfactory bonding required between the
 protruding reinforcing bars and precast element and the grout connection
 tubes.
- Place precast elements in the sequence and according to the methods outlined in the assembly plan.

General Procedure for Installation of Individual Precast Elements:

- Survey the elevation of the top of receiving member. Provide shims to bring the bottom of the precast element to be placed to the required elevation.
- Lift precast element as shown in the assembly plan using lifting devices as shown on the shop drawings.
- Set the precast element in the proper horizontal location. Check for proper alignment within specified tolerances.
- Erect temporary supports for precast if required in assembly plan.
- Adjust the leveling devices prior to full release from the crane if vertical leveling devices are used. This will reduce the amount of torque required to turn the bolts in the leveling devices. Check for proper grade within specified

tolerances.

- Mix the non-shrink grout according to the supplier's recommendations including preparation and application.
- Place non-shrink grout in grouted tube connections. Allow the non-shrink grout to seep out of the joint below.
- Trowel off excess non-shrink grout to form a neat joint once the precast element is set, plumbed, and aligned. Pack grout into any voids around the joint perimeter.
- Make four sets of three 2-inch cube specimens for testing. Cure the specimens according to AASHTO T 106. Test one set of cubes for compressive strength at a minimum of 24 hours (or to determine when to release bracing) and 28-days. Store extra sets for longer term testing, if necessary.
- Cure the joint according to the non-shrink grout manufacturer's recommendations.
- Follow curing requirements included in the assembly plan prior to placement of subsequent precast elements.

Method of Measurement:

Item 9240133 – Miscellaneous Work (Prefabricated Abutment Cap) will be measured as each prefabricated abutment cap as shown on the Project Plans that is acceptably installed.

Item 9240134 – Miscellaneous Work (Prefabricated Abutment Backwall) will be measured as each prefabricated abutment backwall as shown on the Project Plans that is acceptably installed.

Item 9240135 – Miscellaneous Work (Prefabricated Abutment Cheekwall) will be measured as each prefabricated abutment cheekwall as shown on the Project Plans that is acceptably installed.

Basis of Payment:

The accepted quantity of Item 9240133 – Miscellaneous Work (Prefabricated Abutment Cap), Item 9240134 – Miscellaneous Work (Prefabricated Abutment Backwall), and Item 9240135 – Miscellaneous Work (Prefabricated Abutment Cheekwall), measured as provided above, will be paid at the contract price per each. The price shall be full compensation for manufacturing, furnishing, and placement of each prefabricated substructure element.

(924CQC, 3/02/09)

ITEM 9240170 - CONTRACTOR QUALITY CONTROL:

1.0 Description:

The work under this section shall consist of furnishing all personnel, materials, supplies, facilities and equipment necessary to perform all certification of test equipment, sampling, testing, and other control actions. The work shall also include the preparation of linear control charts, Weekly Quality Control Reports, and other reports and records as described in Subsection 106.04(C) of the Specifications.

2.0 Method of Measurement:

Contractor quality control will be measured for payment on a lump sum basis as a single unit of work.

3.0 Basis of Payment:

3.1 General:

The accepted quantities of contractor quality control, measured as provided above, will be paid at the contract lump sum price, which price shall be full compensation for the work, complete, as described and specified herein.

Partial payments under this item will be made in accordance with the following provisions:

- (a) The first partial payment price will be the lesser of twenty five percent of the contract lump sum price for contractor quality control, or one percent of the original total contract bid amount.
- (b) The remaining portion of the lump sum price will be prorated over the duration of the original contract on a monthly basis, and monthly progress payments will be made.

If adjustments to pay items covered under Contractor Quality Control are approved by supplemental agreement, an equitable adjustment to the lump sum amount for Contractor Quality Control may be made. Any adjustment to Contractor Quality Control shall be included in the supplemental agreement and the adjusted amount, less previous payments, will be prorated equally over the remaining contract period, including any related time extensions.

3.2 Delinquent Reports:

Failure of the contractor to submit complete and accurate Weekly Quality Control Reports, current to the most recent Wednesday submittal date, will be grounds for the Engineer to deduct monies from the contractor's progress payment.

For each Weekly Quality Control Report that is not complete and accurate, and not submitted to the Engineer by the Wednesday submittal date specified in Subsection 106.04(C)(6), the Department will deduct \$2,500.00 from the progress payment for the current month.

For each delinquent Weekly Quality Control Report submitted to the Engineer within 10 business days of the original Wednesday due date, \$2,000.00 will be returned on the next regular estimate, provided all of the requirements specified herein and in Subsection 106.04(C)(6) have been met, and the report is complete and accurate. No deducted monies will be returned for reports submitted more than 10 business days beyond the original Wednesday due date.

All deducted monies which are retained by the Department, as specified above, are liquidated damages.

ITEM 9240181 - MISCELLANEOUS WORK (CONTROL OF NOXIOUS PLANTS) (MANUAL/MECHANICAL METHODS):

ITEM 9240182 - MISCELLANEOUS WORK (CONTROL OF NOXIOUS PLANTS) (HERBICIDE):

Description:

The work under these items shall consist of controlling noxious and invasive plant species, manually / mechanically or with the application of herbicides, in the areas designated by the Engineer, and throughout the duration of the contract, as required in a Noxious Species Control Plan (NSCP) prepared by the contractor as specified herein. When noxious or invasive plant species are determined to be present within the project limits or all anticipated construction zones, the control procedures in the NSCP shall be implemented with the approved weed management measures achieved prior to earth moving activities of infested areas. The weed control procedures in the NSCP shall also be implemented during all stages of construction and in advance of seeding. In addition, all construction related equipment, materials, and personnel moving in and/or out of project site shall be inspected and treated for noxious and invasive plant species (seeds, seed heads / pods) at no additional cost to the Department.

For projects that include Landscape Establishment, as specified in Section 807 of the Standard Specifications and these Special Provisions, control of noxious and invasive

plant species will also be required throughout the landscape establishment phase, and shall be included in the contractor's NSCP.

The control of plant species not on the State or Federal Noxious or Invasive lists - especially Forest Service Regional/BLM lists noted below will be paid only when control is directed by the Engineer based on the original or amended NSCP approved by the ADOT construction Professional Landscape Architect (PLA) licensed in the State of Arizona.

The areas to be designated by the Engineer for Control of Noxious Plants shall be coordinated with ADOT construction PLA.

Materials:

General

The types of herbicide to be used and the methods of application shall conform to U. S. Environmental Protection Agency (EPA), and/or Arizona Department of Environmental Quality (ADEQ) requirements, and the product's label instructions, as approved by the Engineer. When applicable, the contractor shall file a Notice of Intent (NOI) and Notice of Termination (NOT) to EPA and/or ADEQ for compliance with the National Pollutant Discharge Elimination System (NPDES) and/or Arizona Pollutant Discharge Elimination System (AZPDES) Pesticide General Permit.

All materials to be used shall be listed and protocol information provided in the Noxious Species Control Plan, as specified below. The contractor shall provide the container with the original chemical label for inspection and confirmation of the chemicals used. All containers shall be disposed of as recommended by the manufacturer.

Herbicides proposed in the plan for use on projects adjacent to BLM and/or USFS Lands shall be in conformance with the following current environmental documents including: "Environmental Assessment for ADOT Herbicide Treatment Program on Bureau of Land Management Lands in Arizona", which is available at

https://eplanning.blm.gov/epl-front-

<u>office/eplanning/projectSummary.do?methodName=renderDefaultProjectSummary&projectId=34810</u> or the "Environmental Assessment for Management of Noxious Weeds and Hazardous Vegetation on Public Roads on National Forest System Lands in Arizona" is available at:

http://azmemory.azlibrary.gov/cdm/ref/collection/feddocs/id/486.
Additionally,
Tonto National Forest Herbicide Application Information is available at:
http://www.fs.usda.gov/detail/tonto/landmanagement/resourcemanagement/?cid=
fsbdev3 018789.
The Environmental Documents include a list of approved Herbicides,

Mitigations and Best Management Practices (BMPs), which as appropriate, should be included by the contractor in the submitted NSCP.

Web links of noxious weeds and invasive plant species environmental analysis for the six (6) National Forests within Arizona:

- Final EIS (Environmental Impact Statement) and Record of Decision for Noxious Weed Treatment on the Coconino, Kaibab, and Prescott National Forests: http://www.fs.usda.gov/project/?project=30
- 2. Coronado National Forest EA (Environmental Assessment) for Noxious Weed Treatments:
 http://www.fs.usda.gov/detail/coronado/landmanagement/resourcemanagement/?cid=stelprdb5123160
- 3. Apache-Sitgreaves National Forest EIS for Noxious Weed Treatments:
 http://data.ecosystem-management.org/nepaweb/nepa_project_exp.php?project=4967
- 4. Tonto National Forest EA for Treatment of Noxious Weeds:
 http://data.ecosystem-management.org/nepaweb/nepa project exp.php?project=4454

All materials used shall also be in accordance with the approved NSCP and Pesticide Use Proposal (PUP).

Construction Requirements:

The contractor shall develop a NSCP for state and federal listed noxious and invasive plant species, and other undesirable plant species shown on the Roadside Development web site (http://www.azdot.gov/business/engineering-andconstruction/roadway-engineering/roadside-development) for approval by ADOT construction PLA. Four copies of the proposed NSCP in standard three (3) ring binders shall be submitted to the Engineer within seven (7) calendar days after the Execution of Contract. ADOT construction PLA shall review and respond to the proposed NSCP within 14 calendar days upon receiving the submittal. If requested, additional copies may be submitted for review and comments by Native American Community designated representative as approved by the Engineer. Native American Community designated representative shall also review and comment the proposed NSCP within 14 calendar days upon receiving the submittal. The contractor proposed NSCP shall include as minimum the following information applicable to the project area, location and conditions listed below:

(1) A list of Noxious and Invasive Species and other Roadside Development approved plant species that would be anticipated for control based on existing vegetation and the project biotic communities. The weed species shall include but not be limited to the TABLE - I listed below:

TABLE - I	
Scientific Name	Common Name
Brassica tournefortii	Sahara Mustard / Mediterranean Mustard / Prickly Turnip
Salsola kali subsp. tragus (syn. Salsola iberica)	Russian Thistle / Tumbleweed
Tamarix spp.	Saltcedar / Tamarisk / Athel Tree

- (2) The methods of control of noxious and invasive plant species shall be determined based on the species present within the project limits prior to earth moving activities as well as subsequent project construction phases before seeding. Pre-emergent herbicide shall NOT be applied for all project seeding areas. The contractor shall provide information / resolutions on how the application of herbicides will NOT harm the expected seed germination and establishment as specified in the Section 805 of these Special Provisions.
- (3) The proposed method(s) of control, either manual /mechanical control or herbicide application, to be used for each anticipated plant species at each of stage of plant development.
- **(4)** The herbicides, method and frequency of application, and rates to be used for each listed plant species.
- (5) Copies of herbicide and surfactant labels and Safety Data Sheet (SDS) for all chemicals proposed for use.
- **(6)** Procedure for collection, removal, containment and disposal of noxious and invasive plants. All components of noxious and invasive plants such as roots, stems, leaves, flowers, seeds, seed heads, or seed pods shall be subject to collection, removal, containment and disposal at no additional cost to the Department.
- (7) Methods and procedures to be followed to protect existing, transplanted, and new emerging vegetation in seeded areas.
- **(8)** Responsible Applicator and required Office of Pest Management Applicator Licensing information, as specified in Section 806.
- (9) Record procedures to be followed for control work completed.

- (10) Record procedures to be followed for reporting all chemicals used annually within the project right of way adjacent to BLM or USFS Lands within two (2) months to ADOT construction PLA.
- (11) Projects on right of way adjacent to BLM Lands shall include a completed Pesticide Use Proposal (PUP) form for all proposed herbicide uses prepared for submittal to BLM for approval.
- (12) Projects on right of way adjacent to USFS Lands shall include the USFS, ADOT approved PUP.
- (13) When applicable, other information and explanations required in the PUP or to implement the NSCP.
- (14) Process to be used for amending the NSCP to add additional plants or treatments that may be required as the project progresses.
- (15) A copy of the original Special Provisions for Control of Noxious Plants that the contractor bid shall be attached to the NSCP.

The NSCP submitted to the Engineer shall not be implemented until it is approved by ADOT construction PLA and the contractor is so directed by the Engineer.

The contractor shall keep a copy of the approved NSCP and furnish to the Engineer a copy of the approved NSCP for record keeping. The NSCP copy of the contractor and Engineer shall be maintained up-to-date with the contractor providing submittals of completed work activities within five (5) working days following completion of the work for each area directed by the Engineer for control. The NSCP shall be maintained up-to-date with submittals of the above completed NSCP information for the duration of the project.

The Engineer will designate the location of the areas to be treated, and when required the frequency of treatment as per the NSCP. Payment will be made for the initial treatment of each area, whether with manual / mechanical methods or using herbicides, and for each subsequent treatment ordered and approved by the Engineer.

The contractor shall begin control of the designated areas within five (5) working days of the Engineer's notice, and complete the treatment within ten (10) working days of the notice unless otherwise approved by the Engineer.

If other plant species listed in the Arizona Noxious Weed List, the Forest Service Regional/BLM lists, or the Arizona Invasive Non-Native Plants' Categorized List

http://www.swvma.org/InvasiveNon-

NativePlantsThatThreatenWildlandsInArizona.pdf occur within the project area that are not included in the NSCP, the contractor shall modify the Noxious Species Control Plan to add such species, including acceptable control measures and where applicable a PUP, and submit this information as an amendment of the NSCP to the Engineer and ADOT construction PLA for acceptance.

ADOT Invasive and Noxious Plant Species Lists are available electronically at the following Roadside Development web address:

<u>http://www.azdot.gov/docs/business/adot-invasive-noxious-plant-species-list-for-construction-projects.pdf?sfvrsn=0</u>

The project areas will be surveyed by ADOT construction PLA, with the approval of the Engineer, prior to earthmoving activities and following rainfall events and during plant germination and growth periods for listed noxious and invasive plant species. When surveys determine that noxious, invasive or other designated plants species listed in the NSCP for control are found to be present within the project right-of-way, the contractor shall treat the areas designated by the Engineer in accordance with the approved NSCP. Such treatments shall be completed and approved by the Engineer before ground disturbing or earthmoving activities occur from those areas.

The contractor shall mark those areas receiving manual / mechanical control with an application of a photosensitive dye. Herbicides shall be mixed with a photosensitive dye which will produce a contrasting color when sprayed upon the ground. The color shall disappear between three (3) and five (5) days after being applied. The dye shall not stain any surfaces nor injure non-target plant or animal species when applied at the manufacturer's recommended application rate.

Application of herbicide shall be in accordance with the manufacturer's instructions and the approved NSCP. Responsible herbicide applicator shall be licensed under the appropriate category as required by the State Law.

Mowing shall be allowed if it is proven to be a successful permanent control method of <u>annual</u> noxious / invasive plant species as approved by the Engineer. If approved, mowing shall be performed <u>before</u> the <u>annual</u> noxious / invasive plant species are able to set seed. Mowing shall NOT be operated in areas where there are <u>perennial</u> noxious / invasive plant species. Mowing shall NOT be utilized for noxious / invasive plant species that carry existing seeds (seed heads / pods). All project areas and plant species to be mowed shall be carefully evaluated / identified by ADOT construction PLA with approval from the Engineer.

The contractor shall remove the identified noxious / invasive woody vegetation to finished grade level without uprooting it (flush cutting). In order to stop stump regrowth,

the applicable remaining stumps shall be promptly treated with suitable herbicide so the identified noxious / invasive woody vegetation will not sprout new growth from the stumps. Such process shall be evaluated by ADOT construction PLA with approval from the Engineer.

Removal of soil seed bank that has been contaminated by the natural storage of seeds from noxious / invasive plant species shall be required for projects involving soil / ground disturbance from roadway / drainage excavations or as designated by the Engineer. The contractor shall remove top three (3) inches of the existing undisturbed surface soil from the project areas infested with noxious / invasive plant species as evaluated / identified by ADOT construction PLA with approval from the Engineer. All removed contaminated soil seed bank shall be properly disposed of or placed (buried) below the top two feet (2'-0") of the final finished grade as directed by the Engineer. The removal, stockpile, burial, or disposal of contaminated soil seed banks shall be well contained / concealed during construction. The contractor shall then return all soil-seed-bank removal disturbed area, to an acceptable surface condition (finished grade), as approved by the Engineer.

No earthmoving activities to the treated areas shall be approved until the employed weed management measures have been inspected to be successfully achieved as per the approval of the Engineer.

For projects on right of way within BLM jurisdiction, PUPs shall be prepared and submitted to the Engineer and ADOT construction PLA as required in the NSCP. The PUPs will be submitted by the Department to BLM and must be approved by the BLM before being approved by the Engineer.

For projects on right of way within Forest Service jurisdiction, application of the herbicide shall be in accordance with the USFS, ADOT approved PUPs for the chemicals to be used.

The contractor shall keep records of all herbicide applications. A copy of this record shall be added to the NSCP and also submitted to the Engineer after each application. The contractor shall be responsible for the proper transport, storage, and application of all materials necessary for herbicide control treatments.

As a part of the integrated management approach, all areas to be treated for noxious and invasive plant species shall ultimately be seeded, landscaped, or permanently stabilized to minimize and prevent from weed re-invasion /re-infestation, as specified in these Special Provisions.

Method of Measurement:

Control of noxious and invasive plant species, either manually (mechanically) or with herbicides, will be measured by the square yard (SQ.YD.) of each treated area, as directed and approved by the Engineer.

Basis of Payment:

The accepted quantities of control of noxious and invasive plant species, either manually (mechanically) or with herbicides, measured as provided above, will be paid for at the contract unit price for each soil treatment directed and approved by the Engineer. Such price will be considered to include all labor, materials, equipment, and mobilization costs required to complete the work as specified herein. Such price shall also cover collection, removal, containment and disposal of noxious and invasive plant species.

No measurement or payment will be made for treatment of those areas, manually / mechanically or with herbicides, not authorized and approved by the Engineer. No measurement or payment will be made for the removal and proper disposal of waste materials, the cost being considered is included in contract items.

No measurement or payment will be made for preparation of the NSCP and, when applicable, the PUP, including the initial submittal and modifications, or for monitoring, the costs being considered is included in contract items.

No separate measurement or direct payment will be made for Control of Noxious Plants under Landscape Establishment as specified in Section 807 of the Standard Specifications and these Special Provisions; the cost being considered is included in the respective contract item of Landscape Establishment.

For projects engaging roadway / drainage excavations, no separate measurement or direct payment will be made for the removal, stockpile, burial, or disposal of contaminated soil seed banks, as well as returning all soil-seed-bank removal areas to an acceptable surface condition (finished grade); the cost being considered is included in the respective contract item of roadway / drainage excavations.

(925SRVY, 02/20/08)

SECTION 925 - CONSTRUCTION SURVEYING AND LAYOUT:

925-5 Basis of Payment: the first two sentences of the second paragraph of the Standard Specifications are revised to read:

If additional staking and layout are required as a result of additional work ordered by the Engineer, such work will be paid under ITEM 9250101 - ONE-PERSON SURVEY PARTY at the predetermined rate of \$65 per hour, ITEM 9250102 - TWO-PERSON SURVEY PARTY at the predetermined rate of \$100 per hour, ITEM 9250103 - THREE-PERSON SURVEY PARTY at the predetermined rate of \$135 per hour, ITEM 9250106 - SURVEY MANAGER at the predetermined rate of \$100 per hour, and ITEM 9250105 - OFFICE SURVEY TECHNICIAN at the predetermined rate of \$70 per hour.

(1001MATL, 12/14/09)

SECTION 1001 MATERIAL SOURCES: of the Standard Specifications is revised to read:

1001-1 Description:

The work under this section shall consist of the procuring of borrow, topsoil, subbase and base materials, mineral aggregates for concrete structures, surfacing, and landscape plating, from sources either designated on the Project Plans or in the Special Provisions or from other sources.

1001-2 **General**:

The contractor shall determine for itself the type of equipment and work required to produce a material meeting the specifications.

Sites from which material has been removed shall, upon completion of the work, be left in a neat and presentable condition. Where practicable, borrow pits, gravel pits, and quarry sites shall be located so that they will not be visible from the highway.

The contractor shall provide an Environmental Analysis, as specified in Subsection 104.12, for any source proposed for use regardless of whether an approved Environmental Analysis exists for the site.

In accordance with Subsection 104.12, the contractor may incorporate an existing Environmental Analysis approved after January 1, 1999, provided that the analysis is updated as necessary to be in compliance with current regulations and with the contractor's planned activities.

It shall be the responsibility of the contractor to conduct any necessary investigations, explorations, and research, on-site and otherwise, before and after submitting the bid proposal, to satisfy itself that the specified quantity and/or quality of material exists in any proposed material source.

The Department makes no representation regarding quality or quantity of materials in any source.

1001-2.01 Material Sources in Flood Plains:

Any material source located in a flood plain and proposed for use on the project shall be reviewed by the appropriate agency having flood plain management jurisdiction for the area in which the proposed source is located. The contractor shall obtain a letter from the governing flood plain agency addressed to the Engineer, certifying that the location of the proposed source conforms to the requirements of the floodplain management agency.

Contractors seeking a flood plain material source are cautioned that Section 404 of the Clean Water Act may prevent use of the source unless an appropriate permit is first obtained from the U.S. Army Corps of Engineers.

Except for surplus material from agency-administered flood control management projects, borrow material shall not be obtained from any area situated in the 100-year flood plain of any stream or watercourse, and located within one mile upstream and two miles downstream of any highway structure or surfaced roadway crossing. Surplus material from agency-administered flood control management projects may be used as borrow material only if the contractor submits written evidence to the Engineer that the flood control agency project was fully designed and funded prior to the date of advertisement for bids on the Department project.

Material sources in flood plains located on Native American Indian Reservations will be considered for use based on an individual analysis. The analysis shall include a review of applicable land use plans, flood plain management plans, environmental plans, applicable laws and regulations pertaining to Indian Reservations, and an engineering analysis of the effects on any highway facility or structure. The contractor shall obtain from the Native American Tribal Council all permits, licenses, and approvals and present to the Department for review. The Department will review each request on a case by case basis.

1001-2.02 Information Available:

The Department's Materials Group maintains a listing of materials sources for which a completed Environmental Analysis is available and the landowner has allowed the source to be placed on the list. In addition, Materials Group maintains files for those sites for which the Department holds an easement, license, permit, lease, or other right, as well as a General Plan of Operation and Restoration. The contractor may contact

the Materials Group at (602) 712-7231 for information and may review the files located at 1221 N. 21st Avenue, Phoenix, Arizona 85009-3740.

Contractors are advised that an agency having jurisdiction over the source, such as the Forest Service, Bureau of Land Management, Bureau of Reclamation, the State Land Department, etc., or the owner, as a condition to the use of the source, may have imposed certain obligations. The contractor who uses such a source shall assume full contractual responsibility for any and all of these obligations imposed either by the agency having jurisdiction or by the owner. Contractors considering such a source shall make themselves fully aware of any and all requirements imposed by the Department and the landowners.

The contractor may propose the use of these or other sources, provided that all requirements of the specifications have been met.

It shall be the responsibility of the contractor to comply with the provisions of the Environmental Analysis and with current laws, rules, and regulations.

The Department makes no representation regarding quality or quantity of materials in any source.

It shall be the responsibility of the contractor to conduct any necessary investigations, explorations and research, on-site and otherwise, to satisfy itself that the specified quantity and/or quality of material exists in any material source.

1001-2.03 Usage of Materials:

Approval of the use of any source shall be limited to the specific contract and purpose for which the use of the source was obtained.

1001-2.04 Royalty Charges:

If the Engineer approves a source for which the Department holds an easement, license, permit, lease, or other right with the landowner or controlling agency that includes requirements for the payment of royalties, the amount of the royalty charges and the name and address of the party to whom royalties are to be paid will be available from the Materials Group, 1221 N. 21st Avenue, Phoenix, Arizona 85009-3740.

Prior to the time of final payment, the contractor shall furnish the Engineer with evidence that all royalty charges have been paid. Such evidence shall consist of a waiver, release, or other written acknowledgement from the owner that all of the contractor's obligations to the owner have been met. In the event that royalty charges have not been paid, the Department reserves the right to make such payment and to deduct the amount of such payment from monies due the contractor.

The final billing and payment for material extracted from sources under the jurisdiction of the State Land Department will include a small administrative charge based on the total amount of royalties due for materials removed.

Upon receipt of the final billing from the Department of Transportation, the contractor shall mail a check, payable to the State Land Department, addressed as follows:

Arizona Department of Transportation Field Reports Section 206 South 17th Avenue Phoenix, Arizona 85007

1001-2.05 Performance Bonds:

If sources are under the jurisdiction of either the State Land Department or the Bureau of Land Management, the contractor shall secure a performance bond. A fully executed copy of the bond shall be furnished to the Engineer along with evidence that a fully executed copy has been sent to the State Land Department or the Bureau of Land Management.

The form of the Performance Bond will be available from the Materials Group, 1221 N. 21st Avenue, Phoenix, Arizona 85009-3740. For pits under the jurisdiction of the Bureau of Land Management, the surety shall be a company listed under "Surety Companies Acceptable on Federal Bonds." This list is published annually as of July 1 in the Federal Register.

Performance bonds shall be conditioned upon the compliance with the requirements of the State Land Department and the Bureau of Land Management and the requirements of the specifications for the clearing of pit sites, the removal of material and the cleaning up of pit sites.

Copies of fully executed performance bonds shall be mailed as follows:

State Land Commission
State Land Department
1624 West Adams Street
Phoenix, Arizona 85007

Bureau of Land Management
Manager, Land Office
222 North Central Avenue
Phoenix, Arizona 85004

1001-2.06 Sampling and Testing:

The results of any sampling and testing accomplished by the Department will be available from the Materials Group, 1221 N. 21st Avenue, Phoenix, Arizona 85009-3740.

1001- 2.07 Plan of Operation and Restoration:

The contractor shall determine whether the Department holds an easement, license, permit, lease or other right, for any proposed material source. For such sites, a project-specific Plan of Operation and Restoration will be required. The contractor shall obtain a copy of the related document and the Department's General Plan of Operation and Restoration for the proposed site from the Materials Group. The contractor shall prepare and submit to the Engineer a project-specific Plan of Operation and Restoration which shall follow the format of the Department's General Plan of Operation and Restoration, and shall take into account the requirements of the Environmental Analysis, as well as any restrictions placed on the use of the source by the landowner or agency.

The proposed source will not be approved without an approved project-specific Plan of Operation and Restoration. Approval of the contractor's project-specific plan does not constitute approval of the use of the source.

The contractor shall identify and provide a person in charge of the operation. That person shall maintain copies onsite of the Department's General Plan of Operation and Restoration, the contractor's approved project-specific Plan of Operation and Restoration, the current Environmental Analysis, and the license and permits issued to the Department by the landowner or agency.

1001-3 Proposed Source:

1001-3.01 Approval Requirements:

(A) General:

The contractor shall promptly advise the Engineer as to the source that it proposes to use.

The contractor acknowledges that all the conditions set forth in this subsection shall be met prior to the source being approved for use.

Other than sampling and testing, the requirements of this subsection shall be completed prior to initiation of any activities that disturb the existing conditions at the proposed source.

The contractor further acknowledges that no additional compensation will be made on account of any delays in preparing or modifying the Environmental Analysis, obtaining approval for the use of a source, or the failure to obtain approval of a source. An extension of contract time may be granted only in accordance with Subsections 104.12 or 1001-3.01(B)(4).

Regulatory changes, specification changes, or other reasons may preclude the approval of a materials source. The contractor acknowledges that the Department may refuse to

approve a material source even if the Department had approved the source for other projects.

If all of the requirements for approval of a materials source have been accomplished for the project, and the Engineer has approved the source for use on the project and, subsequent to that approval, the Environmental Analysis is rescinded, the contractor may request a revision to the contract in accordance with Subsection 104.02 and 108.08. In reviewing the contractor's request, the Department will take into account the following factors. Additional factors may be considered.

- (1) Whether the contractor was in compliance with the requirements of the Environmental Analysis and, if applicable, the site-specific Plan of Operations and Restoration.
- (2) Whether the reasons for rescinding the approval were reasonably foreseeable.
 - (3) Whether the action taken was the result of regulatory changes.
 - (4) Whether deficiencies unrelated to the Environmental Analysis may have rendered the source unacceptable.
 - (5) Whether rescinding the approval was the sole cause of any impact to controlling activities on the project.

(B) Specific Conditions For Approval:

The use of a source will require written approval by the Engineer. No approval will be given until the contractor has complied with the following conditions:

- (1) The contractor has submitted an Environmental Analysis, as specified in Subsection 104.12, of the source proposed for use and the Department has reviewed the analysis and satisfied itself that the use of such source will not have an adverse social, economic or environmental impact. The requirements of Subsection 1001-3.01 shall be completed prior to initiation of any activities that disturb the existing conditions at the proposed source, except for exploring test areas as specified in Subsection 1001-3.02.
- (2) The contractor has furnished the Engineer with evidence that he has secured the rights to the source, including ingress and egress.
- (3) The Department has determined that the material from the proposed source not only meets the requirements, but is also compatible with the established project design criteria developed by the ADOT Materials Group and based on the soil support value of the embankment; and the sampling and testing as herein specified has been satisfactorily completed.

- (4) The contractor has furnished a fully executed copy of the Performance Bond as specified in Subsection 1001-2.05.
- (5) When required, the contractor has submitted, and the Department has approved, the site-specific plan of operations and restoration as specified in Subsection 1001-2.07.

The contractor shall also notify the Arizona Department of Agriculture, in accordance with the Arizona Native Plant Law, at least 30 days prior to any clearing operations of less than 40 acres on private land, 60 days prior to clearing operations of 40 or more acres on private land, and 60 days prior to any clearing of state land, regardless of size. If the Engineer is convinced that the contractor has made every effort to comply with the provisions of the Arizona Native Plant Law in contacting the Department of Agriculture, the Engineer will increase the number of contract days by the amount of time required for action by the Department of Agriculture. The increase will not exceed 45 calendar days and will be concurrent with any increase allowed for the preparation of the Environmental Analysis.

(C) Historical and Cultural Resources:

If the Department determines that the proposed use will have major adverse impact on cultural or historic resources, the Department will not allow the use of the source.

(D) Permit from Navajo Nation:

For projects located on the Navajo Reservation, the Navajo Nation has adopted a permitting system for any sources, regardless of whether on or off the Navajo reservation, which are to supply material for projects located within its boundaries. No material source will be approved until the contractor submits a copy of the permit from the Navajo Nation allowing materials from the proposed source to be used on the project. For information concerning the permit, the contractor shall contact the Navajo Nation Historic Preservation Office.

1001-3.02 Testing Requirements:

The contractor shall furnish equipment and personnel and shall obtain representative samples of the material under the supervision of the Engineer. At the option of the contractor, the material shall be tested by either the Department or by a testing laboratory approved by the Department. The cost of all sampling and testing done for the purpose of attaining approval of any source, including the cost of supervision by the Engineer, shall be borne by the contractor.

If testing is performed by a testing laboratory, the contractor shall arrange for the samples to be delivered to the testing laboratory. Tests shall be performed using appropriate test procedures referred to in the sections of the specifications in which the specific material requirements are described.

The contractor shall make the arrangements necessary to see that the testing laboratory submits the results of the tests to ADOT Materials Group. The contractor shall submit to ADOT Materials Group sufficient quantity of material from the samples taken so that ADOT Materials Group may test the materials, at the Department's expense, and verify the results.

Exploratory sampling and testing activities conducted prior to the Department's approval shall be limited so as to cause the minimum amount of vegetation removal and surface disturbance required to obtain representative samples. The contractor shall not produce material, mobilize crushing equipment or clear a worksite prior to approval of the Environmental Analysis.

The contractor may request an exemption from the testing requirements specified in this subsection upon presentation of evidence to the satisfaction of the Engineer that the material that will be produced on the project is sufficiently similar to material that has been previously acceptable to the Department on projects with similar materials specifications.

No approval of the source shall be assumed, nor will it be made, until the Department has determined that the material meets the specified requirements.

The contract time will not be adjusted because of any time required by either the contractor or the Department to sample and test the material and to determine the quality of the material.

1001-4 Special Access:

The contractor may make a request to the Engineer to approve special access to a controlled access highway if special access is not shown on the project plans.

The request by the contractor shall be accompanied by an Environmental Analysis and by documents which specify the point(s) of access, the acquisition of right-of-way, the manner in which access will be attained, the traffic control plan, and crossovers, along with all other appropriate data which will allow the Engineer to evaluate its request. If the request is approved, a supplemental agreement shall be entered into.

All costs associated with the special access requested by the contractor shall be borne by the contractor, including, but not limited to, cattle guards, fences, gates and restoration work.

When access is not being utilized, gates shall be closed and locked. Upon completion of all operations, the area within the right-of-way that has been disturbed shall be restored to the condition existing prior to the contractor's operations.

The decision by the Engineer to deny a request by the contractor will be considered to be final.

1001-5 Operations at Source:

1001-5.01 General Requirements:

The contractor shall conduct its operations in such a manner as to preserve available materials in excess of project requirements.

The contractor shall notify the Engineer in advance of operations at the source. Notice shall be given before and after cleaning and grubbing, and before and after cleaning up.

1001-5.02 Clearing and Grubbing:

Before beginning stripping, the contractor shall clear and grub the source as necessary to prevent the contamination of materials to be used in the work. Clearing and grubbing shall be in accordance with the requirements of Section 201, except that the resulting surface need not be leveled and vegetable matter need not be separated from any overburden which the Engineer determines to be unsuitable for any future use and which is to be wasted. Clearing and grubbing shall be limited to the area expected to be excavated and areas used for processing and stockpiling.

In the disposal of all tree trunks, stumps, brush, limbs, roots, vegetation and other debris removed, the contractor shall comply with the requirements of the Arizona Revised Statutes Title 49 Chapter 3 – Air Quality; and with the Arizona Administrative Code Title 18 Chapter 2 – Department of Environmental Quality – Air Pollution Control.

Burning will be permitted only after the contractor has obtained a permit from the Arizona Department of Environmental Quality, and from any other Federal, State, County or City Agency that may be involved.

When stripping is required, overburden shall be removed to the extent necessary to remove all undesirable materials and shall, at all times, be kept stripped at least five feet beyond the working face of the area being excavated.

The contractor shall comply with the requirements of the landowner or agency having jurisdiction over the land.

1001-5.03 Extraction of Materials:

Materials shall be removed from the source in a workmanlike manner and, when required, in accordance with the contractor's project-specific Plan of Operation and Restoration. In order to produce acceptable material in the amount and gradation required, it may be necessary for the contractor to do any or all of the following, along with any other similar operations usually associated with the extraction, processing and production of the particular material being produced:

Move materials from one area to another. Perform additional screening.

Remove, wash and waste material.

Blend materials.

Revise crushing methods.

Remove deleterious materials such as clay balls, roots and sticks.

If the Engineer determines that the material in a source is stratified, all material except borrow shall be removed for the full depth in such a manner as to produce a uniform blend of the material. Placing the material from different areas and depths into a surge pile and removing material from the surge pile by cutting through the pile will be acceptable provided that a uniformly blended material is obtained.

Material sources located in drainage channels such as washes, riverbeds, etc., may experience seasonal variations in the depth of ground water. In order to produce the quantity of material estimated to be available, the contractor may be required to work below the water table.

1001-6 Fences and Cattle Guards:

Where the haul roads to material sources cross existing fence lines in areas where there is livestock of any kind, temporary cattle guards shall be installed by the contractor at each crossing.

The livestock operator or owner shall be contacted prior to the beginning of any operations and effective measures shall be taken and means provided by the contractor to prevent livestock from straying.

In operations where conditions will exist that are dangerous to livestock of any kind, temporary cattle guards and fence shall be installed around the pit area by the contractor to protect livestock.

Temporary cattle guards and fence installed by the contractor shall be removed and existing fence disturbed shall be replaced or reconstructed and all fence shall be left in as good condition as it was prior to the beginning of work.

1001-7 Cleaning Up:

All overburden and other undesirable materials removed and all piles of waste materials resulting from operations in the source shall be handled in accordance with the requirements of the landowner or agency having jurisdiction over the land, the Environmental Analysis, the project-specific Plan of Operation and Restoration, if applicable, and all laws, rules and regulations. All debris shall be removed and disposed of and, if directed, all open test holes shall be filled. Unless otherwise required, the sides of sources shall be sloped and smoothed so that livestock can enter and leave the excavated area safely. Unless otherwise required, all haul roads shall be obliterated and, as far as practicable, the ground left in as good condition as it was prior to hauling.

1001-8 Method of Measurement and Basis of Payment:

Except as may be otherwise specifically provided for in this section or elsewhere, no measurement or direct payment will be made for any costs involved in the procuring of materials. Such costs shall be considered as included in the cost of contract items.

(1003REBAR, 01/26/16)

SECTION 1003 REINFORCING STEEL:

General Requirements: the first paragraph of the Standard Specifications is revised to read:

Reinforcing steel shall be furnished in the sizes, shapes, and lengths shown on the plans and in conformance with the requirements of the specifications.

Certificates of Compliance conforming to the requirements of Subsection 106.05 shall be submitted for epoxy coated reinforcing bars, as well as uncoated reinforcing bars, wire, and welded wire fabric. In addition, for epoxy coated reinforcing bars, Certificates of Compliance shall be required from the coating manufacturer and Certificates of Analysis shall be required from the coating applicator.

1003-2 Reinforcing Bars: the first paragraph of the Standard Specifications is revised to read:

Except when used for wire ties or spirals, steel bars used as reinforcement in concrete shall be deformed and shall conform to the requirements of ASTM A 615. Unless otherwise specified, steel bars meeting the requirements of ASTM A 706 may be substituted for ASTM A 615 steel bars. When ASTM A 706 bars are used, tack welding of the reinforcement will not be permitted unless approved in writing by the Engineer.

1003-3 Wire: of the Standard Specifications is revised to read:

Steel wire used as spirals or ties for reinforcement in concrete shall conform to the requirements of ASTM A 82.

1003-5.02 Epoxy for Coating: the first paragraph of the Standard Specifications is revised to read:

A list of powdered epoxy resins which have passed prequalification tests, as described in ASTM A 775, "Epoxy-Coated Steel Reinforcing Bars", and which may be used if the material is applied and cured in the same manner as that used to coat the test bars in the original powder prequalification test may be found on the Department's Approved Products List. Copies of the most current version are available on the internet from the ADOT Research Center through its Product Evaluation Program.

1003-5.02 Epoxy for Coating: the fifth paragraph of the Standard Specifications is revised to read:

The contractor shall furnish a Certificate of Compliance from the coating manufacturer, conforming to the requirements of Subsection 106.05. The Certificate of Compliance shall properly identify the batch and/or lot number, material, quantity of batch, date of manufacture, name and address of manufacturer, and a statement that the material is the same composition as the initial sample prequalified for use. The certificate shall also state that production bars and prequalification bars have been identically prepared and applied with epoxy powders.

Application of Coating: the second paragraph of the Standard Specifications is revised to read:

The surface to be coated shall be blast cleaned in accordance with the requirements of the Society for Protective Coatings, Surface Preparation Standard SSPC-SP10, Near White Blast Cleaning.

Application of Coating: the fifth paragraph of the Standard Specifications is revised to read:

The epoxy coating shall be applied as a smooth uniform coat. After curing, the coating thickness shall be ten ± two mils. Coating thickness shall be controlled by taking measurements on a representative number of bars from each production lot. Coating thickness measurements shall be conducted by the method outlined in the Society for Protective Coatings Paint Application Standard SSPC-PA2.

Application of Coating: the ninth and tenth paragraphs of the Standard Specifications are revised to read:

The contractor shall furnish a Certificate of Analysis from the coating applicator, conforming to the requirements of Subsection 106.05, with each shipment of coated steel. In addition to the requirements of Subsection 106.05, the Certificate of Analysis shall state that the coated items and coating material have been tested in accordance with the requirements of this subsection and that the entire lot is in a fully-cured condition.

The coating applicator shall be responsible for performing quality control and tests. This will include inspection and testing to determine compliance with the requirements of this subsection for the coating thickness, continuity of coating, coating cure, and flexibility of coating.

(1005PG, 7/01/14)

SECTION 1005 BITUMINOUS MATERIALS:

Sampling of Bituminous Material: the first sentence of the first paragraph of the Standard Specifications is revised to read:

Sampling of bituminous material shall conform to the requirements of Arizona Test Method 103.

1005-3.01 Asphalt Cement: the second paragraph of the Standard Specifications is revised to read:

If PG 76-22 TR+ asphalt binder is used, it shall conform to the requirements of Table 1005-1a.

If PG 70-22 TR+ asphalt binder is used, it shall conform to the requirements of Table 1005-1b.

If PG 64-28 TR+ asphalt binder is used, it shall conform to the requirements of Table 1005-1c.

1005-3.04 Emulsified Asphalt (Special Type): of the Standard Specifications is revised to read:

Emulsified asphalt (special type) shall consist of Type SS-1 or CSS-1 diluted with water to provide an asphalt content not less than 26 percent. The water used must be potable. The material shall not be diluted in the field.

TABLE 1005-1: "Creep Stiffness of PAV Binder" in Table 1005-1 of the Standard Specifications is revised to read:

TABLE 1005-1 ASPHALT BINDER ADJUSTMENT TABLE					
Test Property AASHTO Test Method Test Result Unit Price Allowed					
		≤ 300	100		
Creep Stiffness of		301-330	95		
PAV Binder:	T 313	331-450	85		
S, MPa		451-600	75		
		> 600	65 (1)		

TABLE 1005-1b: PG 70-22 TR+ ASPHALT BINDER is hereby added to the Standard Specifications:

TABLE 1005-1b PG 70-22 TR+ ASPHALT BINDER				
Test Property	Test Method	Requirement	Test Result	Percent of Contract Unit Price Allowed
Solubility in Trichloroethylene, %, minimum	ASTM D 2042	97.5		
Softening Point, °C, minimum	AASHTO T 53	54	≥ 54 51 - 53 < 51	100 85 70 (1)
Elastic Recovery, @ 10 °C, %, Minimum	AASHTO T 301	55	≥ 55 50 - 54 < 50	100 85 70 (1)
Phase Angle (δ), @ 70 °C @ 10 rad/sec, degrees, maximum	AASHTO T 315	75	≤ 75 76 - 83 > 83	100 85 65 (1)

(1) Reject Status: The pay adjustment applies if allowed to remain in place.

Notes:

PG 70-22 TR+ asphalt binder shall contain a minimum of 8 percent crumb rubber and a minimum of two percent SBS (styrene-butadiene-styrene) polymer.

PG 70-22 TR+ asphalt binder shall conform to the requirements of AASHTO M 320 and, in addition, shall meet the requirements specified above.

Table 1005-1 will also apply for PG 70-22 TR+ asphalt binder.

Should the bituminous material be deficient on more than one of the properties listed in Tables 1005-1 and 1005-1b, the pay adjustment will be the greatest reduction to the contract unit price specified considering individual test results.

The pressure aging temperature for PG 70-22 TR+ asphalt binder shall be 110 °C.

The crumb rubber shall be derived from processing whole scrap tires or shredded tire materials. The tires from which the crumb rubber is produced shall be taken from automobiles, trucks, or other equipment owned and operated in the United States. The processing shall not produce, as a waste product, casings or other round tire material that can hold water when stored or disposed of above ground.

TABLE 1005-1c: PG 64-28 TR+ ASPHALT BINDER is hereby added to the Standard Specifications:

TABLE 1005-1c PG 64-28 TR+ ASPHALT BINDER				
Test Property	Test Method	Requirement	Test Result	Percent of Contract Unit Price Allowed
Solubility in Trichloroethylene, %, minimum	ASTM D 2042	97.5		
Softening Point, °C, minimum	AASHTO T 53	50	≥ 50 47 - 49 < 47	100 85 70 (1)
Elastic Recovery, @ 10 °C, %, Minimum	AASHTO T 301	55	≥ 55 50 - 54 < 50	100 85 70 (1)
Phase Angle (δ), @ 64 °C @ 10 rad/sec, degrees, maximum	AASHTO T 315	75	≤ 75 76 - 83 > 83	100 85 65 (1)

(1) Reject Status: The pay adjustment applies if allowed to remain in place.

Notes:

PG 64-28 TR+ asphalt binder shall contain a minimum of 8% crumb rubber and a minimum of two percent SBS (styrene-butadiene-styrene) polymer.

PG 64-28 TR+ asphalt binder shall conform to the requirements of AASHTO M 320 and, in addition, shall meet the requirements specified above.

Table 1005-1 will also apply for PG 64-28 TR+ asphalt binder.

Should the bituminous material be deficient on more than one of the properties listed in Tables 1005-1 and 1005-1c, the pay adjustment will be the greatest reduction to the contract unit price specified considering individual test results.

The pressure aging temperature for PG 64-28 TR+ asphalt binder shall be 100 °C.

The crumb rubber shall be derived from processing whole scrap tires or shredded tire materials. The tires from which the crumb rubber is produced shall be taken from automobiles, trucks, or other equipment owned and operated in the United States. The processing shall not produce, as a waste product, casings or other round tire material that can hold water when stored or disposed of above ground.

TABLE 1005-3a: "Elastic Recovery by means of Ductilometer" is revised and "Note 2" is added in Table 1005-3a of the Standard Specifications:

TABLE 1005-3a POLYMERIZED CATIONIC RAPID SET (CRS-2P) EMULSIFIED ASPHALT (1)				
Tests on Emulsion: Test Method Requirement				
Elastic Recovery by means of Ductilometer, 25 °C (77 °F), AASHTO T 301 (2) 55 % minimum				

(2) Testing shall be performed on residue by distillation, not on residue by oven evaporation.

TABLE 1005-3b: "Elastic Recovery by means of Ductilometer" is revised and "Note 3" is added in Table 1005-3b of the Standard Specifications:

TABLE 1005-3b POLYMERIZED HIGH FLOAT EMULSIFIED ASPHALT (1)					
		Requir	ement		
Tests on Emulsion:	Test Method	HFE-150P	HFE-300P		
Elastic Recovery by means of Ductilometer, AASHTO T 301 (3) 25 25 4 °C (39.2 °F), % minimum					

(3) Testing shall be performed on residue by distillation, not on residue by oven evaporation.

TABLE 1005-6: PG 70-22 TR+ and PG 64-28 TR+ are added to "Paving Asphalt" in Table 1005-6 of the Standard Specifications:

TABLE 1005-6 OTHER REQUIREMENTS			
Grade of Asphalt Specification Designation	Range of Temperatures for Application by Spraying, °F (Not applicable for Plant Mixing)	Range of Aggregate Temperatures for Plant Mixing, °F	Basis of Conversion, Average Gallons Per Ton at 60 °F
Paving Asphalt	275 - 400		000
PG 76-XX PG 70-XX			232 233
PG 70-XX			235
PG 58-XX			236
PG 52-XX			238
PG 76-22 TR+			229
PG 70-22 TR+			230
PG 64-28 TR+			231
:	:		

(1006PCC, 10/03/14)

SECTION 1006 PORTLAND CEMENT CONCRETE:

1006-1 General Requirements: of the Standard Specifications is revised to read:

Portland cement concrete shall consist of a mixture of hydraulic cement, fine aggregate, coarse aggregate, and water. It may also contain air-entraining admixtures, chemical admixtures, and supplementary cementitious materials.

The contractor shall determine the mix proportions and shall furnish concrete which conforms to the requirements of the specifications. All concrete shall be sufficiently workable, at the slump proposed by the contractor within the specified range, to allow proper placement of the concrete without harmful segregation, bleeding, or incomplete consolidation. It shall be the responsibility of the contractor to proportion, mix, place, finish, and cure the concrete properly in accordance with the requirements of the specifications

Hydraulic Cement: the second through the fifth paragraphs of the Standard Specifications are revised to read:

Portland cement shall conform to the requirements of ASTM C 150 for Type II, III, or V, and shall be low alkali cement containing not more than 0.60 percent total alkali (Na₂O equivalent).

Portland-pozzolan cement shall conform to the requirements of ASTM C 595 for blended hydraulic cement with moderate sulfate resistance, Type IP (MS).

Cementitious material is defined as an inorganic material or a mixture of inorganic materials that sets and develops strength by chemical reaction with water by formation of hydrates and is capable of doing so under water. In this specification, cementitious materials are defined as: hydraulic cement (Portland cement or Portland-pozzolan cement) and supplementary cementitious material (Fly Ash, Natural Pozzolan, or Silica Fume).

Hydraulic cement shall be approved prior to its use in accordance with ADOT Materials Policy and Procedure Directive No. 13, "Certification and Acceptance of Hydraulic Cement, Fly Ash, Natural Pozzolan, Silica Fume, and Lime".

1006-2.02 Water: the first sentence of the first paragraph of the Standard Specifications is revised to read:

The water used shall be free of injurious amounts of oil, acid, alkali, clay, vegetable matter, silt, or other harmful matter.

1006-2.03(A) General Requirements: the first paragraph of the Standard Specifications is revised to read:

When concrete is to be placed at elevations above 4,500 feet, the fine aggregate and the coarse aggregate shall be subjected to five cycles of the sodium sulfate soundness test, and the weighted percentage loss determined separately for each, in accordance with the requirements of AASHTO T 104. The weighted percentage loss determined for each shall not exceed 10 percent. Tests for soundness may be waived when aggregates from the same source have been approved and the approved test results apply to the current production from that source.

- **1006-2.03(A) General Requirements:** the second paragraph of the Standard Specifications is hereby deleted:
- **1006-2.03(A) General Requirements:** the fifth paragraph of the Standard Specifications is revised to read:

When aggregates are stored on the ground, the sites for the stockpiles shall be level and clear of all vegetation. The bottom one-foot layer of aggregate shall not be disturbed or used.

1006-2.03(A) General Requirements: "Lightweight particles" in the table of the ninth paragraph of the Standard Specifications is revised to read:

Lightweight particles (Specific gravity less than 2.0)	AASHTO T 113 (See Note)

1006-2.03(B) Fine Aggregate: "Lightweight particles" in the table of the second paragraph of the Standard Specifications is revised to read:

	AASHTO T 113	1.25%
Lightweight particles (Specific gravity less than 2.0)	(Except that the percent of lightweight particles shall be reported to the nearest 0.01%.)	(0.25% Max. Coal and Lignite*)
	,	

1006-2.03(B) Fine Aggregate: the last paragraph of the Standard Specifications is revised to read:

Fine aggregate shall be made into mortar and subjected to testing under AASHTO T 71, except that the mortar shall develop a compressive strength at seven and 28 days of not less than 90 percent of that developed by a mortar prepared in the same manner with the same Type II cement and graded sand conforming to the requirements of ASTM C 778.

1006-2.03(C) Coarse Aggregate: "Lightweight particles" in the table of the second paragraph of the Standard Specifications is revised to read:

	AASHTO T 113	4.05%
Lightweight particles (Specific gravity less than 2.0)	(Except that the percent of lightweight particles shall be reported to the nearest 0.01%.)	1.25% (0.25% Max. Coal and Lignite*)

1006-2.04(A) General Requirements: the first paragraph of the Standard Specifications is hereby deleted.

1006-2.04(B) Air-Entraining Admixtures: the first paragraph of the Standard Specifications is revised to read:

Air-entraining admixtures shall conform to the requirements of ASTM C 260.

Air-entraining admixtures shall be approved prior to their use in accordance with ADOT Materials Policy and Procedure Directive No. 2, "Certification and Acceptance of Chemical and Air-Entraining Admixtures for Portland Cement Concrete".

1006-2.04(C) Chemical Admixtures: the first paragraph of the Standard Specifications is revised to read:

Chemical admixtures shall conform to the requirements of ASTM C 494.

Chemical admixtures shall be approved prior to their use in accordance with ADOT Materials Policy and Procedure Directive No. 2, "Certification and Acceptance of Chemical and Air-Entraining Admixtures for Portland Cement Concrete".

1006-2.04(D) Supplementary Cementitious Material (Fly Ash, Natural Pozzolan, and Silica Fume): the first paragraph of the Standard Specifications is revised to read:

Supplementary cementitious materials may be used in addition to hydraulic cement. Supplementary cementitious materials shall be approved prior to their use in accordance with ADOT Materials Policy and Procedure Directive No. 13, "Certification and Acceptance of Hydraulic Cement, Fly Ash, Natural Pozzolan, Silica Fume, and Lime".

Supplementary Cementitious Material (Fly Ash, Natural Pozzolan, and Silica Fume): the last two paragraphs of the Standard Specifications are revised to read:

When a supplementary cementitious material with a calcium oxide content greater than 15 percent is proposed, the hydraulic cement/supplementary cementitious material blend shall be tested for sulfate expansion in accordance with ASTM C 1012. The maximum expansion shall be 0.10 percent at six months.

When either moderate or high sulfate resistant concrete is specified in the Special Provisions, the proposed hydraulic cement/supplementary cementitious material blend shall be tested for sulfate expansion in accordance with ASTM C 1012. When moderate sulfate resistance is specified, the maximum expansion shall be 0.10 percent at six months. When high sulfate resistance is specified, the maximum expansion shall be 0.05 percent at six months or 0.10 percent at one year.

1006-2.05 Concrete Curing Materials: the second paragraph of the Standard Specifications is revised to read:

Acceptance of concrete curing materials shall be as specified in ADOT Materials Policy and Procedure Directive No. 3, "Curing Compounds".

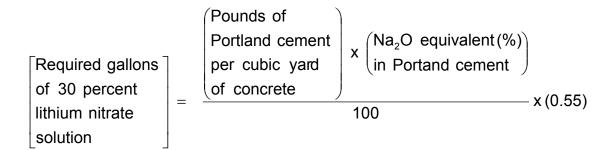
1006-3.01 Design Criteria: Table 1006-A of the Standard Specifications is revised to read:

TABLE 1006-A				
Class of Concrete	Minimum 28-Day Compressive Strength Required: psi (See Note 1)	Cementitious Material Content: Lbs per Cu Yd Minimum - Maximum (See Notes 2, 3, and 4)	Maximum Water/Cementitious Material Ratio (w/cm): Lb./Lb.	Slump Range: Inches
В	2,500	470 – 658	None	
S	2,500 3,000 (See Note 5) 3,500 4,000	520 – 752	0.55	(See Note 6)
	4,500	564 – 752	0.50	
	Greater than 4,500	564 - 800	0.45	
Р	4,000	564 – 658	None	0 – 4.5
Н	High performance	concrete as specified in	n project special provisi	ons.

- Note 1: Testing for compressive strength of cylinders for all classes of concrete shall be in accordance with the requirements of Arizona Test Method 314.
- Note 2: A supplementary cementitious material (fly ash, natural pozzolan, or silica fume) conforming to the requirements of Subsection 1006-2.04(D) may be used, as specified in paragraphs (a) through (f) below.
- (a) When Portland cement is used, a maximum of 25 percent, by weight of the cementitious material, may be an approved fly ash or natural pozzolan, except as specified in paragraphs (d), (e), and (f) below.
- (b) When Portland-pozzolan cement [Type IP (MS)] is used, fly ash or natural pozzolan is not allowed, except as specified in paragraphs (d), (e), and (f) below.
- (c) When silica fume is used, a maximum of 10 percent, by weight of either Portland cement or Portland-pozzolan cement, may be used.

- (d) When a compressive strength greater than 4,500 psi is required, supplementary cementitious material may be added in excess of the maximum cementitious material content. Fly ash or natural pozzolan may exceed 25 percent, by weight of the cementitious material, if approved by the Engineer.
- (e) When increased sulfate resistance is specified, the required amount of fly ash or natural pozzolan shall be incorporated into the concrete and may exceed 25 percent, by weight of the cementitious material.
- (f) For Class S concrete used in bridge decks, a minimum of 20 percent, by weight of the cementitious material, must be an approved Class F fly ash or natural pozzolan, unless otherwise approved by the Engineer.
- Note 3: For any concrete mix, other than for precast and/or prestressed bridge members, with a Portland cement content greater than 545 pounds per cubic yard, one of the options specified in paragraphs (a) through (e) below for the mitigation of a potential alkali silica reaction (ASR) shall be used:
- (a) A minimum of 20 percent Class F fly ash or natural pozzolan, by weight of the cementitious material, shall be used. The Class F fly ash or natural pozzolan shall have a calcium oxide content of 15 percent or less.
- (b) Instead of using Portland cement, Type IP (MS) Portland-pozzolan cement with a Class F fly ash or natural pozzolan content of at least 20 percent, by weight of the cementitious material, shall be used. The Class F fly ash or natural pozzolan shall have a calcium oxide content of 15 percent or less.
- (c) Limit the total alkali (Na₂O equivalent) to a maximum of 3.00 pounds per cubic yard of concrete, when calculated as follows:

(d) Introduce a lithium nitrate admixture, which has been approved by the Engineer, at a minimum dosage of 0.55 gallons of 30 percent lithium nitrate solution per pound of total alkali (Na_2O equivalent) per cubic yard of concrete. The required amount of lithium nitrate is calculated as follows:



(e) The coarse aggregate and the fine aggregate shall be tested separately in accordance with ASTM C 1260 to determine the potential for alkali silica reaction (ASR). When aggregates show the potential for ASR, as indicated by expansions of 0.10% or greater at 16 days after casting, sufficient mitigation for the expansion shall be determined in accordance with ASTM C 1567. The use of fly ash or natural pozzolan may exceed 25 percent, by weight of the cementitious material.

Note 4: Unless otherwise specified, the cementitious material content shall be as shown.

Note 5: Unless otherwise shown on the plans.

Note 6: The proposed slump shall be chosen by the contractor. Concrete at the proposed slump shall be sufficiently workable to allow proper placement without harmful segregation, bleeding, or incomplete consolidation.

Design Criteria: the second, third, and fourth paragraphs of the Standard Specifications are revised to read:

Air-entraining admixtures will be required for all classes of concrete placed at an elevation of 3,000 feet or above. The air content of the concrete mixture shall not be less than four percent nor more than seven percent by volume. However, no air-entrainment will be required for minor precast structures, precast pipe, and precast, prestressed structural members supporting a concrete deck slab or impervious overlay. Also, no air-entrainment will be required for any precast items constructed using the dry pack or no-slump method.

For elevations below 3,000 feet, air-entraining admixtures may be used at the option of the contractor. If air-entraining admixtures are used, the air content of the concrete mixture shall not exceed seven percent by volume.

Concrete that fails to conform to the air content requirements listed above for the respective elevation as determined by the Engineer, shall be rejected prior to placement.

Design Criteria: the first and second sentences of the sixth paragraph of the Standard Specifications are revised to read:

The coarse aggregate size designation for Class S or Class B concrete shall be chosen by the contractor and approved by the Engineer and shall conform to the size designation and grading requirements of AASHTO M 43. In choosing the size designation, the maximum size of coarse aggregate shall not be larger than one fifth of the narrowest dimension between the sides of adjacent forms, or two thirds of the minimum clear spacing between reinforcing bars, or two thirds of the minimum clear spacing between reinforcing bars and the sides of adjacent forms, or one third of the depth of the slab, whichever is least.

Design Criteria: the first sentence of the seventh paragraph of the Standard Specifications is revised to read:

Coarse aggregate for Class P concrete used to construct Portland cement concrete pavement without load transfer dowels shall be separated into two or more stockpiles.

Design Procedures: the first paragraph of the Standard Specifications is revised to read:

At least two weeks prior to the appropriate concreting operation, the contractor shall furnish a mix design for each class of concrete and each strength of Class S concrete for review and approval. More than one mix design for each class of concrete and each strength of Class S concrete may be submitted for approval provided specific items and locations of intended uses accompany the mix design. The contractor shall substantiate each mix design by furnishing test data and providing all details of the mixtures proposed for use. Mix designs, for other than precast or prestressed concrete, shall be prepared by or under the direction of, and signed by, a registered professional engineer, a NICET Level III or higher certified technician in the concrete subfield, a NRMCA Level 3 Certified Concrete Technologist, or an ACI certified Concrete Laboratory Testing Technician Level 2 or Grade II. Mix designs for precast or prestressed concrete shall be prepared by or under the direct supervision of, and signed by, either one of the individuals listed above or a PCI Quality Control Technician/Inspector Level II or higher. Individuals preparing and submitting mix designs shall have experience in the development of mix designs and mix design testing for the respective type of concrete.

Design Procedures: the second and third paragraphs of the Standard Specifications are revised to read:

The complete solid volume mix designs submitted for approval shall include all weights and volumes of all ingredients. The brand, type, and source of hydraulic cement and admixtures, the coarse aggregate size number designation, source of aggregates, the specific gravities of all ingredients, the proposed slump, the water/cementitious material ratio, a product code to identify the mix design, and the intended use of each mix design shall be an integral part of each mix design.

The use of new and previously used mix designs, and the requirements for trial batches, will be as required by ADOT Materials Policy and Procedure Directive No. 15, "Submittal and Approval of Portland Cement Concrete Mix Designs".

1006-4.01 General Requirements: of the Standard Specifications is revised to read:

The contractor may obtain concrete for each class of concrete and for each strength of Class S concrete from a source approved by the Engineer in lieu of establishing a batch plant at the project site.

For each class of concrete and each strength of Class S concrete, except for Class P concrete produced in a batch plant at the site and used exclusively for Class P work, the contractor shall furnish a delivery ticket for each batch of concrete. The minimum information to be shown on each delivery ticket shall be the date, time batched, truck identification number, name or identification of batch plant, name of contractor, name and location of project, the quantity of concrete, the batch weights/volumes or mix design product code, the amount of permissible additional water to meet the design water/cementitious material ratio, and the number of revolutions that the concrete has been mixed at mixing speed in a truck mixer. An authorized representative of the contractor shall be responsible for each delivery ticket and shall sign each delivery ticket accepting the contractor's responsibility for the concrete. The representative shall immediately furnish the delivery ticket to the Engineer.

When requested by the Engineer, the contractor shall supply a separate record for each batch of concrete which shows the batch weight/volume of each individual ingredient.

- **1006-4.02(A) Hydraulic Cement:** the last sentence of the first paragraph of the Standard Specifications is hereby deleted:
- **1006-4.03(A) General Requirements:** the last sentence of the first paragraph of the Standard Specifications is revised to read:

Concrete may be mixed in a mobile mixer at the site for Class S or Class B concrete, provided written permission of the Engineer is granted.

1006-4.03(B) Mixing in a Stationary Mixer: the last sentence of the third paragraph of the Standard Specifications is revised to read:

The mixing time shall be not less than 60 seconds for one cubic yard and shall be increased 15 seconds for each additional cubic yard or fraction thereof for Class S or Class B concrete.

1006-4.03(C) Mixing in Truck Mixers: the first sentence of the last paragraph of the Standard Specifications is revised to read:

If additional mixing water is required to maintain the mix design water/cementitious material ratio, the concrete shall be mixed by a minimum of 30 revolutions of the drum at mixing speed after the water has been added, prior to discharge of any concrete for placement.

1006-4.03(D) Mixing in Mobile Mixers: of the Standard Specifications is revised to read

Concrete mixing in mobile mixers for Class S or Class B concrete shall be performed in accordance with the requirements of AASHTO M 241.

1006-4.04 Consistency: the second paragraph of the Standard Specifications is revised to read:

The contractor shall furnish Class S and Class B concrete having the slump shown on the approved mix design, with a permissible variation of \pm one inch when the slump shown on the approved mix design is four inches or less, and a permissible variation of \pm 1½ inches when the slump shown on the approved mix design is greater than four inches. However, when an approved high range water reducing chemical admixture (ASTM C 494, Type F or Type G) conforming to the requirements of Subsection 1006-2.04 is used, the permissible variation will be \pm two inches, regardless of the slump shown on the approved mix design.

1006-5 Weather Limitations: the title of the Standard Specifications is revised to read:

1006-5 Concrete Temperature and Weather Limitations:

1006-5.01 General Requirements: of the Standard Specifications is revised to read:

The temperature of the concrete mixture immediately before placement shall not be less than 50 degrees F nor greater than 90 degrees F. Concrete that fails to conform to this temperature requirement shall be rejected prior to placement.

Under rainy conditions, placing of concrete shall be stopped before the quantity of surface water is sufficient to cause a flow or wash of the concrete surface or have a detrimental effect on the finished concrete and acceptance parameters.

Placing of concrete shall immediately cease if the hauling vehicles or any equipment or pedestrian traffic tracks mud on the prepared base or changes the allowable subgrade dimensional tolerances for Class P concrete and slabs placed on subgrade for Class S or Class B concrete.

Hot Weather Concreting: of the Standard Specifications is revised to read:

Forms, subgrade, and reinforcing steel shall be sprinkled with cool water just prior to the placement of concrete.

Mix water may be cooled by refrigeration, liquid nitrogen, or well-crushed ice of a size that will melt completely during the mixing operation. If crushed ice is used, it shall be substituted for part of the mix water on a pound for pound basis.

1006-5.03 Cold Weather Concreting: of the Standard Specifications is revised to read:

Concrete shall not be placed on or against ice-coated forms, reinforcing steel, structural steel, conduits, or construction joints; nor on or against snow, ice, or frozen earth materials. Immediately prior to placing concrete, the temperature of forms, reinforcing steel, earthen material, or any other material that will come in contact with the freshly placed concrete shall be a minimum temperature of 40 degrees F. If artificial heat is used to adjust the temperature of the items that will come in contact with the freshly mixed concrete, the temperature of these items shall not exceed 10 degrees F greater than that of the concrete being placed.

Concrete operations shall be discontinued when a descending ambient temperature in the shade and away from artificial heat falls below 40 degrees F. Concrete operations shall not be resumed until an ascending ambient temperature in the shade and away from artificial heat exceeds 35 degrees F unless otherwise approved by the Engineer.

Mixing and placing concrete shall continue no later in any day than that time which will allow sufficient time to place and protect the concrete already poured before the ambient temperature drops to 35 degrees F.

Concrete shall be protected in a manner to maintain all concrete surface temperatures at not less than 50 degrees F for a period of 72 hours after placement and at not less than 40 degrees F for an additional 96 hours.

The contractor may use equipment to heat the aggregates or water, or both, prior to mixing. If aggregates are heated, the minimum temperature of the heated aggregate shall be 60 degrees F and the aggregates shall have no chunks of ice or frozen aggregate present. Equipment used to heat the aggregates shall be such that consistent temperatures are obtained throughout the aggregate within each batch and from one batch to another. Water shall not be heated in excess of 150 degrees F unless the water is mixed with the aggregate prior to the addition of cement to the batch. During the heating or mixing process, cement shall not be added to water and aggregate combinations which exceed 100 degrees F.

When weather forecasts indicate a probability that ambient temperatures will fall below 35 degrees F during the placement or curing periods, the contractor shall submit a cold

weather concreting plan to the Engineer for approval prior to concrete placement. The cold weather concreting plan shall detail methods and equipment which will be used to ensure that the required concrete temperatures are maintained. The contractor shall provide adequate cold weather protection in the form of insulation and/or heated enclosures to protect the concrete after placement. For bridge decks and suspended structures, the cold weather concreting plan shall include protection measures for both the top and bottom surfaces of the concrete. This protection shall maintain concrete surface temperatures as specified above at all locations in the structure. When artificial heating is required, the heating units shall not locally heat or dry the surface of the concrete.

When a cold weather concreting plan is required, the Engineer may require concrete temperatures to be measured and continuously recorded by the use of temperature sensing devices during the entire curing period. The contractor shall provide the temperature sensing devices and recording instruments. The contractor shall install temperature sensing devices near the surface of the concrete at locations and depths designated by the Engineer. When concrete is placed on a bridge deck or suspended structure, both the bottom surface and the top surface shall be monitored with temperature sensing devices. Temperature sensing devices and recording instruments shall be approved by the Engineer. The contractor shall continuously monitor the concrete temperature and provide the recorded data to the Engineer at any time upon request.

If the surface concrete temperature at any location in the structure falls below 35 degrees F during the curing period, the Engineer may direct the contractor to core the areas in question at the locations indicated by the Engineer. The contractor shall submit the cores to a petrographer for examination in accordance with ASTM C 856. Concrete damaged by frost, as determined by the petrographer, shall be removed and replaced at no additional cost to the Department. All costs associated with coring, transmittal of cores, and petrographic examination shall be borne by the contractor regardless of the outcome of the petrographic examination.

The placing of concrete will not be permitted until the Engineer is satisfied that all the necessary protection equipment and materials are on hand at the site and in satisfactory working condition.

Concrete requiring cold weather protection shall have such protection removed at the end of the required curing period in such a manner that will permit a gradual drop in the concrete temperatures.

1006-7.01 General: the second paragraph of the Standard Specifications is revised to read:

Rejection of concrete will also occur due to insufficient compressive strength. Concrete compressive strength requirements consist of the specified strength which the concrete shall attain before various loads or stresses are applied and a minimum strength at 28 days.

General: the last sentence of the third paragraph of the Standard Specifications is revised to read:

Sampling and testing for compressive strength will be performed on all classes of concrete furnished, including each strength specified on the project plans for Class S concrete.

- **Sampling and Testing of Concrete:** the first sentence of item (1) of the second paragraph of the Standard Specifications is revised to read:
 - (1) Concrete for Class S or Class B shall be sampled only once during discharge in the middle portion of the batch.
- **Sampling and Testing of Concrete:** of the Standard Specifications is modified to add:

If approved by the Engineer, and unless otherwise specified, Arizona Test Method 318 may be used to estimate concrete strength by the maturity method. The maturity method shall not substitute for compressive strength acceptance testing (28-day test cylinder breaks). The contractor shall submit a written request to the Engineer prior to using the maturity method. If its use is approved by the Engineer, the contractor shall be responsible to develop the strength-maturity relationship and shall also be responsible to provide the maturity meter(s) and digital data loggers necessary, as well as performing all required testing, all at no additional cost to the Department.

1006-7.03(A) Class S and Class B Concrete: of the Standard Specifications is revised to read:

For Class S concrete with a compressive strength requirement less than 4000 psi, a sample of concrete for the required tests, as specified in Subsection 1006-7.02, will be taken on a daily basis for each 100 cubic yards, or fraction thereof, of continuously placed concrete from each batch plant. For Class S concrete with a compressive strength requirement equal to or greater than 4000 psi, a sample of concrete for the required tests, as specified in Subsection 1006-7.02, will be taken on a daily basis for each 50 cubic yards, or fraction thereof, of continuously placed concrete from each batch plant. For Class B concrete, a sample of concrete for the required tests, as specified in Subsection 1006-7.02, will be taken for each 100 cubic yards placed from each batch plant. For Class S or Class B concrete placed at elevations of 3,000 feet or above, air content testing shall be performed for each 50 cubic yards placed, regardless of the compressive strength requirement. An additional sample or samples for any of the required tests may be taken at an interval of less than the sampling frequency specified above, at the discretion of the Engineer, on any batch or load of concrete. A sample for the required tests on daily placements of 10 cubic yards or less may be taken at the discretion of the Engineer.

1006-7.03(B) Class E Concrete: of the Standard Specifications is revised to read:

1006-7.03(B) BLANK

1006-7.06(A) Class P Concrete: the fourth sentence of the second paragraph of the Standard Specifications is revised to read:

Cores must be obtained under the observation of an ADOT representative and delivered to the Engineer in time to allow complete testing within 48 days of placement. Testing shall be performed by the Department.

1006-7.06(B) Class S and Class B Concrete: the second paragraph of the Standard Specifications is revised to read:

Concrete failing to meet at least 85 percent of the 28-day compressive strength for specified strengths of 3,000 pounds per square inch and below, 90 percent for a specified strength of 3,500 pounds per square inch, or 95 percent for specified strengths of 4,000 pounds per square inch and above, or any concrete failing to meet the other requirements of Subsection 1006-7.01, will be rejected and removed at no additional cost to the Department and replaced with concrete which meets the specified requirements, unless the contractor can submit evidence that will indicate to the Engineer that the strength and quality of the concrete is such that the concrete should be considered acceptable and be allowed to remain in place.

1006-7.06(B) Class S and Class B Concrete: the third sentence of the last paragraph of the Standard Specifications is revised to read:

All cores shall be obtained and tested in accordance with the requirements of Arizona Test Method 317. Testing shall be performed by the Department.

1006-7.06(C) Class E Concrete: of the Standard Specifications is revised to read:

1006-7.06(C) BLANK

(1006QCPC, 07/12/05)

SECTION 1006 PORTLAND CEMENT CONCRETE:

1006-4.01 General Requirements: of the Standard Specifications is modified to add:

1006-4.01(A) Contractor Quality Control:

The contractor shall perform the quality control measures described in Subsection 106.04(C). At the weekly meeting, the contractor shall be prepared to explain and discuss how the following processes will be employed.

- (a) Aggregate Production, including crusher methods, pit extraction, and washing.
- (b) Stockpile Management, including stacking methods, separation technique, plant feed technique, stockpile pad thickness, and segregation prevention.
- (c) Mixing and Transport, including mixing time and revolutions, water and concrete temperature, integrity of mixing equipment, sight glass for water, slump meters, batch ticket, and travel time.
- (d) Proportioning, including scale calibration, water added, water meter moisture correction, and bin loading.

The contractor shall obtain samples and perform the tests specified in the following table:

CONTRACTOR QUALITY CONTROL TESTING REQUIREMENTS				
TYPE OF	TEST	SAMPLING	MINIMUM TESTING	
TEST	METHOD	POINT	FREQUENCY	
	Fine Aggregate	for PCC (Class S or	Class P)	
Gradation	ARIZ 201	Crusher Belt	1 per 750 CV	
Sand Equivalent	AASHTO T 176	or Stockpile	1 per 750 CY of Concrete	
	Coarse Aggregat	te for PCC (Class S o	r Class P)	
Gradation	ARIZ 201	Crusher Belt	1 per 750 CY	
Gradation	ARIZ ZUT	or Stockpile	of Concrete	
Class S Portland Cement Concrete				
Entrained Air	AASHTO T 152	At Point	1 per 40 CY	
Slump	AASHTO T 119	of Discharge	of Concrete	

(1007REFS, 11/05/13)

SECTION 1007 - RETROREFLECTIVE SHEETING:

General Requirements: the last two sentences of the first paragraph of the Standard Specifications are revised to read:

Sheeting shall conform to criteria listed in the most current version of ASTM D 4956 for the applicable type and class, unless otherwise specified.

Material Types: of the Standard Specifications is revised to read:

Sheeting for permanent warning signs, regulatory signs, and overhead-mounted guide signs, including all sign legends and borders, shall be ASTM Type XI.

Sheeting for all warning signs with yellow backgrounds shall be Type XI fluorescent retroreflective yellow.

Sheeting for information signs, ground-mounted guide signs, and marker signs, including all sign legends and borders, shall be ASTM Type IX or XI.

Sheeting for permanent object markers and delineators on a rigid substrate with yellow backgrounds, including guardrail end treatments, guardrail markers, rigid delineators, and impact attenuators, shall be Type XI fluorescent retroreflective yellow.

Sheeting for permanent object markers and delineators on a rigid substrate in colors other than yellow, including guardrail end treatments, guardrail markers, rigid delineators, and impact attenuators, shall be ASTM Type IX or XI.

Sheeting for object markers and delineators on a flexible or plastic substrate, including flexible delineators and sand barrels, shall be ASTM Type VIII, IX or XI.

For temporary regulatory and guide signs on a rigid substrate with fluorescent retroreflective orange sheeting, ASTM sheeting Types VIII, IX, or XI shall be used.

For temporary regulatory and guide signs on a rigid substrate in colors other than fluorescent retroreflective orange, ASTM sheeting Types IV, VIII, IX, or XI shall be used.

For retroreflective orange temporary signs on a flexible or roll-up substrate, ASTM Type VI sheeting shall be used.

All temporary signs (rigid, flexible, or roll-up) with orange backgrounds shall use fluorescent retroreflective orange sheeting, except that non-reflective sign materials may be used for temporary signs where the signs will be clearly visible under available natural light.

For barricades and other temporary channelizing devices, ASTM sheeting Types IV, VIII, IX, or XI shall be used.

Sheeting for Adopt-A-Highway signs shall be ASTM Type I, IV, or XI.

Logo signs shall be ASTM Type I, IX, or XI.

When more than one sheeting type is allowed, the contractor may use any of the types listed, provided that materials used for a particular application shall be of the same ASTM type, manufacturer, and product for all signs of the same type in the project.

Opaque films used with sheeting shall be acrylic type films.

Direct-applied and demountable black characters shall be non-reflective.

1007-3 Visual Appearance, Luminance and Color Requirements: of the Standard Specifications is revised to read:

Except as specified herein, the color of the sheeting, ink or film shall conform to the ADOT Manual of Approved Signs, the Manual on Uniform Traffic Control Devices (MUTCD), and the plans.

All sheeting, inks and film used shall be uniformly colored so there is no visual variation in their appearance on the same sign or from sign to sign of the same colors.

Standard colors specified for sheeting, processing inks, and films shall, as applicable, match visually and be within the color tolerance limits required by Highway Tolerance Charts issued by the Federal Highway Administration. Additionally, for the retroreflective sheeting, unless otherwise noted, the Luminance Factor (Daytime Luminance) and Color Specification Limits (Daytime) shall conform to the applicable requirements of ASTM D 4956.

In addition to the luminance and color requirements, fluorescent orange sheeting and fluorescent yellow sheeting shall have the capacity to effectively fluoresce outdoors under low light conditions. For all applications requiring fluorescent orange sheeting or fluorescent yellow sheeting, the contractor shall provide a letter to the Engineer from the manufacturer certifying that the sheeting to be used is fluorescent.

Adhesive: the first paragraph of the Standard Specifications is revised to read:

Reflective sheeting and film adhesives shall be Class I as specified in ASTM D 4956 and as modified herein.

Adhesive: the third paragraph of the Standard Specifications is hereby deleted:

1007-8 Durability Requirements: the second and third paragraphs of the Standard Specifications are revised to read:

Sheeting shall be weather-tested as specified above in Subsection 1007-7. Sheeting weather-testing periods and durability ratings shall be as specified in Table 1007-8. In all cases, the related inks and films shall be tested along with the respective sheeting, and shall be subject to the same durability requirements as the sheeting.

	TABLE 1007-8				
ASTM Sheeting Type	Color	Weather-testing period, months	Durability rating, years		
XI	Fluorescent yellow	42	7		
XI	Fluorescent orange	18	3		
XI	All other colors	60	10		
IX	Fluorescent orange	18	3		
IX	All other colors	60	10		
VIII	Fluorescent orange	18	3		
VIII	All other colors	30	5		
VI	Fluorescent orange	18	3		
IV	All colors	30	5		
l	All colors	30	5		

(1011JMAT, 10/20/08)

SECTION 1011 JOINT MATERIALS:

Joint Sealant (Hot-Poured): the title and text of the Standard Specifications is revised to read:

1011-3 Joint Sealant (Hot-Applied):

Joint sealant material, other than asphalt-rubber sealant, shall be a hot-applied type, conforming to the requirements of ASTM D 3406 or ASTM D 7116, as appropriate. Joint sealant shall not contain any coal-tar materials.

Asphalt-rubber joint sealant material shall be a hot-applied type, conforming to the requirements of ASTM D 6690, Type I or Type II.

The following requirement shall be added to the "Packaging and Package Marking" requirements of ASTM D 3406, ASTM D 7116, and ASTM D 6690:

The minimum ambient temperature during application and ambient temperatures under various storage conditions shall be clearly marked on the container.

Certificates of Compliance conforming to the requirements of Subsection 106.05 shall be submitted.

(1012GRDRL, 10/30/08)

SECTION 1012 GUARDRAIL MATERIALS:

1012-2 Fasteners, Elements, Posts and Blocks: the title and first paragraph of the Standard Specifications are revised to read:

1012-2 Fasteners, Rail Elements, Posts and Blocks:

Guardrail fasteners, rail elements, posts, blocks, and other components shall conform to the requirements of ARTBA. Rail elements shall be galvanized after fabrication, with fabrication to include forming, cutting, shearing, punching, drilling, bending, welding, and riveting.

(1013BRPD, 10/09/08)

SECTION 1013 - BEARING PADS:

TABLE 1013-2: FABRICATION TOLERANCES: Item "7. Thickness" of the Standard Specifications is revised to read:

+)
inch

(1014FAB, 5/07/13)

SECTION 1014 GEOSYNTHETICS:

General Requirements: the third sentence of the fourth paragraph of the Standard Specifications is revised to read:

Samples shall be a minimum of six feet long by the full roll width.

Pavement Fabric: "Weight: oz./sq. yd.", "Asphalt Retention: gal./sq. yd.", and the footnote in the table of the first paragraph of the Standard Specifications are revised to read:

Property	Requirement	Test Method
Weight: oz./sq. yd.	4.0 - 6.0	ASTM D 3776
Asphalt Retention: gal./sq. yd.	0.2 minimum	ASTM D 6140

^{*} Minimum - Average value in weaker principal direction. All numerical values represent minimum average roll values, i.e., the average test result in the weaker principle direction for a lot shall meet or exceed the minimum values listed when sampled according to ASTM D 4354 and tested according to the test method specified above.

- **1014-2 Pavement Fabric:** the last sentence of the last paragraph of the Standard Specifications is hereby deleted:
- **Geogrid:** the last sentence of the last paragraph of the Standard Specifications is hereby deleted:

1014-4.01(A) Nonwoven: of the Standard Specifications is revised to read:

Low survivability, nonwoven separation fabric shall meet the following physical requirements:

Property	Requirement (Average Roll Value) (1)	Test Method
Grab Tensile Strength: lbs.	90 min.	ASTM D 4632
Grab Elongation at Break: %	45 min., 115 max. (2)	ASTM D 4632
Puncture Strength: lbs.	30 min.	ASTM D 4833
Burst Strength: psi	130 min.	ASTM D 3786
Trapezoidal Tear: lbs.	30 min.	ASTM D 4533
Permittivity: second ⁻¹	0.07 min.	ASTM D 4491
Apparent Opening Size: U.S. Standard sieve size	30 – 140	ASTM D 4751
Ultraviolet Stability: %	70 min.	ASTM D 4355

- (1) Average roll values represent the average test results for a lot in the weaker direction when sampled according to ASTM D 4354 and tested according to the test method specified above.
- (2) If the average grab elongation of the fabric is greater than 115 percent at break, the elongation will be acceptable if the grab tensile strength requirement is met prior to or at 115 percent elongation.

1014-4.02(A) Non-woven: of the Standard Specifications is revised to read:

Moderate survivability, nonwoven separation fabric shall meet the following physical requirements:

Property	Requirement (Average Roll Value) (1)	Test Method
Grab Tensile Strength: lbs.	140 min.	ASTM D 4632
Grab Elongation at Break: %	45 min., 115 max. (2)	ASTM D 4632
Puncture Strength: lbs.	50 min.	ASTM D 4833
Burst Strength: psi	210 min.	ASTM D 3786
Trapezoidal Tear: lbs.	40 min.	ASTM D 4533
Permittivity: second ⁻¹	0.07 min.	ASTM D 4491
Apparent Opening Size:	30 – 140	ASTM D 4751
U.S. Standard sieve size		A31101 D 4731
Ultraviolet Stability: %	70 min.	ASTM D 4355

- (1) Average roll values represent the average test results for a lot in the weaker direction when sampled according to ASTM D 4354 and tested according to the test method specified above.
- (2) If the average grab elongation of the fabric is greater than 115 percent at break, the elongation will be acceptable if the grab tensile strength requirement is met prior to or at 115 percent elongation.

1014-4.03(A) Nonwoven: of the Standard Specifications is revised to read:

High survivability, nonwoven separation fabric shall meet the following physical requirements:

Property	Requirement (Average Roll Value) (1)	Test Method
Grab Tensile Strength: lbs.	200 min.	ASTM D 4632
Grab Elongation at Break: %	45 min., 115 max. (2)	ASTM D 4632
Puncture Strength: lbs.	75 min.	ASTM D 4833
Burst Strength: psi	320 min.	ASTM D 3786
Trapezoidal Tear: lbs.	50 min.	ASTM D 4533
Permittivity: second ⁻¹	0.07 min.	ASTM D 4491
Apparent Opening Size: U.S. Standard sieve size	30 – 140	ASTM D 4751
Ultraviolet Stability: %	70 min.	ASTM D 4355

- (1) Average roll values represent the average test results for a lot in the weaker direction when sampled according to ASTM D 4354 and tested according to the test method specified above.
- (2) If the average grab elongation of the fabric is greater than 115 percent at break,

the elongation will be acceptable if the grab tensile strength requirement is met prior to or at 115 percent elongation.

1014-4.04(A) Nonwoven: of the Standard Specifications is revised to read:

Very high survivability, nonwoven separation fabric shall meet the following physical requirements:

Property	Requirement (Average Roll Value) (1)	Test Method
Grab Tensile Strength: lbs.	270 min.	ASTM D 4632
Grab Elongation at Break: %	45 min., 115 max. (2)	ASTM D 4632
Puncture Strength: lbs.	110 min.	ASTM D 4833
Burst Strength: psi	430 min.	ASTM D 3786
Trapezoidal Tear: lbs.	75 min.	ASTM D 4533
Permittivity: second ⁻¹	0.07 min.	ASTM D 4491
Apparent Opening Size: U.S. Standard sieve size	30 – 140	ASTM D 4751
Ultraviolet Stability: %	70 min.	ASTM D 4355

- (1) Average roll values represent the average test results for a lot in the weaker direction when sampled according to ASTM D 4354 and tested according to the test method specified above.
- (2) If the average grab elongation of the fabric is greater than 115 percent at break, the elongation will be acceptable if the grab tensile strength requirement is met prior to or at 115 percent elongation.

1014-4.04(B) Woven: of the Standard Specifications is revised to read:

Very high survivability, woven separation fabric shall meet the following physical requirements:

Property	Requirement (Average Roll Value) (1)	Test Method
Grab Tensile Strength: lbs.	340 min.	ASTM D 4632
Grab Elongation at Break: %	13 Min., 115 Max. (2)	ASTM D 4632
Puncture Strength: lbs.	130 min.	ASTM D 4833
Burst Strength: psi	500 min.	ASTM D 3786
Trapezoidal Tear: lbs.	90 min.	ASTM D 4533
Permittivity: second ⁻¹	0.07 min.	ASTM D 4491
Apparent Opening Size: U.S. Standard sieve size	30 – 140	ASTM D 4751
Ultraviolet Stability: %	70 min.	ASTM D 4355

(1) Average roll values represent the average test results for a lot in the weaker direction when sampled according to ASTM D 4354 and tested according to the

test method specified above.

(2) If the average grab elongation of the fabric is greater than 115 percent at break, the elongation will be acceptable if the grab tensile strength requirement is met prior to or at 115 percent elongation.

1014-6.02 Geocomposite Wall Drain Fabric: of the Standard Specifications is revised to read:

The geotextile wall drain fabric shall be laminated onto or adhere to the side of the drainage core which will face the backfill. The geotextile fabric shall be a non-woven polyester or polypropylene fabric meeting the following physical requirements:

Property	Requirement (Average Roll Value) (1)	Test Method
Weight: oz./sq. yd.	4.0 min.	ASTM D 3776
Grab Tensile Strength: lbs.	90 min.	ASTM D 4632
Grab Elongation at Break: %	35 min.,115 max. (2)	ASTM D 4632
Mullen Burst Strength: psi	140 min.	ASTM D 3786
Trapezoidal Tear: lbs.	30 min.	ASTM D 4533
Puncture Strength: lbs.	30 min.	ASTM D 4833
Apparent Opening Size: U.S. Standard sieve size	30 – 140	ASTM D 4751
Permittivity: second ⁻¹	0.50 min.	ASTM D 4491
Ultraviolet Stability: %	70 min.	ASTM D 4355

- (1) Average roll values represent the average test results for a lot in the weaker direction when sampled according to ASTM D 4354 and tested according to the test method specified above.
- (2) If the average grab elongation of the fabric is greater than 115 percent at break, the elongation will be acceptable if the grab tensile strength requirement is met prior to or at 115 percent elongation.

A minimum three-inch wide flap of geotextile fabric shall extend beyond both longitudinal edges of the geocomposite core. The geotextile fabric shall cover the full length of the core.

1014-7.02 Geocomposite Edge Drain Fabric: of the Standard Specifications is revised to read:

The geotextile edge drain fabric shall completely wrap around the drainage core material in a snug manner and may be permanently bonded to the core. The geotextile fabric shall be a non-woven polyester or polypropylene fabric meeting the following physical requirements:

Property	Requirement (Average Roll Value) (1)	Test Method
Weight: oz./sq. yd.	4.0 min.	ASTM D 3776
Grab Tensile Strength: lbs.	90 min.	ASTM D 4632
Grab Elongation at Break: %	35 min., 115 max. (2)	ASTM D 4632
Mullen Burst Strength: psi	140 min.	ASTM D 3786
Trapezoidal Tear: lbs.	30 min.	ASTM D 4533
Puncture Strength: lbs.	30 min.	ASTM D 4833
Apparent Opening Size: U.S. Standard sieve size	30 – 140	ASTM D 4751
Permittivity: second ⁻¹	0.50 min.	ASTM D 4491
Ultraviolet Stability: %	70 min.	ASTM D 4355

- (1) Average roll values represent the average test results for a lot in the weaker direction when sampled according to ASTM D 4354 and tested according to the test method specified above.
- (2) If the average grab elongation of the fabric is greater than 115 percent at break, the elongation will be acceptable if the grab tensile strength requirement is met prior to or at 115 percent elongation.

Temporary Silt Fence Fabric: the last two paragraphs of the Standard Specifications are revised to read:

The fabric shall meet the following physical requirements:

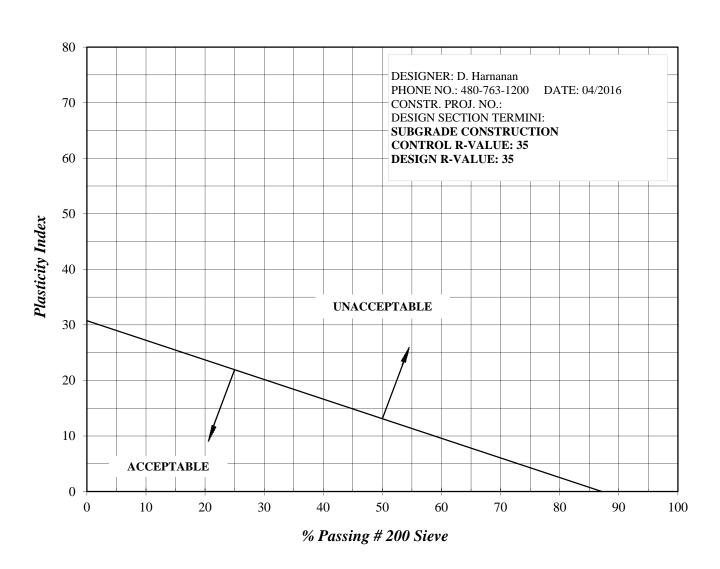
Property	Requirement (Average Roll Value) (1)	Test Method
Grab Tensile Strength: lbs.	100 min.	ASTM D 4632
Elongation at 50 % of min. tensile strength (60 lb.): %	50 max.	ASTM D 4632
Permittivity: second ⁻¹	0.05 min.	ASTM D 4491
Apparent Opening Size: U.S. Standard sieve size	30 max.	ASTM D 4751
Ultraviolet Stability: %	70 min.	ASTM D 4355

(1) Average roll values represent the average test results for a lot in the weaker direction when sampled according to ASTM D 4354 and tested according to the test method specified above.

Appendix A

Subgrade Acceptance Chart

MMO MO 001 T0021 01C 000-MMO-0(216)T Oatman – Topock Highway (Old Route 66)



SUBGRADE ACCEPTANCE CHART

LIST OF SUBCONTRACTORS, SUPPLIERS, SERVICE PROVIDERS AND MANUFACTURERS BIDDING ON ADOT CONTRACTS

This form must be submitted to the Civil Rights Office by 4:00 p.m. on the fifth working day after the opening of bids. You may make copies of this form. List all companies that bid with your firm on this contract.

FAILURE TO SUBMIT THE REQUIRED INFORMATION BY THE STATED TIME AND IN THE MANNER HEREIN SPECIFIED SHALL BE CAUSE FOR THE BIDDER TO BE DEEMED NONRESPONSIVE.

Project No.	TRACS	No	Bidder	
Firm Name		Contact Info	ormation (address or pho	one no)
		Maratala		***************************************
			···	

REQUIRED CONTRACT PROVISIONS FEDERAL-AID CONSTRUCTION CONTRACTS

- I. General
- II. Nondiscrimination
- III. Nonsegregated Facilities
- IV. Davis-Bacon and Related Act Provisions
- Contract Work Hours and Safety Standards Act Provisions
- VI. Subletting or Assigning the Contract
- VII. Safety: Accident Prevention
- VIII. False Statements Concerning Highway Projects
- IX. Implementation of Clean Air Act and Federal Water Pollution Control Act
- Compliance with Governmentwide Suspension and Debarment Requirements
- Certification Regarding Use of Contract Funds for Lobbying

ATTACHMENTS

A. Employment and Materials Preference for Appalachian Development Highway System or Appalachian Local Access Road Contracts (included in Appalachian contracts only)

I. GENERAL

1. Form FHWA-1273 must be physically incorporated in each construction contract funded under Title 23 (excluding emergency contracts solely intended for debris removal). The contractor (or subcontractor) must insert this form in each subcontract and further require its inclusion in all lower tier subcontracts (excluding purchase orders, rental agreements and other agreements for supplies or services).

The applicable requirements of Form FHWA-1273 are incorporated by reference for work done under any purchase order, rental agreement or agreement for other services. The prime contractor shall be responsible for compliance by any subcontractor, lower-tier subcontractor or service provider.

Form FHWA-1273 must be included in all Federal-aid designbuild contracts, in all subcontracts and in lower tier subcontracts (excluding subcontracts for design services, purchase orders, rental agreements and other agreements for supplies or services). The design-builder shall be responsible for compliance by any subcontractor, lower-tier subcontractor or service provider.

Contracting agencies may reference Form FHWA-1273 in bid proposal or request for proposal documents, however, the Form FHWA-1273 must be physically incorporated (not referenced) in all contracts, subcontracts and lower-tier subcontracts (excluding purchase orders, rental agreements and other agreements for supplies or services related to a construction contract).

2. Subject to the applicability criteria noted in the following sections, these contract provisions shall apply to all work performed on the contract by the contractor's own organization and with the assistance of workers under the contractor's immediate superintendence and to all work performed on the contract by piecework, station work, or by subcontract.

- 3. A breach of any of the stipulations contained in these Required Contract Provisions may be sufficient grounds for withholding of progress payments, withholding of final payment, termination of the contract, suspension / debarment or any other action determined to be appropriate by the contracting agency and FHWA.
- 4. Selection of Labor: During the performance of this contract, the contractor shall not use convict labor for any purpose within the limits of a construction project on a Federal-aid highway unless it is labor performed by convicts who are on parole, supervised release, or probation. The term Federal-aid highway does not include roadways functionally classified as local roads or rural minor collectors.

II. NONDISCRIMINATION

The provisions of this section related to 23 CFR Part 230 are applicable to all Federal-aid construction contracts and to all related construction subcontracts of \$10,000 or more. The provisions of 23 CFR Part 230 are not applicable to material supply, engineering, or architectural service contracts.

In addition, the contractor and all subcontractors must comply with the following policies: Executive Order 11246, 41 CFR 60, 29 CFR 1625-1627, Title 23 USC Section 140, the Rehabilitation Act of 1973, as amended (29 USC 794), Title VI of the Civil Rights Act of 1964, as amended, and related regulations including 49 CFR Parts 21, 26 and 27; and 23 CFR Parts 200, 230, and 633.

The contractor and all subcontractors must comply with: the requirements of the Equal Opportunity Clause in 41 CFR 60-1.4(b) and, for all construction contracts exceeding \$10,000, the Standard Federal Equal Employment Opportunity Construction Contract Specifications in 41 CFR 60-4.3.

Note: The U.S. Department of Labor has exclusive authority to determine compliance with Executive Order 11246 and the policies of the Secretary of Labor including 41 CFR 60, and 29 CFR 1625-1627. The contracting agency and the FHWA have the authority and the responsibility to ensure compliance with Title 23 USC Section 140, the Rehabilitation Act of 1973, as amended (29 USC 794), and Title VI of the Civil Rights Act of 1964, as amended, and related regulations including 49 CFR Parts 21, 26 and 27; and 23 CFR Parts 200, 230, and 633.

The following provision is adopted from 23 CFR 230, Appendix A, with appropriate revisions to conform to the U.S. Department of Labor (US DOL) and FHWA requirements.

1. Equal Employment Opportunity: Equal employment opportunity (EEO) requirements not to discriminate and to take affirmative action to assure equal opportunity as set forth under laws, executive orders, rules, regulations (28 CFR 35, 29 CFR 1630, 29 CFR 1625-1627, 41 CFR 60 and 49 CFR 27) and orders of the Secretary of Labor as modified by the provisions prescribed herein, and imposed pursuant to 23 U.S.C. 140 shall constitute the EEO and specific affirmative action standards for the contractor's project activities under

this contract. The provisions of the Americans with Disabilities Act of 1990 (42 U.S.C. 12101 et seq.) set forth under 28 CFR 35 and 29 CFR 1630 are incorporated by reference in this contract. In the execution of this contract, the contractor agrees to comply with the following minimum specific requirement activities of EEO:

- a. The contractor will work with the contracting agency and the Federal Government to ensure that it has made every good faith effort to provide equal opportunity with respect to all of its terms and conditions of employment and in their review of activities under the contract.
- b. The contractor will accept as its operating policy the following statement:

"It is the policy of this Company to assure that applicants are employed, and that employees are treated during employment, without regard to their race, religion, sex, color, national origin, age or disability. Such action shall include: employment, upgrading, demotion, or transfer; recruitment or recruitment advertising; layoff or termination; rates of pay or other forms of compensation; and selection for training, including apprenticeship, pre-apprenticeship, and/or on-the-job training."

- 2. EEO Officer: The contractor will designate and make known to the contracting officers an EEO Officer who will have the responsibility for and must be capable of effectively administering and promoting an active EEO program and who must be assigned adequate authority and responsibility to do
- 3. Dissemination of Policy: All members of the contractor's staff who are authorized to hire, supervise, promote, and discharge employees, or who recommend such action, or who are substantially involved in such action, will be made fully cognizant of, and will implement, the contractor's EEO policy and contractual responsibilities to provide EEO in each grade and classification of employment. To ensure that the above agreement will be met, the following actions will be taken as a minimum:
- a. Periodic meetings of supervisory and personnel office employees will be conducted before the start of work and then not less often than once every six months, at which time the contractor's EEO policy and its implementation will be reviewed and explained. The meetings will be conducted by the EEO Officer.
- b. All new supervisory or personnel office employees will be given a thorough indoctrination by the EEO Officer, covering all major aspects of the contractor's EEO obligations within thirty days following their reporting for duty with the contractor.
- c. All personnel who are engaged in direct recruitment for the project will be instructed by the EEO Officer in the contractor's procedures for locating and hiring minorities and women.
- d. Notices and posters setting forth the contractor's EEO policy will be placed in areas readily accessible to employees, applicants for employment and potential employees.
- e. The contractor's EEO policy and the procedures to implement such policy will be brought to the attention of employees by means of meetings, employee handbooks, or other appropriate means.

- 4. Recruitment: When advertising for employees, the contractor will include in all advertisements for employees the notation: "An Equal Opportunity Employer." All such advertisements will be placed in publications having a large circulation among minorities and women in the area from which the project work force would normally be derived.
- a. The contractor will, unless precluded by a valid bargaining agreement, conduct systematic and direct recruitment through public and private employee referral sources likely to yield qualified minorities and women. To meet this requirement, the contractor will identify sources of potential minority group employees, and establish with such identified sources procedures whereby minority and women applicants may be referred to the contractor for employment consideration.
- b. In the event the contractor has a valid bargaining agreement providing for exclusive hiring hall referrals, the contractor is expected to observe the provisions of that agreement to the extent that the system meets the contractor's compliance with EEO contract provisions. Where implementation of such an agreement has the effect of discriminating against minorities or women, or obligates the contractor to do the same, such implementation violates Federal nondiscrimination provisions.
- c. The contractor will encourage its present employees to refer minorities and women as applicants for employment. Information and procedures with regard to referring such applicants will be discussed with employees.
- 5. Personnel Actions: Wages, working conditions, and employee benefits shall be established and administered, and personnel actions of every type, including hiring, upgrading, promotion, transfer, demotion, layoff, and termination, shall be taken without regard to race, color, religion, sex, national origin, age or disability. The following procedures shall be followed:
- a. The contractor will conduct periodic inspections of project sites to insure that working conditions and employee facilities do not indicate discriminatory treatment of project site personnel.
- The contractor will periodically evaluate the spread of wages paid within each classification to determine any evidence of discriminatory wage practices.
- c. The contractor will periodically review selected personnel actions in depth to determine whether there is evidence of discrimination. Where evidence is found, the contractor will promptly take corrective action. If the review indicates that the discrimination may extend beyond the actions reviewed, such corrective action shall include all affected persons.
- d. The contractor will promptly investigate all complaints of alleged discrimination made to the contractor in connection with its obligations under this contract, will attempt to resolve such complaints, and will take appropriate corrective action within a reasonable time. If the investigation indicates that the discrimination may affect persons other than the complainant, such corrective action shall include such other persons. Upon completion of each investigation, the contractor will inform every complainant of all of their avenues of appeal.

6. Training and Promotion:

a. The contractor will assist in locating, qualifying, and increasing the skills of minorities and women who are

applicants for employment or current employees. Such efforts should be aimed at developing full journey level status employees in the type of trade or job classification involved.

- b. Consistent with the contractor's work force requirements and as permissible under Federal and State regulations, the contractor shall make full use of training programs, i.e., apprenticeship, and on-the-job training programs for the geographical area of contract performance. In the event a special provision for training is provided under this contract, this subparagraph will be superseded as indicated in the special provision. The contracting agency may reserve training positions for persons who receive welfare assistance in accordance with 23 U.S.C. 140(a).
- The contractor will advise employees and applicants for employment of available training programs and entrance requirements for each.
- d. The contractor will periodically review the training and promotion potential of employees who are minorities and women and will encourage eligible employees to apply for such training and promotion.
- 7. Unions: If the contractor relies in whole or in part upon unions as a source of employees, the contractor will use good faith efforts to obtain the cooperation of such unions to increase opportunities for minorities and women. Actions by the contractor, either directly or through a contractor's association acting as agent, will include the procedures set forth below:
- a. The contractor will use good faith efforts to develop, in cooperation with the unions, joint training programs aimed toward qualifying more minorities and women for membership in the unions and increasing the skills of minorities and women so that they may qualify for higher paying employment.
- b. The contractor will use good faith efforts to incorporate an EEO clause into each union agreement to the end that such union will be contractually bound to refer applicants without regard to their race, color, religion, sex, national origin, age or disability.
- c. The contractor is to obtain information as to the referral practices and policies of the labor union except that to the extent such information is within the exclusive possession of the labor union and such labor union refuses to furnish such information to the contractor, the contractor shall so certify to the contracting agency and shall set forth what efforts have been made to obtain such information.
- d. In the event the union is unable to provide the contractor with a reasonable flow of referrals within the time limit set forth in the collective bargaining agreement, the contractor will, through independent recruitment efforts, fill the employment vacancies without regard to race, color, religion, sex, national origin, age or disability; making full efforts to obtain qualified and/or qualifiable minorities and women. The failure of a union to provide sufficient referrals (even though it is obligated to provide exclusive referrals under the terms of a collective bargaining agreement) does not relieve the contractor from the requirements of this paragraph. In the event the union referral practice prevents the contractor from meeting the obligations pursuant to Executive Order 11246, as amended, and these special provisions, such contractor shall immediately notify the contracting agency.
- 8. Reasonable Accommodation for Applicants / Employees with Disabilities: The contractor must be familiar

with the requirements for and comply with the Americans with Disabilities Act and all rules and regulations established there under. Employers must provide reasonable accommodation in all employment activities unless to do so would cause an undue hardship.

- 9. Selection of Subcontractors, Procurement of Materials and Leasing of Equipment: The contractor shall not discriminate on the grounds of race, color, religion, sex, national origin, age or disability in the selection and retention of subcontractors, including procurement of materials and leases of equipment. The contractor shall take all necessary and reasonable steps to ensure nondiscrimination in the administration of this contract.
- a. The contractor shall notify all potential subcontractors and suppliers and lessors of their EEO obligations under this contract.
- b. The contractor will use good faith efforts to ensure subcontractor compliance with their EEO obligations.

10. Assurance Required by 49 CFR 26.13(b):

- a. The requirements of 49 CFR Part 26 and the State DOT's U.S. DOT-approved DBE program are incorporated by reference.
- b. The contractor or subcontractor shall not discriminate on the basis of race, color, national origin, or sex in the performance of this contract. The contractor shall carry out applicable requirements of 49 CFR Part 26-in the award and administration of DOT-assisted contracts. Failure by the contractor to carry out these requirements is a material breach of this contract, which may result in the termination of this contract or such other remedy as the contracting agency deems appropriate.
- 11. Records and Reports: The contractor shall keep such records as necessary to document compliance with the EEO requirements. Such records shall be retained for a period of three years following the date of the final payment to the contractor for all contract work and shall be available at reasonable times and places for inspection by authorized representatives of the contracting agency and the FHWA.
- a. The records kept by the contractor shall document the following:
- The number and work hours of minority and nonminority group members and women employed in each work classification on the project;
- (2) The progress and efforts being made in cooperation with unions, when applicable, to increase employment opportunities for minorities and women; and
- (3) The progress and efforts being made in locating, hiring, training, qualifying, and upgrading minorities and women;
- b. The contractors and subcontractors will submit an annual report to the contracting agency each July for the duration of the project, indicating the number of minority, women, and non-minority group employees currently engaged in each work classification required by the contract work. This information is to be reported on Form FHWA-1391. The staffing data should represent the project work force on board in all or any part of the last payroll period preceding the end of July. If on-the-job training is being required by special provision, the contractor

will be required to collect and report training data. The employment data should reflect the work force on board during all or any part of the last payroll period preceding the end of July.

III. NONSEGREGATED FACILITIES

This provision is applicable to all Federal-aid construction contracts and to all related construction subcontracts of \$10,000 or more.

The contractor must ensure that facilities provided for employees are provided in such a manner that segregation on the basis of race, color, religion, sex, or national origin cannot result. The contractor may neither require such segregated use by written or oral policies nor tolerate such use by employee custom. The contractor's obligation extends further to ensure that its employees are not assigned to perform their services at any location, under the contractor's control, where the facilities are segregated. The term "facilities" includes waiting rooms, work areas, restaurants and other eating areas, time clocks, restrooms, washrooms, locker rooms, and other storage or dressing areas, parking lots, drinking fountains, recreation or entertainment areas, transportation, and housing provided for employees. The contractor shall provide separate or single-user restrooms and necessary dressing or sleeping areas to assure privacy between sexes.

IV. DAVIS-BACON AND RELATED ACT PROVISIONS

This section is applicable to all Federal-aid construction projects exceeding \$2,000 and to all related subcontracts and lower-tier subcontracts (regardless of subcontract size). The requirements apply to all projects located within the right-of-way of a roadway that is functionally classified as Federal-aid highway. This excludes roadways functionally classified as local roads or rural minor collectors, which are exempt. Contracting agencies may elect to apply these requirements to other projects.

The following provisions are from the U.S. Department of Labor regulations in 29 CFR 5.5 "Contract provisions and related matters" with minor revisions to conform to the FHWA-1273 format and FHWA program requirements.

1. Minimum wages

a. All laborers and mechanics employed or working upon the site of the work, will be paid unconditionally and not less often than once a week, and without subsequent deduction or rebate on any account (except such payroll deductions as are permitted by regulations issued by the Secretary of Labor under the Copeland Act (29 CFR part 3)), the full amount of wages and bona fide fringe benefits (or cash equivalents thereof) due at time of payment computed at rates not less than those contained in the wage determination of the Secretary of Labor which is attached hereto and made a part hereof, regardless of any contractual relationship which may be alleged to exist between the contractor and such laborers and mechanics.

Contributions made or costs reasonably anticipated for bona fide fringe benefits under section 1(b)(2) of the Davis-Bacon Act on behalf of laborers or mechanics are considered wages paid to such laborers or mechanics, subject to the provisions of paragraph 1.d. of this section; also, regular contributions made or costs incurred for more than a weekly period (but not less often than quarterly) under plans, funds, or programs which cover the particular weekly period, are deemed to be constructively made or incurred during such weekly period. Such laborers and mechanics shall be paid the appropriate wage rate and fringe benefits on the wage determination for the classification of work actually performed, without regard to skill, except as provided in 29 CFR 5.5(a)(4). Laborers or mechanics performing work in more than one classification may be compensated at the rate specified for each classification for the time actually worked therein: Provided, That the employer's payroll records accurately set forth the time spent in each classification in which work is performed. The wage determination (including any additional classification and wage rates conformed under paragraph 1.b. of this section) and the Davis-Bacon poster (WH-1321) shall be posted at all times by the contractor and its subcontractors at the site of the work in a prominent and accessible place where it can be easily seen by the workers.

- b.(1) The contracting officer shall require that any class of laborers or mechanics, including helpers, which is not listed in the wage determination and which is to be employed under the contract shall be classified in conformance with the wage determination. The contracting officer shall approve an additional classification and wage rate and fringe benefits therefore only when the following criteria have been met:
 - (i) The work to be performed by the classification requested is not performed by a classification in the wage determination; and
 - (ii) The classification is utilized in the area by the construction industry; and
 - (iii) The proposed wage rate, including any bona fide fringe benefits, bears a reasonable relationship to the wage rates contained in the wage determination.
 - (2) If the contractor and the laborers and mechanics to be employed in the classification (if known), or their representatives, and the contracting officer agree on the classification and wage rate (including the amount designated for fringe benefits where appropriate), a report of the action taken shall be sent by the contracting officer to the Administrator of the Wage and Hour Division, Employment Standards Administration, U.S. Department of Labor, Washington, DC 20210. The Administrator, or an authorized representative, will approve, modify, or disapprove every additional classification action within 30 days of receipt and so advise the contracting officer or will notify the contracting officer within the 30-day period that additional time is necessary.
 - (3) In the event the contractor, the laborers or mechanics to be employed in the classification or their representatives, and the contracting officer do not agree on the proposed classification and wage rate (including the amount designated for fringe benefits, where appropriate), the contracting officer shall refer the questions, including the views of all interested parties and the recommendation of the contracting officer, to the Wage and Hour Administrator for determination. The Wage and Hour Administrator, or an authorized representative, will issue a determination within 30 days of receipt and so advise the contracting officer or

will notify the contracting officer within the 30-day period that additional time is necessary.

- (4) The wage rate (including fringe benefits where appropriate) determined pursuant to paragraphs 1.b.(2) or 1.b.(3) of this section, shall be paid to all workers performing work in the classification under this contract from the first day on which work is performed in the classification.
- c. Whenever the minimum wage rate prescribed in the contract for a class of laborers or mechanics includes a fringe benefit which is not expressed as an hourly rate, the contractor shall either pay the benefit as stated in the wage determination or shall pay another bona fide fringe benefit or an hourly cash equivalent thereof.
- d. If the contractor does not make payments to a trustee or other third person, the contractor may consider as part of the wages of any laborer or mechanic the amount of any costs reasonably anticipated in providing bona fide fringe benefits under a plan or program, Provided, That the Secretary of Labor has found, upon the written request of the contractor, that the applicable standards of the Davis-Bacon Act have been met. The Secretary of Labor may require the contractor to set aside in a separate account assets for the meeting of obligations under the plan or program.

2. Withholding

The contracting agency shall upon its own action or upon written request of an authorized representative of the Department of Labor, withhold or cause to be withheld from the contractor under this contract, or any other Federal contract with the same prime contractor, or any other federallyassisted contract subject to Davis-Bacon prevailing wage requirements, which is held by the same prime contractor, so much of the accrued payments or advances as may be considered necessary to pay laborers and mechanics, including apprentices, trainees, and helpers, employed by the contractor or any subcontractor the full amount of wages required by the contract. In the event of failure to pay any laborer or mechanic, including any apprentice, trainee, or helper, employed or working on the site of the work, all or part of the wages required by the contract, the contracting agency may, after written notice to the contractor, take such action as may be necessary to cause the suspension of any further payment, advance, or guarantee of funds until such violations have ceased.

3. Payrolls and basic records

a. Payrolls and basic records relating thereto shall be maintained by the contractor during the course of the work and preserved for a period of three years thereafter for all laborers and mechanics working at the site of the work. Such records shall contain the name, address, and social security number of each such worker, his or her correct classification, hourly rates of wages paid (including rates of contributions or costs anticipated for bona fide fringe benefits or cash equivalents thereof of the types described in section 1(b)(2)(B) of the Davis-Bacon Act), daily and weekly number of hours worked, deductions made and actual wages paid. Whenever the Secretary of Labor has found under 29 CFR 5.5(a)(1)(iv) that the wages of any laborer or mechanic include the amount of any costs reasonably anticipated in providing benefits under a plan or program described in section 1(b)(2)(B) of the Davis-

Bacon Act, the contractor shall maintain records which show that the commitment to provide such benefits is enforceable, that the plan or program is financially responsible, and that the plan or program has been communicated in writing to the laborers or mechanics affected, and records which show the costs anticipated or the actual cost incurred in providing such benefits. Contractors employing apprentices or trainees under approved programs shall maintain written evidence of the registration of apprenticeship programs and certification of trainee programs, the registration of the apprentices and trainees, and the ratios and wage rates prescribed in the applicable programs.

- b.(1) The contractor shall submit weekly for each week in which any contract work is performed a copy of all payrolls to the contracting agency. The payrolls submitted shall set out accurately and completely all of the information required to be maintained under 29 CFR 5.5(a)(3)(i), except that full social security numbers and home addresses shall not be included on weekly transmittals. Instead the payrolls shall only need to include an individually identifying number for each employee (e.g., the last four digits of the employee's social security number). The required weekly payroll information may be submitted in any form desired. Optional Form WH-347 is available for this purpose from the Wage and Hour Division Web site at http://www.dol.gov/esa/whd/forms/wh347instr.htm or its successor site. The prime contractor is responsible for the submission of copies of payrolls by all subcontractors. Contractors and subcontractors shall maintain the full social security number and current address of each covered worker, and shall provide them upon request to the contracting agency for transmission to the State DOT, the FHWA or the Wage and Hour Division of the Department of Labor for purposes of an investigation or audit of compliance with prevailing wage requirements. It is not a violation of this section for a prime contractor to require a subcontractor to provide addresses and social security numbers to the prime contractor for its own records, without weekly submission to the contracting agency..
- (2) Each payroll submitted shall be accompanied by a "Statement of Compliance," signed by the contractor or subcontractor or his or her agent who pays or supervises the payment of the persons employed under the contract and shall certify the following:
 - (i) That the payroll for the payroll period contains the information required to be provided under §5.5 (a)(3)(ii) of Regulations, 29 CFR part 5, the appropriate information is being maintained under §5.5 (a)(3)(i) of Regulations, 29 CFR part 5, and that such information is correct and complete;
 - (ii) That each laborer or mechanic (including each helper, apprentice, and trainee) employed on the contract during the payroll period has been paid the full weekly wages earned, without rebate, either directly or indirectly, and that no deductions have been made either directly or indirectly from the full wages earned, other than permissible deductions as set forth in Regulations, 29 CFR part 3;
 - (iii) That each laborer or mechanic has been paid not less than the applicable wage rates and fringe benefits or cash equivalents for the classification of work performed, as specified in the applicable wage determination incorporated into the contract.

- (3) The weekly submission of a properly executed certification set forth on the reverse side of Optional Form WH–347 shall satisfy the requirement for submission of the "Statement of Compliance" required by paragraph 3.b.(2) of this section.
- (4) The falsification of any of the above certifications may subject the contractor or subcontractor to civil or criminal prosecution under section 1001 of title 18 and section 231 of title 31 of the United States Code.
- c. The contractor or subcontractor shall make the records required under paragraph 3.a. of this section available for inspection, copying, or transcription by authorized representatives of the contracting agency, the State DOT, the FHWA, or the Department of Labor, and shall permit such representatives to interview employees during working hours on the job. If the contractor or subcontractor fails to submit the required records or to make them available, the FHWA may, after written notice to the contractor, the contracting agency or the State DOT, take such action as may be necessary to cause the suspension of any further payment, advance, or guarantee of funds. Furthermore, failure to submit the required records upon request or to make such records available may be grounds for debarment action pursuant to 29 CFR 5.12.

4. Apprentices and trainees

a. Apprentices (programs of the USDOL).

Apprentices will be permitted to work at less than the predetermined rate for the work they performed when they are employed pursuant to and individually registered in a bona fide apprenticeship program registered with the U.S. Department of Labor, Employment and Training Administration, Office of Apprenticeship Training, Employer and Labor Services, or with a State Apprenticeship Agency recognized by the Office, or if a person is employed in his or her first 90 days of probationary employment as an apprentice in such an apprenticeship program, who is not individually registered in the program, but who has been certified by the Office of Apprenticeship Training, Employer and Labor Services or a State Apprenticeship Agency (where appropriate) to be eligible for probationary employment as an apprentice.

The allowable ratio of apprentices to journeymen on the job site in any craft classification shall not be greater than the ratio permitted to the contractor as to the entire work force under the registered program. Any worker listed on a payroll at an apprentice wage rate, who is not registered or otherwise employed as stated above, shall be paid not less than the applicable wage rate on the wage determination for the classification of work actually performed. In addition, any apprentice performing work on the job site in excess of the ratio permitted under the registered program shall be paid not less than the applicable wage rate on the wage determination for the work actually performed. Where a contractor is performing construction on a project in a locality other than that in which its program is registered, the ratios and wage rates (expressed in percentages of the journeyman's hourly rate) specified in the contractor's or subcontractor's registered program shall be observed.

Every apprentice must be paid at not less than the rate specified in the registered program for the apprentice's level of progress, expressed as a percentage of the journeymen hourly

rate specified in the applicable wage determination. Apprentices shall be paid fringe benefits in accordance with the provisions of the apprenticeship program. If the apprenticeship program does not specify fringe benefits, apprentices must be paid the full amount of fringe benefits listed on the wage determination for the applicable classification. If the Administrator determines that a different practice prevails for the applicable apprentice classification, fringes shall be paid in accordance with that determination.

In the event the Office of Apprenticeship Training, Employer and Labor Services, or a State Apprenticeship Agency recognized by the Office, withdraws approval of an apprenticeship program, the contractor will no longer be permitted to utilize apprentices at less than the applicable predetermined rate for the work performed until an acceptable program is approved.

b. Trainees (programs of the USDOL).

Except as provided in 29 CFR 5.16, trainees will not be permitted to work at less than the predetermined rate for the work performed unless they are employed pursuant to and individually registered in a program which has received prior approval, evidenced by formal certification by the U.S. Department of Labor, Employment and Training Administration.

The ratio of trainees to journeymen on the job site shall not be greater than permitted under the plan approved by the Employment and Training Administration.

Every trainee must be paid at not less than the rate specified in the approved program for the trainee's level of progress, expressed as a percentage of the journeyman hourly rate specified in the applicable wage determination. Trainees shall be paid fringe benefits in accordance with the provisions of the trainee program. If the trainee program does not mention fringe benefits, trainees shall be paid the full amount of fringe benefits listed on the wage determination unless the Administrator of the Wage and Hour Division determines that there is an apprenticeship program associated with the corresponding journeyman wage rate on the wage determination which provides for less than full fringe benefits for apprentices. Any employee listed on the payroll at a trainee rate who is not registered and participating in a training plan approved by the Employment and Training Administration shall be paid not less than the applicable wage rate on the wage determination for the classification of work actually performed. In addition, any trainee performing work on the job site in excess of the ratio permitted under the registered program shall be paid not less than the applicable wage rate on the wage determination for the work actually performed.

In the event the Employment and Training Administration withdraws approval of a training program, the contractor will no longer be permitted to utilize trainees at less than the applicable predetermined rate for the work performed until an acceptable program is approved.

c. Equal employment opportunity. The utilization of apprentices, trainees and journeymen under this part shall be in conformity with the equal employment opportunity requirements of Executive Order 11246, as amended, and 29 CFR part 30.

d. Apprentices and Trainees (programs of the U.S. DOT).

Apprentices and trainees working under apprenticeship and skill training programs which have been certified by the Secretary of Transportation as promoting EEO in connection with Federal-aid highway construction programs are not subject to the requirements of paragraph 4 of this Section IV. The straight time hourly wage rates for apprentices and trainees under such programs will be established by the particular programs. The ratio of apprentices and trainees to journeymen shall not be greater than permitted by the terms of the particular program.

- Compliance with Copeland Act requirements. The contractor shall comply with the requirements of 29 CFR part 3, which are incorporated by reference in this contract.
- 6. Subcontracts. The contractor or subcontractor shall insert Form FHWA-1273 in any subcontracts and also require the subcontractors to include Form FHWA-1273 in any lower tier subcontracts. The prime contractor shall be responsible for the compliance by any subcontractor or lower tier subcontractor with all the contract clauses in 29 CFR 5.5.
- 7. Contract termination: debarment. A breach of the contract clauses in 29 CFR 5.5 may be grounds for termination of the contract, and for debarment as a contractor and a subcontractor as provided in 29 CFR 5.12.
- 8. Compliance with Davis-Bacon and Related Act requirements. All rulings and interpretations of the Davis-Bacon and Related Acts contained in 29 CFR parts 1, 3, and 5 are herein incorporated by reference in this contract.
- 9. Disputes concerning labor standards. Disputes arising out of the labor standards provisions of this contract shall not be subject to the general disputes clause of this contract. Such disputes shall be resolved in accordance with the procedures of the Department of Labor set forth in 29 CFR parts 5, 6, and 7. Disputes within the meaning of this clause include disputes between the contractor (or any of its subcontractors) and the contracting agency, the U.S. Department of Labor, or the employees or their representatives.
- 10. Certification of eligibility.
- a. By entering into this contract, the contractor certifies that neither it (nor he or she) nor any person or firm who has an interest in the contractor's firm is a person or firm ineligible to be awarded Government contracts by virtue of section 3(a) of the Davis-Bacon Act or 29 CFR 5.12(a)(1).
- b. No part of this contract shall be subcontracted to any person or firm ineligible for award of a Government contract by virtue of section 3(a) of the Davis-Bacon Act or 29 CFR 5.12(a)(1).
- c. The penalty for making false statements is prescribed in the U.S. Criminal Code, 18 U.S.C. 1001.

V. CONTRACT WORK HOURS AND SAFETY STANDARDS ACT

The following clauses apply to any Federal-aid construction contract in an amount in excess of \$100,000 and subject to the overtime provisions of the Contract Work Hours and Safety Standards Act. These clauses shall be inserted in addition to the clauses required by 29 CFR 5.5(a) or 29 CFR 4.6. As used in this paragraph, the terms laborers and mechanics include watchmen and guards.

- 1. Overtime requirements. No contractor or subcontractor contracting for any part of the contract work which may require or involve the employment of laborers or mechanics shall require or permit any such laborer or mechanic in any workweek in which he or she is employed on such work to work in excess of forty hours in such workweek unless such laborer or mechanic receives compensation at a rate not less than one and one-half times the basic rate of pay for all hours worked in excess of forty hours in such workweek.
- 2. Violation; liability for unpaid wages; liquidated damages. In the event of any violation of the clause set forth in paragraph (1.) of this section, the contractor and any subcontractor responsible therefor shall be liable for the unpaid wages. In addition, such contractor and subcontractor shall be liable to the United States (in the case of work done under contract for the District of Columbia or a territory, to such District or to such territory), for liquidated damages. Such liquidated damages shall be computed with respect to each individual laborer or mechanic, including watchmen and quards, employed in violation of the clause set forth in paragraph (1.) of this section, in the sum of \$10 for each calendar day on which such individual was required or permitted to work in excess of the standard workweek of forty hours without payment of the overtime wages required by the clause set forth in paragraph (1.) of this section.
- 3. Withholding for unpaid wages and liquidated damages. The FHWA or the contacting agency shall upon its own action or upon written request of an authorized representative of the Department of Labor withhold or cause to be withheld, from any moneys payable on account of work performed by the contractor or subcontractor under any such contract or any other Federal contract with the same prime contractor, or any other federally-assisted contract subject to the Contract Work Hours and Safety Standards Act, which is held by the same prime contractor, such sums as may be determined to be necessary to satisfy any liabilities of such contractor or subcontractor for unpaid wages and liquidated damages as provided in the clause set forth in paragraph (2.) of this section.
- 4. Subcontracts. The contractor or subcontractor shall insert in any subcontracts the clauses set forth in paragraph (1.) through (4.) of this section and also a clause requiring the subcontractors to include these clauses in any lower tier subcontractors. The prime contractor shall be responsible for compliance by any subcontractor or lower tier subcontractor with the clauses set forth in paragraphs (1.) through (4.) of this section.

VI. SUBLETTING OR ASSIGNING THE CONTRACT

This provision is applicable to all Federal-aid construction contracts on the National Highway System.

- 1. The contractor shall perform with its own organization contract work amounting to not less than 30 percent (or a greater percentage if specified elsewhere in the contract) of the total original contract price, excluding any specialty items designated by the contracting agency. Specialty items may be performed by subcontract and the amount of any such specialty items performed may be deducted from the total original contract price before computing the amount of work required to be performed by the contractor's own organization (23 CFR 635.116).
- a. The term "perform work with its own organization" refers to workers employed or leased by the prime contractor, and equipment owned or rented by the prime contractor, with or without operators. Such term does not include employees or equipment of a subcontractor or lower tier subcontractor, agents of the prime contractor, or any other assignees. The term may include payments for the costs of hiring leased employees from an employee leasing firm meeting all relevant Federal and State regulatory requirements. Leased employees may only be included in this term if the prime contractor meets all of the following conditions:
- (1) the prime contractor maintains control over the supervision of the day-to-day activities of the leased employees:
 - (2) the prime contractor remains responsible for the quality of the work of the leased employees;
- (3) the prime contractor retains all power to accept or exclude individual employees from work on the project; and
- (4) the prime contractor remains ultimately responsible for the payment of predetermined minimum wages, the submission of payrolls, statements of compliance and all other Federal regulatory requirements.
- b. "Specialty Items" shall be construed to be limited to work that requires highly specialized knowledge, abilities, or equipment not ordinarily available in the type of contracting organizations qualified and expected to bid or propose on the contract as a whole and in general are to be limited to minor components of the overall contract.
- 2. The contract amount upon which the requirements set forth in paragraph (1) of Section VI is computed includes the cost of material and manufactured products which are to be purchased or produced by the contractor under the contract provisions.
- 3. The contractor shall furnish (a) a competent superintendent or supervisor who is employed by the firm, has full authority to direct performance of the work in accordance with the contract requirements, and is in charge of all construction operations (regardless of who performs the work) and (b) such other of its own organizational resources (supervision, management, and engineering services) as the contracting officer determines is necessary to assure the performance of the contract.
- 4. No portion of the contract shall be sublet, assigned or otherwise disposed of except with the written consent of the contracting officer, or authorized representative, and such consent when given shall not be construed to relieve the contractor of any responsibility for the fulfillment of the contract. Written consent will be given only after the contracting agency has assured that each subcontract is

evidenced in writing and that it contains all pertinent provisions and requirements of the prime contract.

 The 30% self-performance requirement of paragraph (1) is not applicable to design-build contracts; however, contracting agencies may establish their own self-performance requirements.

VII. SAFETY: ACCIDENT PREVENTION

This provision is applicable to all Federal-aid construction contracts and to all related subcontracts.

- 1. In the performance of this contract the contractor shall comply with all applicable Federal, State, and local laws governing safety, health, and sanitation (23 CFR 635). The contractor shall provide all safeguards, safety devices and protective equipment and take any other needed actions as it determines, or as the contracting officer may determine, to be reasonably necessary to protect the life and health of employees on the job and the safety of the public and to protect property in connection with the performance of the work covered by the contract.
- 2. It is a condition of this contract, and shall be made a condition of each subcontract, which the contractor enters into pursuant to this contract, that the contractor and any subcontractor shall not permit any employee, in performance of the contract, to work in surroundings or under conditions which are unsanitary, hazardous or dangerous to his/her health or safety, as determined under construction safety and health standards (29 CFR 1926) promulgated by the Secretary of Labor, in accordance with Section 107 of the Contract Work Hours and Safety Standards Act (40 U.S.C. 3704).
- 3. Pursuant to 29 CFR 1926.3, it is a condition of this contract that the Secretary of Labor or authorized representative thereof, shall have right of entry to any site of contract performance to inspect or investigate the matter of compliance with the construction safety and health standards and to carry out the duties of the Secretary under Section 107 of the Contract Work Hours and Safety Standards Act (40 U.S.C.3704).

VIII. FALSE STATEMENTS CONCERNING HIGHWAY PROJECTS

This provision is applicable to all Federal-aid construction contracts and to all related subcontracts.

In order to assure high quality and durable construction in conformity with approved plans and specifications and a high degree of reliability on statements and representations made by engineers, contractors, suppliers, and workers on Federal-aid highway projects, it is essential that all persons concerned with the project perform their functions as carefully, thoroughly, and honestly as possible. Willful falsification, distortion, or misrepresentation with respect to any facts related to the project is a violation of Federal law. To prevent any misunderstanding regarding the seriousness of these and similar acts, Form FHWA-1022 shall be posted on each Federal-aid highway project (23 CFR 635) in one or more places where it is readily available to all persons concerned with the project:

18 U.S.C. 1020 reads as follows:

"Whoever, being an officer, agent, or employee of the United States, or of any State or Territory, or whoever, whether a person, association, firm, or corporation, knowingly makes any false statement, false representation, or false report as to the character, quality, quantity, or cost of the material used or to be used, or the quantity or quality of the work performed or to be performed, or the cost thereof in connection with the submission of plans, maps, specifications, contracts, or costs of construction on any highway or related project submitted for approval to the Secretary of Transportation; or

Whoever knowingly makes any false statement, false representation, false report or false claim with respect to the character, quality, quantity, or cost of any work performed or to be performed, or materials furnished or to be furnished, in connection with the construction of any highway or related project approved by the Secretary of Transportation; or

Whoever knowingly makes any false statement or false representation as to material fact in any statement, certificate, or report submitted pursuant to provisions of the Federal-aid Roads Act approved July 1, 1916, (39 Stat. 355), as amended and supplemented;

Shall be fined under this title or imprisoned not more than 5 years or both."

IX. IMPLEMENTATION OF CLEAN AIR ACT AND FEDERAL WATER POLLUTION CONTROL ACT

This provision is applicable to all Federal-aid construction contracts and to all related subcontracts.

By submission of this bid/proposal or the execution of this contract, or subcontract, as appropriate, the bidder, proposer, Federal-aid construction contractor, or subcontractor, as appropriate, will be deemed to have stipulated as follows:

- 1. That any person who is or will be utilized in the performance of this contract is not prohibited from receiving an award due to a violation of Section 508 of the Clean Water Act or Section 306 of the Clean Air Act.
- 2. That the contractor agrees to include or cause to be included the requirements of paragraph (1) of this Section X in every subcontract, and further agrees to take such action as the contracting agency may direct as a means of enforcing such requirements.

X. CERTIFICATION REGARDING DEBARMENT, SUSPENSION, INELIGIBILITY AND VOLUNTARY EXCLUSION

This provision is applicable to all Federal-aid construction contracts, design-build contracts, subcontracts, lower-tier subcontracts, purchase orders, lease agreements, consultant contracts or any other covered transaction requiring FHWA approval or that is estimated to cost \$25,000 or more — as defined in 2 CFR Parts 180 and 1200.

1. Instructions for Certification - First Tier Participants:

- a. By signing and submitting this proposal, the prospective first tier participant is providing the certification set out below.
- The inability of a person to provide the certification set out below will not necessarily result in denial of participation in this

covered transaction. The prospective first tier participant shall submit an explanation of why it cannot provide the certification set out below. The certification or explanation will be considered in connection with the department or agency's determination whether to enter into this transaction. However, failure of the prospective first tier participant to furnish a certification or an explanation shall disqualify such a person from participation in this transaction.

- c. The certification in this clause is a material representation of fact upon which reliance was placed when the contracting agency determined to enter into this transaction. If it is later determined that the prospective participant knowingly rendered an erroneous certification, in addition to other remedies available to the Federal Government, the contracting agency may terminate this transaction for cause of default.
- d. The prospective first tier participant shall provide immediate written notice to the contracting agency to whom this proposal is submitted if any time the prospective first tier participant learns that its certification was erroneous when submitted or has become erroneous by reason of changed circumstances.
- e. The terms "covered transaction," "debarred,"
 "suspended," "ineligible," "participant," "person," "principal,"
 and "voluntarily excluded," as used in this clause, are defined
 in 2 CFR Parts 180 and 1200. "First Tier Covered
 Transactions" refers to any covered transaction between a
 grantee or subgrantee of Federal funds and a participant (such
 as the prime or general contract). "Lower Tier Covered
 Transactions" refers to any covered transaction under a First
 Tier Covered Transaction (such as subcontracts). "First Tier
 Participant" refers to the participant who has entered into a
 covered transaction with a grantee or subgrantee of Federal
 funds (such as the prime or general contractor). "Lower Tier
 Participant" refers any participant who has entered into a
 covered transaction with a First Tier Participant or other Lower
 Tier Participants (such as subcontractors and suppliers).
- f. The prospective first tier participant agrees by submitting this proposal that, should the proposed covered transaction be entered into, it shall not knowingly enter into any lower tier covered transaction with a person who is debarred, suspended, declared ineligible, or voluntarily excluded from participation in this covered transaction, unless authorized by the department or agency entering into this transaction.
- g. The prospective first tier participant further agrees by submitting this proposal that it will include the clause titled "Certification Regarding Debarment, Suspension, Ineligibility and Voluntary Exclusion-Lower Tier Covered Transactions," provided by the department or contracting agency, entering into this covered transaction, without modification, in all lower tier covered transactions and in all solicitations for lower tier covered transactions exceeding the \$25,000 threshold.
- h. A participant in a covered transaction may rely upon a certification of a prospective participant in a lower tier covered transaction that is not debarred, suspended, ineligible, or voluntarily excluded from the covered transaction, unless it knows that the certification is erroneous. A participant is responsible for ensuring that its principals are not suspended, debarred, or otherwise ineligible to participate in covered transactions. To verify the eligibility of its principals, as well as the eligibility of any lower tier prospective participants, each participant may, but is not required to, check the Excluded Parties List System website (https://www.epls.gov/), which is compiled by the General Services Administration.

- i. Nothing contained in the foregoing shall be construed to require the establishment of a system of records in order to render in good faith the certification required by this clause. The knowledge and information of the prospective participant is not required to exceed that which is normally possessed by a prudent person in the ordinary course of business dealings.
- j. Except for transactions authorized under paragraph (f) of these instructions, if a participant in a covered transaction knowingly enters into a lower tier covered transaction with a person who is suspended, debarred, ineligible, or voluntarily excluded from participation in this transaction, in addition to other remedies available to the Federal Government, the department or agency may terminate this transaction for cause or default.

* * * * *

- 2. Certification Regarding Debarment, Suspension, Ineligibility and Voluntary Exclusion First Tier Participants:
- a. The prospective first tier participant certifies to the best of its knowledge and belief, that it and its principals:
- Are not presently debarred, suspended, proposed for debarment, declared ineligible, or voluntarily excluded from participating in covered transactions by any Federal department or agency;
- (2) Have not within a three-year period preceding this proposal been convicted of or had a civil judgment rendered against them for commission of fraud or a criminal offense in connection with obtaining, attempting to obtain, or performing a public (Federal, State or local) transaction or contract under a public transaction; violation of Federal or State antitrust statutes or commission of embezzlement, theft, forgery, bribery, falsification or destruction of records, making false statements, or receiving stolen property;
- (3) Are not presently indicted for or otherwise criminally or civilly charged by a governmental entity (Federal, State or local) with commission of any of the offenses enumerated in paragraph (a)(2) of this certification; and
- (4) Have not within a three-year period preceding this application/proposal had one or more public transactions (Federal, State or local) terminated for cause or default.
- b. Where the prospective participant is unable to certify to any of the statements in this certification, such prospective participant shall attach an explanation to this proposal.
- 2. Instructions for Certification Lower Tier Participants:

(Applicable to all subcontracts, purchase orders and other lower tier transactions requiring prior FHWA approval or estimated to cost \$25,000 or more - 2 CFR Parts 180 and 1200)

- a. By signing and submitting this proposal, the prospective lower tier is providing the certification set out below.
- b. The certification in this clause is a material representation of fact upon which reliance was placed when this transaction was entered into. If it is later determined that the prospective lower tier participant knowingly rendered an erroneous certification, in addition to other remedies available to the Federal Government, the department, or agency with which

this transaction originated may pursue available remedies, including suspension and/or debarment.

- c. The prospective lower tier participant shall provide immediate written notice to the person to which this proposal is submitted if at any time the prospective lower tier participant learns that its certification was erroneous by reason of changed circumstances.
- d. The terms "covered transaction," "debarred," "suspended," "ineligible," "participant," "person," "principal," and "voluntarily excluded," as used in this clause, are defined in 2 CFR Parts 180 and 1200. You may contact the person to which this proposal is submitted for assistance in obtaining a copy of those regulations. "First Tier Covered Transactions" refers to any covered transaction between a grantee or subgrantee of Federal funds and a participant (such as the prime or general contract). "Lower Tier Covered Transactions" refers to any covered transaction under a First Tier Covered Transaction (such as subcontracts). "First Tier Participant" refers to the participant who has entered into a covered transaction with a grantee or subgrantee of Federal funds (such as the prime or general contractor). "Lower Tier Participant" refers any participant who has entered into a covered transaction with a First Tier Participant or other Lower Tier Participants (such as subcontractors and suppliers).
- e. The prospective lower tier participant agrees by submitting this proposal that, should the proposed covered transaction be entered into, it shall not knowingly enter into any lower tier covered transaction with a person who is debarred, suspended, declared ineligible, or voluntarily excluded from participation in this covered transaction, unless authorized by the department or agency with which this transaction originated.
- f. The prospective lower tier participant further agrees by submitting this proposal that it will include this clause titled "Certification Regarding Debarment, Suspension, Ineligibility and Voluntary Exclusion-Lower Tier Covered Transaction," without modification, in all lower tier covered transactions and in all solicitations for lower tier covered transactions exceeding the \$25,000 threshold.
- g. A participant in a covered transaction may rely upon a certification of a prospective participant in a lower tier covered transaction that is not debarred, suspended, ineligible, or voluntarily excluded from the covered transaction, unless it knows that the certification is erroneous. A participant is responsible for ensuring that its principals are not suspended, debarred, or otherwise ineligible to participate in covered transactions. To verify the eligibility of its principals, as well as the eligibility of any lower tier prospective participants, each participant may, but is not required to, check the Excluded Parties List System website (https://www.epls.gov/), which is compiled by the General Services Administration.
- h. Nothing contained in the foregoing shall be construed to require establishment of a system of records in order to render in good faith the certification required by this clause. The knowledge and information of participant is not required to exceed that which is normally possessed by a prudent person in the ordinary course of business dealings.
- i. Except for transactions authorized under paragraph e of these instructions, if a participant in a covered transaction knowingly enters into a lower tier covered transaction with a person who is suspended, debarred, ineligible, or voluntarily excluded from participation in this transaction, in addition to other remedies available to the Federal Government, the

department or agency with which this transaction originated may pursue available remedies, including suspension and/or debarment.

* * * * *

Certification Regarding Debarment, Suspension, Ineligibility and Voluntary Exclusion—Lower Tier Participants:

- 1. The prospective lower tier participant certifies, by submission of this proposal, that neither it nor its principals is presently debarred, suspended, proposed for debarment, declared ineligible, or voluntarily excluded from participating in covered transactions by any Federal department or agency.
- Where the prospective lower tier participant is unable to certify to any of the statements in this certification, such prospective participant shall attach an explanation to this proposal.

* * * *

XI. CERTIFICATION REGARDING USE OF CONTRACT FUNDS FOR LOBBYING

This provision is applicable to all Federal-aid construction contracts and to all related subcontracts which exceed \$100,000 (49 CFR 20).

- 1. The prospective participant certifies, by signing and submitting this bid or proposal, to the best of his or her knowledge and belief, that:
- a. No Federal appropriated funds have been paid or will be paid, by or on behalf of the undersigned, to any person for influencing or attempting to influence an officer or employee of any Federal agency, a Member of Congress, an officer or employee of Congress, or an employee of a Member of Congress in connection with the awarding of any Federal contract, the making of any Federal igrant, the making of any Federal loan, the entering into of any cooperative agreement, and the extension, continuation, renewal, amendment, or modification of any Federal contract, grant, loan, or cooperative agreement.
- b. If any funds other than Federal appropriated funds have been paid or will be paid to any person for influencing or attempting to influence an officer or employee of any Federal agency, a Member of Congress, an officer or employee of Congress, or an employee of a Member of Congress in connection with this Federal contract, grant, loan, or cooperative agreement, the undersigned shall complete and submit Standard Form-LLL, "Disclosure Form to Report Lobbying," in accordance with its instructions.
- 2. This certification is a material representation of fact upon which reliance was placed when this transaction was made or entered into. Submission of this certification is a prerequisite for making or entering into this transaction imposed by 31 U.S.C. 1352. Any person who fails to file the required certification shall be subject to a civil penalty of not less than \$10,000 and not more than \$100,000 for each such failure.
- 3. The prospective participant also agrees by submitting its bid or proposal that the participant shall require that the language of this certification be included in all lower tier subcontracts, which exceed \$100,000 and that all such recipients shall certify and disclose accordingly.

ATTACHMENT A - EMPLOYMENT AND MATERIALS PREFERENCE FOR APPALACHIAN DEVELOPMENT HIGHWAY SYSTEM OR APPALACHIAN LOCAL ACCESS ROAD CONTRACTS

This provision is applicable to all Federal-aid projects funded under the Appalachian Regional Development Act of 1965.

- 1. During the performance of this contract, the contractor undertaking to do work which is, or reasonably may be, done as on-site work, shall give preference to qualified persons who regularly reside in the labor area as designated by the DOL wherein the contract work is situated, or the subregion, or the Appalachian counties of the State wherein the contract work is situated, except:
- a. To the extent that qualified persons regularly residing in the area are not available.
- b. For the reasonable needs of the contractor to employ supervisory or specially experienced personnel necessary to assure an efficient execution of the contract work.
- c. For the obligation of the contractor to offer employment to present or former employees as the result of a lawful collective bargaining contract, provided that the number of nonresident persons employed under this subparagraph (1c) shall not exceed 20 percent of the total number of employees employed by the contractor on the contract work, except as provided in subparagraph (4) below.
- 2. The contractor shall place a job order with the State Employment Service indicating (a) the classifications of the laborers, mechanics and other employees required to perform the contract work, (b) the number of employees required in each classification, (c) the date on which the participant estimates such employees will be required, and (d) any other pertinent information required by the State Employment Service to complete the job order form. The job order may be placed with the State Employment Service in writing or by telephone. If during the course of the contract work, the information submitted by the contractor in the original job order is substantially modified, the participant shall promptly notify the State Employment Service.
- 3. The contractor shall give full consideration to all qualified job applicants referred to him by the State Employment Service. The contractor is not required to grant employment to any job applicants who, in his opinion, are not qualified to perform the classification of work required.
- 4. If, within one week following the placing of a job order by the contractor with the State Employment Service, the State Employment Service is unable to refer any qualified job applicants to the contractor, or less than the number requested, the State Employment Service will forward a certificate to the contractor indicating the unavailability of applicants. Such certificate shall be made a part of the contractor's permanent project records. Upon receipt of this certificate, the contractor may employ persons who do not normally reside in the labor area to fill positions covered by the certificate, notwithstanding the provisions of subparagraph (1c) above.
- 5. The provisions of 23 CFR 633.207(e) allow the contracting agency to provide a contractual preference for the use of mineral resource materials native to the Appalachian region.

6. The contractor shall include the provisions of Sections 1 through 4 of this Attachment A in every subcontract for work which is, or reasonably may be, done as on-site work.

STANDARD FEDERAL EQUAL EMPLOYMENT OPPORTUNITY CONSTRUCTION CONTRACT SPECIFICATIONS EXECUTIVE ORDER 11246, July 1, 1978

(Revised November 3 1980)

- 1. As used in these specifications:
- a. "Covered area" means the geographical area described in the solicitation from which this contract resulted:
- b. "Director" means Director, Office of Federal Contract Compliance Programs, United States Department of Labor, or any person to whom the Director delegates authority:
- authority:

 c. "Employer Identification Number"
 means the Federal Social Security Number
 used on the Employer's Quarterly Federal
 Tax Return, U.S. Treasury Department Form
 941
 - d. "Minority" includes:
- (i) Black (all persons having origins in any of the Black African racial groups not of Hispanic origin):
- (ii) Hispanic (all persons of Mexican, Puerto Rican, Cuban, Central or South American or other Spanish Culture or origin, regardless or race):
- (iii) Asian and Pacific Islander (all persons having origins in any of the original peoples of the Far East, Southeast Asia, the Indian Subcontinent, or the Pacific Islands): and
- (iv) American Indian or Alaskan Native (all persons having origins in any of the original peoples of North America and maintaining identifiable tribal affiliations through membership or participation or community identification).
- 2. Whenever the Contractor, or any Subcontractor at any tier, subcontracts a portion of the work involving any construction trade, it shall physically include in each subcontract in excess of \$10,000 the provisions of these specifications and the Notice which contains the applicable goals for minority and female participation and which is set forth in the solicitations from which this contract resulted.
- 3. If the Contractor is participating (pursuant to 41 CFR 60-4.5) in a Hometown Plan approved by the U.S. Department of Labor in the covered area either individually or through an association, its affirmative action obligations on all work in the Plan area (including goals and timetables) shall be in accordance with that Plan for those trades which have unions participating in the Plan. Contractors must be able to demonstrate their participation in and compliance with the provisions of any such Hometown plan. Each Contractor or Subcontractor participating in an approved plan is individually required to comply with its obligations under the EEO clause, and to make a good faith effort to achieve each goal under the Plan in each trade in which it has employees. The overall good faith performance by other Contractors or Subcontractors toward a goal in an approved Plan does not excuse any covered Contractor's or Subcontractor's failure to take good faith efforts to achieve the Plan goals and timetables.
- 4. The Contractor shall implement the specific affirmative action standards provided in paragraphs 7 a through p of these specifications. The goals set forth in the solicitation from which this contract resulted are expressed as percentages of the total hours of employment ad training of minority and female utilization the Contractor should reasonably be able to achieve in each

construction trade in which it has employees in the covered area

- 5. Neither the provisions of any collective bargaining agreement, nor the failure by a union with whom the Contractor has collective bargaining agreement, to refer either minorities or women shall excuse the Contractor's obligations under these specifications. Executive Order 11246, or the regulations promulgated pursuant thereto.
- 6. In order for the nonworking training hours of apprentices and trainees to be counted in meeting the goals, such apprentices and trainees must be employed by the Contractor during the training period, and the Contractor must have made a commitment to employ the apprentices and trainees at the completion of their training, subject to the availability of employment opportunities. Trainees must be trained pursuant to training programs approved by the U.S. Department of Labor.
- 7. The Contractor shall take specific affirmative actions to ensure equal employment opportunity. The evaluation of the Contractor's compliance with these specifications shall be based upon its effort to achieve maximum results from its actions. The Contractor shall document these efforts fully, and shall implement affirmative action steps at least as extensive as the following:
- Ensure and maintain a working environment free of harassment, intimidation, and coercion at all sites, and in all facilities at which the Contractor's employees are assigned to work. The Contractor where possible, will assign two or more women to each construction project. The Contractor shall specifically ensure that all foremen, superintendents, and other on-site supervisory personnel are aware of and carry out the Contractor's obligation to maintain such a working environment, with specific attention to minority or female individuals working at such site or in such facilities.
- b. Establish and maintain a current list of minority and female recruitment sources, provide written notification to minority and female recruitment sources and to community organizations when the Contractor or its unions have employment opportunities available, and maintain a record of the organizations' responses.
- c. Maintain a current file of the names, addresses and telephone numbers of each minority and female off-the-street applicant and minority or female referral from a union, a recruitment source or community organization and of what action was taken with respect to each such individual. If such individual was sent to the union hiring hall for referral and was not referred back to the Contractor by the union or, if referred, not employed by the Contractor, this shall be documented in the file with the reason therefor, along with whatever additional actions the Contractor may have taken.
- d. Provide immediate written notification to the Director when the union or unions with which the Contractor has a collective bargaining agreement has not referred to the Contractor a minority person or women sent by the Contractor, or when the Contractor has other information that the union referral process has impeded the Contractor's efforts to meet its obligations.

- e. Develop on the job training opportunities and/or participate in training programs for the area which expressly include minorities and women, including upgrading programs and apprenticeship and trainee programs relevant to the Contractor's employment needs, especially those programs funded or approved by the Department of Labor. The Contractor shall provide notice of these programs to the sources complied under 7b above.
- f. Disseminate the Contractor's EEO policy by providing notice of the policy to unions and training programs and requesting their cooperation in assisting the Contractor in meeting its EEO obligations: by including it in any policy manual and collective bargaining agreement; by publicizing it in the company newspaper, annual report, etc.; by specific review of the policy with all management personnel and with all minority and female employees at least once a year, and by posting the company EEO policy on bulletin boards accessible to all employees at each location where construction work is performed.
- Review, at least annually the company's EEO policy and affirmative action obligations under these specifications with all employees having any responsibility for hiring, assignment, layoff, termination or other employment decisions including specific review of these items with on site personnel supervisory such Superintendents, General Foremen, etc., prior to the initiation of construction work at any job site. A written record shall be made and maintained identifying the time and place of these meetings, persons attending, subject matter discussed, and disposition of the subject matter.
- h. Disseminate the Contractor's EEO policy externally by including it in any advertising in the news media, specifically including minority and female news media, and providing written notification to and discussing the Contractor's EEO policy with other Contractors and Subcontractors with whom the Contractor does or anticipates doing business.
- i. Direct its recruitment efforts, both oral and written to minority, female and community organizations, to schools with minority and female students and to minority and female recruitment and training organizations serving the Contractor's recruitment area and employment needs. Not later than one month prior to the date for apprenticeship or other training by any recruitment source, the Contractor shall send written notification to organizations such as the above, describing the openings, screening procedures, and tests to be used in the selection process.
- j. Encourage present minority and female employees to recruit other minority persons and women and, where reasonable, provide after school, summer, and vacation employment to minority and female youth both on the site and in other areas of a Contractor's workforce.
- k. Validate all tests and other selection requirements where there is an obligation to do so under 41 CFR Part 60-3.
- I. Conduct, at least annually, an inventory and evaluation at least of all minority and

female personnel for promotional opportunities and encourage these employees to seek or to prepare for, through appropriate training, etc., such opportunities.

- m. Ensure that seniority practices, job classifications, work assignments and other personnel practices, do not have a discriminatory effect by continually monitoring all personnel and employment related activities to ensure that the EEO policy and the Contractor's obligations under these specifications are being carried out.
- n. Ensure that all facilities and company activities are nonsegregated except that separate or single-user toilet and necessary changing facilities shall be provided to assure privacy between the sexes.
- o. Document and maintain a record of all solicitations of offers for subcontracts from minority and female construction contractors and suppliers, including circulation of solicitations to minority and female contractor associations and other business associations.
- p. Conduct a review, at least annually, of all supervisors' adherence to and performance under the Contractor's EEO policies and affirmative action obligations.
- Contractors are encouraged to participate in voluntary associations which assist in fulfilling one or more of their affirmative actions obligations (7a through p). The efforts of a contractor association, joint contractor- union, contractor community, or other similar group of which the contractor is a member and participant, may be asserted as fulfilling any one or more of its obligations under 7a through p of these Specifications provided that the contractor actively participates in the group, makes every effort to assure that the group has a positive impact on the employment of minorities and women in the industry, ensures that the concrete benefits of the program are reflected in the Contractor's minority and female workforce participation, makes a good faith effort to meet its individual goals and timetables, and can provide access to documentation which demonstrates the effectiveness of actions taken on behalf of the Contractor. The obligation to comply, however, is the Contractor's and failure of such a group to fulfill an obligation shall not be a defense for the Contractor's noncompliance.
- 9. A single goal for minorities and a seperate single goal for women have been established. The Contractor, however, is required to provide equal employment opportunity and to take affirmative action for all minority groups, both male and female, and all women, both minority and nonminority. Consequently, the Contractor may be in violation of the Executive Order if a particular group is employed in a substantially disparate manner (for example, even though the Contractor has achieved its goals for women generally, the Contractor may be in violation of the Executive Order if a specific minority group of women is under utilized).
- 10. The Contractor shall not use the goals and timetables or affirmative action standards to discriminate against any person because of race, color, religion, sex, or national origin.
- The Contractor shall not enter into any Subcontract with any person or firm

- debarred from Government Contracts pursuant to Executive Order 11246.
- 12. The Contractor shall carry out such sanctions and penalties for violation of these specifications and of the Equal Opportunity Clause, including suspension, termination, and cancellation of existing subcontracts as may be imposed or ordered pursuant to Executive Order 11246, as amended, and its implementing regulations, by the Office of Federal Contract Compliance Programs. Any Contractor who fails to carry out such sanctions and penalties shall be in violation of these specifications and Executive Order 11246, as amended.
- The Contractor, in fulfilling its obligations under these specifications, shall implement specific affirmative action steps at least as extensive as those standards prescribed in paragraph 7 of these specifications, so as to achieve maximum results from its efforts to ensure equal employment opportunity. If the Contractor fails to comply with the requirements of the Executive Order, the implementing or these specifications, the regulations, Director shall proceed in accordance with 41 CFR 60-4.8.
- 14. The Contractor shall designate a responsible official to monitor all employment related activity to ensure that the company EEO policy is being carried out, to submit reports relating to provisions hereof as may be required by the Government and to keep records. Records shall at least include for each employee the name, address, telephone numbers, construction trade, union affiliation if any, employee identification number when assigned, social security number, race, sex, status (e.g., mechanic, apprentice, trainee, helper, or laborer), dates of changes in status, hours worked per week in the indicated trade, rate of pay, and locations at which the work was performed. Records shall be maintained in an easily understandable and retrievable form; however, to the degree that existing records satisfy this requirement, contractors shall not be required to maintain separate records.
- 15. Nothing herein provided shall be construed as al imitation upon the application of other laws which establish different standards of compliance or upon the application of requirements for the hiring of local or other area residents (e.g., those under the Public Works Employment Act of 1977 and the Community Development Block Grant Program).

Title VI/Non-Discrimination Assurances APPENDIX A

During the performance of this contract, the contractor, for itself, its assignees, and successors in interest (hereinafter referred to as the "contractor") agrees as follows:

- Compliance with Regulations: The contractor (hereinafter includes consultants) will comply with the Acts and
 the Regulations relative to Non-discrimination in Federally-assisted programs of the U.S. Department of
 Transportation, the Federal Highway Administration, as they may be amended from time to time, which are
 herein incorporated by reference and made a part of this contract.
- 2. Non-discrimination: The contractor, with regard to the work performance by it during the contract, will not discriminate on the grounds of race, color, or national origin in the selection and retention of subcontractors, including procurements of materials and leases of equipment. The contractor will not participate directly or indirectly in the discrimination prohibited by the Acts and the Regulations, including employment practices when the contract covers any activity, project, or program set forth in Appendix B of 49 CFR Part 21.
- 3. Solicitations for Subcontracts, Including Procurements of Materials and Equipment: In all solicitations, either by competitive bidding, or negotiation made by the contractor for work to be performed under a subcontract, including procurements of materials, or leases of equipment, each potential subcontractor or supplier will be notified by the contractor of the contractor's obligations under this contract and the Acts and Regulations relative to Non-discrimination on the grounds of race, color, or national origin.
- 4. Information and Reports: The contractor will provide all information and reports required by the Acts, the Regulations, and directives issued pursuant thereto and will permit access to its books, records, accounts, other sources of information, and its facilities as may be determined by the Recipient or the Federal Highway Administration to be pertinent to ascertain compliance with such Acts, Regulations, and instructions. Where any information required of a contractor is in the exclusive possession of another who fails or refuses to furnish the information, the contractor will so certify to the Recipient or the Federal Highway Administration, as appropriate, and will set forth what efforts it has made to obtain the information.
- 5. Sanctions for Noncompliance: In the event of a contractor's noncompliance with the Non-discrimination provisions of this contract, the Recipient will impose such contract sanctions as it or the *Federal Highway Administration*, may determine to be appropriate, including, but not limited to:
 - a. withholding payments to the contractor under the contract until the contractor complies; and/or
 - b. cancelling, terminating, or suspending a contract, in whole or in part.
- 6. Incorporation of Provisions: The contractor will include the provisions of paragraphs one through six in every subcontract, including procurements of materials and leases of equipment, unless exempt by the Acts, the Regulations and directives issued pursuant thereto. The contractor will take action with request to any subcontract or procurement as the Recipient or the Federal Highway Administration may direct as a means of enforcing such provisions including sanctions for noncompliance. Provided, that if the contractor becomes involved in, or is threatened with litigation by a subcontractor or supplier because of such direction, the contractor may request the Recipient to enter into any litigation to protect the interests of the Recipient. In addition, the contractor may request the United States to enter into the litigation to protect the interests of the United States.

Title VI/Non-Discrimination Assurances APPENDIX E

During the performance of this contract, the contractor, for itself, its assignees, and successors in interest (hereinafter referred to as the "contractor") agrees to comply with the following non-discrimination statutes and authorities; including but not limited to:

Pertinent Non-Discrimination Authorities:

- Title VI of the Civil Rights Act of 1964 (42 U.S.C. § 2000d et seq., 78 stat. 252), (prohibits discrimination on the basis of race, color, national origin): and 49 CFR Part 21.
- The Uniform Relocation Assistance and Real Property Acquisition Policies Act of 1970, (42 U.S.C. § 4601), (prohibits unfair treatment of persons displaced or whose property has been acquired because of Federal or Federal-aid programs and projects);
- Federal-Aid Highway Act of 1973, (23 U.S.C. § 324 et seq.), (prohibits discrimination on the basis of sex);
- Section 504 of the Rehabilitation Act of 1973, (29 U.S.C. § 794 et seq.), as amended, (prohibits discrimination on the basis of disability); and 49 CFR Part 27;
- The Age Discrimination Act of 1975, as amended, (42 U.S.C. § 6101 et seq.), (prohibits discrimination on the basis of age);
- Airport and Airway Improvement Act of 1982, (49 USC § 471, Section 47123), as amended, (prohibits discrimination based on race, creed, color, national origin, or sex);
- The Civil Rights Restoration Act of 1987, (PL 100-209), (Broadened the scope, coverage and applicability of Title
 VI of the Civil Rights Act of 1964, The Age Discrimination Act of 1975 and Section 504 of the Rehabilitation Act of
 1973, by expanding the definition of the terms "programs or activities" to include all of the programs or
 activities of the Federal-aid recipients, sub-recipients and contractors, whether such programs or activities are
 Federally funded or not);
- Titles II and III of the Americans with Disabilities Act, which prohibit discrimination on the basis of disability in the operation of public entities, public and private transportation systems, places of public accommodation, and certain testing entities (42 U.S.C. §§ 12131-12189) as implemented by Department of Transportation regulations at 49 C.F.R. parts 37 and 38;
- The Federal Aviation Administration's Non-discrimination statute (49 U.S.C. § 47123) (prohibits discrimination on the basis of race, color, national origin, and sex);
- Executive Order 12898, Federal Actions to Address Environmental Justice in Minority Populations and Low-Income Populations, which ensures discrimination against minority populations by discouraging programs, policies, and activities with disproportionately high and adverse human health or environmental effects on minority and low-income populations;
- Executive Order 13166, Improving Access to Services for Persons with Limited English Proficiency, and resulting
 agency guidance, national origin discrimination includes discrimination because of limited English proficiency
 (LEP). To ensure compliance with Title VI, you must take reasonable steps to ensure that LEP persons have
 meaningful access to your programs (70 Fed. Reg. at 74087 to 74100);
- Title IX of the Education Amendments of 1972, as amended, which prohibits you from discriminating because of sex in education programs or activities (20 U.S.C. 1687 et. seq).

NOTICE OF REQUIREMENT FOR AFFIRMATIVE ACTION TO ENSURE EQUAL EMPLOYMENT OPPORTUNITY (EXECUTIVE ORDER 11246)

JULY 1, 1978 (Revised November 3, 1980)

(Revised April 15, 1981)

- 1. The bidder's attention is called to the "Equal Opportunity Clause" and the "Standard Federal Equal Employment Specifications" set forth herein.
- 2. The goals and timetables for minority and female participation, expressed in percentage terms for the Contractor's aggregate work force in each trade on all construction work in the covered area, are as follows:

	Minority	Female
Tucson and balance of Pima County	24.1	6.9
Cochise, Graham, Greenlee		
and Santa Cruz Counties	27.0	6.9
Phoenix and balance of Maricopa County	15.8	6.9
Apache, Coconino, Gila, Mohave, Navajo,		
Pinal, Yavapai and Yuma Counties	19.6	6.9

These goals are applicable to all the Contractor's construction work (whether or not it is Federal or federally assisted) performed in all areas where he has Federal or federally assisted work.

The Contractor's compliance with the Executive Order and the regulations in 41 CFR Part 60-4 shall be based on its implementation of the Equal Opportunity Clause, specific affirmative action obligations required by the specifications set forth in 41 CFR 60-4.3 (a), and its efforts to meet the goals. The hours of minority and female employment and training must be substantially uniform throughout the length of the contract, and in each trade, and the Contractor shall make a good faith effort to employ minorities and women evenly on each of its projects. The transfer of minority or female employees or trainees from Contractor to Contractor or from project to project for the sole purpose of meeting the Contractor's goals shall be a violation of the contract, the Executive Order and the regulations in 41 CFR Part 60-4. Compliance with the goals will be measured against the total work hours performed.

EQUAL EMPLOYMENT OPPORTUNITY COMPLIANCE REPORTS

(Project, Training and Annual)
Federal-Aid Projects

February 1, 1977; Revised July 1, 1978; Revised November 3, 1980 Revised April 15, 1981; Revised September 7, 1983 Revised October 15, 1998; Revised August, 1, 2005; Revised March 1, 2015

ANNUAL REPORT:

For each contract in the amount of \$10,000 or more, and for each subcontract, regardless of tier not including material suppliers, in the amount of \$10,000 or more, the contractor and each subcontractor regardless of tier shall submit an annual Equal Employment Opportunity (EEO) Report containing all the information required on Form FHWA-1391. Contractors and subcontractors are required to submit the required information through the LCPtracker system, a labor compliance software monitoring certified payroll and prevailing wage.

The staffing figures to be reported should represent the project workforce on board in all or any part of the last payroll period preceding the end of July.

The report shall be submitted no later than September 1.

General Decision Number: AZ160008 01/08/2016 AZ8

Superseded General Decision Number: AZ20150008

State: Arizona

Construction Type: Highway

Counties: Coconino, Maricopa, Mohave, Pima, Pinal, Yavapai

and Yuma Counties in Arizona.

HIGHWAY CONSTRUCTION PROJECTS

Note: Under Executive Order (EO) 13658, an hourly minimum wage of \$10.15 for calendar year 2016 applies to all contracts subject to the Davis-Bacon Act for which the solicitation was issued on or after January 1, 2015. If this contract is covered by the EO, the contractor must pay all workers in any classification listed on this wage determination at least \$10.15 (or the applicable wage rate listed on this wage determination, if it is higher) for all hours spent performing on the contract in calendar year 2016. The EO minimum wage rate will be adjusted annually. Additional information on contractor requirements and worker protections under the EO is available at www.dol.gov/whd/govcontracts.

Modification Number

Publication Date 01/08/2016

* CARP0408-005 10/01/2015

	Rates	Fringes
CARPENTER (Including Cement		
Form Work)	\$ 24.63	11.54

^{*} ENGI0428-001 06/01/2015

	Rates	Fringes
POWER EQUIPMENT OPERATOR		
Group 1	\$ 22.59	9.34
Group 2	\$ 25.86	9.34
Group 3	\$ 26.94	9.34
Group 4	\$ 27.97	9.34

POWER EQUIPMENT OPERATORS CLASSIFICATIONS:

GROUP 1: A-frame boom truck, air compressor, Beltcrete, boring bridge and texture, brakeman, concrete mixer (skip type), conductor, conveyor, cross timing and pipe float, curing machine, dinky (under 20 tons), elevator hoist (Husky and similar), firemen, forklift, generator (all), handler, highline cableway signalman, hydrographic mulcher, joint inserter, jumbo finishing machine, Kolman belt loader, machine conveyor, multiple power concrete saw, pavement breaker, power grizzly, pressure grout machine, pump, self-propelled chip spreading machine, slurry seal

machine (Moto paver driver), small self-propelled compactor
(with blade-backfill, ditch operation), straw blower,
tractor (wheel type), tripper, tugger (single drum),
welding machine, winch truck

GROUP 2:

ALL COUNTIES INCLUDING MARICOPA: Aggregate Plant, Asphalt plant Mixer, Bee Gee, Boring Machine, Concrete Pump, Concrete Mechanical Tamping-Spreading Finishing Machine, Concrete Batch Plant, Concrete Mixer (paving & mobile), Elevating Grader (except as otherwise classified), Field Equipment Serviceman, Locomotive Engineer (including Dinky 20 tons & over), Moto-Paver, Oiler-Driver, Operating Engineer Rigger, Power Jumbo Form Setter, Road Oil Mixing Machine, Self-Propelled Compactor (with blade-grade operation), Slip Form (power driven lifting device for concrete forms), Soil Cement Road Mixing Machine, Pipe-Wrapping & Cleaning Machine (stationary or traveling), Surface Heater & Planer, Trenching Machine, Tugger (2 or more drums).

MARICOPA COUNTY ONLY: Backhoe < 1 cu yd, Motor Grader (rough), Scraper (pneumatic tired), Roller (all types asphalt), Screed, Skip Loader (all types 3<6 cu yd), Tractor (dozer, pusher-all).

GROUP 3:

ALL COUNTIES INCLUDING MARICOPA: Auto Grade Machine, Barge, Boring Machine (including Mole, Badger & similar type directional/horizontal), Crane (crawler & pneumatic 15>100 tons), Crawler type Tractor with boom attachment & slope bar, Derrick, Gradall, Heavy Duty Mechanic-Welder, Helicopter Hoist or Pilot, Highline Cableway, Mechanical Hoist, Mucking Machine, Overhead Crane, Pile Driver Engineer (portable, stationary or skid), Power Driven Ditch Lining or Ditch Trimming Machine, Remote Control Earth Moving Machine, Slip Form Paving Machine (including Gunnert, Zimmerman & similar types), Tower Crane or similar type.

MARICOPA COUNTY ONLY: Backhoe<10 cu yd, Clamshell < 10 cu yd, Concrete Pump (truck mounted with boom only), Dragline <10 cu yd, Grade Checker, Motor Grader (finish-any type power blade), Shovel < 10 cu yd.

GROUP 4: Backhoe 10 cu yd and over, Clamshell 10 cu yd and over, Crane (pneumatic or crawler 100 tons & over), Dragline 10 cu yd and over, Shovel 10 cu yd and over.

All Operators, Oilers, and Motor Crane Drivers on equipment with Booms, except concrete pumping truck booms, including Jibs, shall receive \$0.01 per hour per foot over 80 ft in addition to regular rate of pay

Premium pay for performing hazardous waste removal \$0.50 per hour over base rate.

		Rates	Fringes
Ironworker,	Rebar	\$ 26.00	21.77
m 1 0		ות ו היו	, em

Zone 1: 0 to 50 miles from City Hall in Phoenix or Tucson

Zone 2: 050 to 100 miles - Add \$4.00 Zone 3: 100 to 150 miles - Add \$5.00 Zone 4: 150 miles & over - Add \$6.50

^{*} LABO0383-002 06/01/2015

	I	Rates	Fringes
Laborers:			
Group	1\$	16.49	4.95
Group	2\$	17.39	4.95
Group	3\$	18.09	4.95
Group	4\$	19.03	4.95
Group	5\$	19.89	4.95

LABORERS CLASSIFICATIONS:

GROUP 1: All Counties: Chipper, Rip Rap Stoneman. Pinal County Only: General/Cleanup Laborer. Maricopa County Only: Flagger.

Asphalt Laborer (Shoveling-excluding Asphalt Raker or Ironer), Bander, Cement Mason Tender, Concrete Mucker, Cutting Torch Operator, Fine Grader, Guinea Chaser, Power Type Concrete Buggy

GROUP 3: Chain Saw, Concrete Small Tools, Concrete Vibrating Machine, Cribber & Shorer (except tunnel), Hydraulic Jacks and similar tools, Operator and Tender of Pneumatic and Electric Tools (not herein separately classified), Pipe Caulker and Back-Up Man-Pipeline, Pipe Wrapper, Pneumatic Gopher, Pre-Cast Manhole Erector, Rigger and Signal Man-Pipeline

GROUP 4: Air and Water Washout Nozzleman; Bio-Filter, Pressman, Installer, Operator; Scaffold Laborer; Chuck Tender; Concrete Cutting Torch; Gunite; Hand-Guided Trencher; Jackhammer and/or Pavement Breaker; Scaler (using boson's chair or safety belt); Tamper (mechanical all types).

GROUP 5: AC Dumpman, Asbestos Abatement, Asphalt Raker II, Drill Doctor/Air Tool Repairman, Hazardous Waste Removal, Lead Abatement, Lead Pipeman, Process Piping Installer, Scaler (Driller), Pest Technician/Weed Control, Scissor Lift, Hydro Mobile Scaffold Builder.

Rates

Fringes

^{*} PAIN0086-001 04/01/2014

50 4.85

ZONE PAY: More than 100 miles from Old Phoenix Courthouse \$3.50 additional per hour.

SUAZ2009-001 04/20/2009

	Rates	Fringes
CEMENT MASON	\$ 19.28	3.99
ELECTRICIAN	\$ 22.84	6.48
IRONWORKER (Rebar)		
Pima County		14.83 8.35
LABORER		
Asphalt Raker	.\$ 14.59 .\$ 13.55	3.49 2.91 3.20 2.58
wagon, air track Dumpman Spotter Fence Builder	\$ 14.99	3.12 3.16 2.99
Flagger Coconino, Mohave, Pima,	.\$ 13.20	2.99
Pinal, Yavapai & Yuma		1.59
FormsetterGeneral/Cleanup Laborer Coconino, Maricopa, Mohave, Pima, Yavapai &	.\$ 16.09	3.97
Yuma	.\$ 14.54	3.49
Grade Setter (Pipeline)		5.45
Guard Rail Installer Landscape Laborer Landscape Sprinkler		2.99
Installer	.\$ 15.27	
Pipelayer		2.96
Powderman, Hydrasonic	\$ 16.39	2.58
OPERATOR: Power Equipment Asphalt Laydown Machine Backhoe < 1 cu yd	\$ 21.19	6.05
Coconino, Mohave, Pima,		
Pinal, Yavapai & Yuma Backhoe < 10 cu yd Coconino, Mohave, Pima,	.\$ 17.37	3.85
Pinal, Yavapai & Yuma Clamshell < 10 cu yd Coconino, Mohave, Pima,	.\$ 18.72	3.59
Pinal, Yavapai & Yuma Concrete Pump (Truck Mounted with boom only) Coconino, Mohave, Pima,	.\$ 18.72	3.59

Pinal, Yavapai & Yuma\$ Crane (under 15 tons)\$ Dragline (up to 10 cu yd)		7.10 7.36
Coconino, Mohave, Pima, Pinal, Yavapai & Yuma\$	18.72	3.59
Drilling Machine (including Water Wells)\$	20.58	5.65
Grade Checker Coconino, Mohave, Pima,		
Pinal, Yavapai & Yuma\$	16.04	3.68
Hydrographic Seeder\$		7.67
Mass Excavator\$	20.97	4.28
Milling Machine/Rotomill\$	21.42	7.45
Motor Grader (Finish-any		
type power blade) Coconino, Mohave, Pima,		
Pinal, Yavapai & Yuma\$	21 92	4.66
Motor Grader (Rough)	ha din • I ha	4.00
Coconino, Mohave, Pima,		
Pinal, Yavapai & Yuma\$	20.07	4.13
Oiler\$		8.24
Power Sweeper\$	16.76	4.44
Roller (all types Asphalt)		
Coconino, Mohave, Pima,	10 07	2 00
Pinal, Yavapai & Yuma\$		3.99 3.32
Roller (excluding asphalt)\$ Scraper (pneumatic tired)	13.03	3.32
Coconino, Mohave, Pima,		
Pinal, Yavapai & Yuma\$	17.69	3.45
Screed		
Coconino, Mohave, Pima,		
Pinal, Yavapai & Yuma\$	17.54	3.72
Shovel < 10 cu yd		
Coconino, Mohave, Pima,	10 70	3.59
Pinal, Yavapai & Yuma\$ Skip Loader (all types <3	10.72	3.39
cu yd)\$	18.28	5.30
Skip Loader (all types 3 <		0.00
6 cu yd)		
Coconino, Mohave, Pima,		
Pinal, Yavapai & Yuma\$	18.64	4.86
Skip Loader (all types 6 <		
10 cu yd)\$	20.15	4.52
Tractor (dozer, pusher -		
all) Coconino, Mohave, Pima,		
Pinal, Yavapai & Yuma\$	17.26	2.65
PAINTER		
Coconino, Maricopa,		
Mohave, Pima, Pinal & Yuma\$	15.57	3.92
mniidii nniijen		
TRUCK DRIVER 2 or 3 Axle Dump or		
Flatrack\$	16.27	3.30
5 Axle Dump or Flatrack\$		2.89
6 Axle Dump or Flatrack (<		
16 cu yd)\$		6.42
Belly Dump\$		
Oil Tanker Bootman\$	22.03	

Self-Propelled Street		
Sweeper\$	13.11	5.48
Water Truck 2500 < 3900		
gallons\$	18.14	4.55
Water Truck 3900 gallons		
and over\$	15.92	3.33
Water Truck under 2500		
gallons\$	15.94	4.16
_		

WELDERS - Receive rate prescribed for craft performing operation to which welding is incidental.

Unlisted classifications needed for work not included within the scope of the classifications listed may be added after award only as provided in the labor standards contract clauses (29CFR 5.5 (a) (1) (ii)).

The body of each wage determination lists the classification and wage rates that have been found to be prevailing for the cited type(s) of construction in the area covered by the wage determination. The classifications are listed in alphabetical order of "identifiers" that indicate whether the particular rate is a union rate (current union negotiated rate for local), a survey rate (weighted average rate) or a union average rate (weighted union average rate).

Union Rate Identifiers

A four letter classification abbreviation identifier enclosed in dotted lines beginning with characters other than "SU" or "UAVG" denotes that the union classification and rate were prevailing for that classification in the survey. Example: PLUM0198-005 07/01/2014. PLUM is an abbreviation identifier of the union which prevailed in the survey for this classification, which in this example would be Plumbers. 0198 indicates the local union number or district council number where applicable, i.e., Plumbers Local 0198. The next number, 005 in the example, is an internal number used in processing the wage determination. 07/01/2014 is the effective date of the most current negotiated rate, which in this example is July 1, 2014.

Union prevailing wage rates are updated to reflect all rate changes in the collective bargaining agreement (CBA) governing this classification and rate.

Survey Rate Identifiers

Classifications listed under the "SU" identifier indicate that no one rate prevailed for this classification in the survey and the published rate is derived by computing a weighted average rate based on all the rates reported in the survey for that

classification. As this weighted average rate includes all rates reported in the survey, it may include both union and non-union rates. Example: SULA2012-007 5/13/2014. SU indicates the rates are survey rates based on a weighted average calculation of rates and are not majority rates. LA indicates the State of Louisiana. 2012 is the year of survey on which these classifications and rates are based. The next number, 007 in the example, is an internal number used in producing the wage determination. 5/13/2014 indicates the survey completion date for the classifications and rates under that identifier.

Survey wage rates are not updated and remain in effect until a new survey is conducted.

Union Average Rate Identifiers

Classification(s) listed under the UAVG identifier indicate that no single majority rate prevailed for those classifications; however, 100% of the data reported for the classifications was union data. EXAMPLE: UAVG-OH-0010 08/29/2014. UAVG indicates that the rate is a weighted union average rate. OH indicates the state. The next number, 0010 in the example, is an internal number used in producing the wage determination. 08/29/2014 indicates the survey completion date for the classifications and rates under that identifier.

A UAVG rate will be updated once a year, usually in January of each year, to reflect a weighted average of the current negotiated/CBA rate of the union locals from which the rate is based.

WAGE DETERMINATION APPEALS PROCESS

- 1.) Has there been an initial decision in the matter? This can be:
- * an existing published wage determination
- * a survey underlying a wage determination
- * a Wage and Hour Division letter setting forth a position on a wage determination matter
- * a conformance (additional classification and rate) ruling

On survey related matters, initial contact, including requests for summaries of surveys, should be with the Wage and Hour Regional Office for the area in which the survey was conducted because those Regional Offices have responsibility for the Davis-Bacon survey program. If the response from this initial contact is not satisfactory, then the process described in 2.) and 3.) should be followed.

With regard to any other matter not yet ripe for the formal process described here, initial contact should be with the Branch of Construction Wage Determinations. Write to:

Branch of Construction Wage Determinations Wage and Hour Division

U.S. Department of Labor 200 Constitution Avenue, N.W. Washington, DC 20210

2.) If the answer to the question in 1.) is yes, then an interested party (those affected by the action) can request review and reconsideration from the Wage and Hour Administrator (See 29 CFR Part 1.8 and 29 CFR Part 7). Write to:

Wage and Hour Administrator U.S. Department of Labor 200 Constitution Avenue, N.W. Washington, DC 20210

The request should be accompanied by a full statement of the interested party's position and by any information (wage payment data, project description, area practice material, etc.) that the requestor considers relevant to the issue.

3.) If the decision of the Administrator is not favorable, an interested party may appeal directly to the Administrative Review Board (formerly the Wage Appeals Board). Write to:

Administrative Review Board U.S. Department of Labor 200 Constitution Avenue, N.W. Washington, DC 20210

4.) All decisions by the Administrative Review Board are final.

END OF GENERAL DECISION

ARIZONA DEPARTMENT OF TRANSPORTATION INTERMODAL TRANSPORTATION DIVISION CONTRACTS AND SPECIFICATIONS SECTION

BID SCHEDULE

CONTRACT # 2016081

TRACS No.	Project No.	Item	County	District	Gross Length	Net Length	Prepared By:
MMO MO 001 T002101C	000-MMO-0(216)T	LOCAL	MOHAVE	KINGMAN	0.3 Miles		Paul Balch

Highway Termini	Location	Work Description
-----------------	----------	------------------

[•] OATMAN-TOPOCK HIGHWAY (OLD ROUTE 66) • OATMAN HIGHWAY AT SACRAMENTO WASH •NEW FACILITIES (CONSTRUCTION OF NEW BRIDGE)

Printed: 7/14/2016 BID SCHEDULE Page 1 of 6

Item No.	Item Description	Unit	Quantity	Unit Price	Extended Amount
2010011	CLEARING AND GRUBBING	ACRE	2		
2020029	REMOVAL OF ASPHALTIC CONCRETE PAVEMENT	SQ.YD.	4,118		
2030301	ROADWAY EXCAVATION	CU.YD.	2,784		
2030451	CHANNEL EXCAVATION	CU.YD.	936		
2030901	BORROW	CU.YD.	3,821		
2090005	FURNISH WATER	M.GAL.	2,633		
3030022	AGGREGATE BASE, CLASS 2	CU.YD.	938		
4040125	FOG COAT	TON	2		
4040163	BLOTTER MATERIAL	TON	7		
4090006	ASPHALTIC CONCRETE (MISCELLANEOUS STRUCTURAL) (SPECIAL MIX)	TON	1,216		
7015010	TEMPORARY CONCRETE BARRIER (INSTALLATION AND REMOVAL)	L.FT.	1,710		
7015020	TEMPORARY IMPACT ATTENUATORS (INSTALLATION AND REMOVAL)	EACH	4		
7015042	TEMPORARY PAINTED MARKING (STRIPE)	L.FT.	56		
7016020	TEMPORARY CONCRETE BARRIER (IN USE)	L.FT./DAY	23,840		

Printed: 7/14/2016 BID SCHEDULE Page 2 of 6

Item No.	Item Description	Unit	Quantity	Unit Price	Extended Amount
7016021	TEMPORARY IMPACT ATTENUATORS (IN USE)	EACH-DAY	48		
7016030	BARRICADE (TYPE II, VERT.PANEL, TUBULAR MARKER)	EACH-DAY	3,000		
7016031	BARRICADE (TYPE III, HIGH LEVEL FLAG TREES)	EACH-DAY	24		
7016033	PORTABLE SIGN STANDS (SPRING TYPE)	EACH-DAY	448		
7016035	WARNING LIGHTS (TYPE A)	EACH-DAY	554		
7016037	WARNING LIGHTS (TYPE C)	EACH-DAY	2,680		
7016039	EMBEDDED SIGN POST	EACH-DAY	804		
7016051	TEMPORARY SIGN (LESS THAN 10 S.F.)	EACH-DAY	904		
7016052	TEMPORARY SIGN (10 S.F. OR MORE)	EACH-DAY	402		
7016061	FLASHING ARROW PANEL	EACH-DAY	32		
7016067	CHANGEABLE MESSAGE BOARD (CONTRACTOR FURNISHED)	EACH-DAY	268		
7016075	FLAGGING SERVICES (CIVILIAN)	HOUR	160		
7016078	FLAGGING SERVICES (LOCAL ENFORCEMENT OFFICER)	HOUR	160		
7080001	PERMANENT PAVEMENT MARKING (PAINTED) (WHITE)	L.FT.	2,970		

Printed: 7/14/2016 BID SCHEDULE Page 3 of 6

Item No.	Item Description	Unit	Quantity	Unit Price	Extended Amount
7080011	PERMANENT PAVEMENT MARKING (PAINTED) (YELLOW)	L.FT.	2,970		
7370202	TEMPORARY TRAFFIC SIGNAL (10')	L.SUM	1		
8050003	SEEDING (CLASS II)	ACRE	2		
8101018	EROSION CONTROL (STABILIZED CONSTRUCTION ENTRANCE/EXIT GRAVEL PAD)	SQ.YD.	400		
8101021	EROSION CONTROL (WATTLES) (9")	L.FT.	1,340		
9010001	MOBILIZATION	L.SUM	1		
9050001	GUARD RAIL, W-BEAM, SINGLE FACE	L.FT.	550		
9050028	GUARD RAIL TERMINAL (FLARE TYPE)	EACH	4		
9050202	GUARD RAIL (NESTED STEEL W BEAM)	L.FT.	150		
9130008	RIPRAP (DUMPED) (12")	CU.YD.	1,730		
9130030	RIPRAP (GABIONS) (MATTRESS) (DETAIL E)	CU.YD.	41		
9160001	EMBANKMENT CURB	L.FT.	523		
9170001	EMBANKMENT SPILLWAY (C-4.10)	L.FT.	68		
9170021	INLET (C-4.10) (SINGLE)	EACH	4		

Item No.	Item Description	Unit	Quantity	Unit Price	Extended Amount
9240010	FORCE ACCOUNT WORK (ABC TECHNOLOGY SHOWCASE)	L.SUM	1	\$10,000.00	\$10,000.00
9240170	CONTRACTOR QUALITY CONTROL	L.SUM	1		
9240181	MISCELLANEOUS WORK (CONTROL OF NOXIOUS PLANS) (MANUAL/MECHANICAL METHOD)	SQ.YD.	4,356		
9240182	MISCELLANEOUS WORK (CONTROL OF NOXIOUS PLANTS) (HERBICIDE)	SQ.YD.	5,324		
9250001	CONSTRUCTION SURVEYING AND LAYOUT	L.SUM	1		

Item No.	Item Description	Unit	Quantity	Unit Price	Extended Amount		
STRUCTURE NO. 11502, SACRAMENTO WASH BRIDGE							
2030501 A	STRUCTURAL EXCAVATION	CU.YD.	220				
6011140 A	F-SHAPE BRIDGE CONCRETE BARRIER AND TRANSITION (34")	L.FT.	331				
9050430 A	THRIE-BEAM GUARD RAIL TRANSITION SYSTEM	EACH	4				
9140153 A	RETAINING WALL (SPECIAL DETAIL)	SQ.FT.	959				
9240046 A	MISCELLANEOUS WORK (CONSTRUCT CLOSURE POURS)	CU.YD.	57				
9240047 A	MISCELLANEOUS WORK (GEOGRID REINFORCED BACKFILL)	CU.YD.	780				
9240119 A	MISCELLANEOUS WORK (PREFABRICATED INTERIOR DECK UNIT)	EACH	2				
9240120 A	MISCELLANEOUS WORK (PREFABRICATED EXTERIOR DECK UNIT)	EACH	2				
9240121 A	MISCELLANEOUS WORK (PREFABRICATED INTERIOR APPROACH SLAB)	EACH	4				
9240122 A	MISCELLANEOUS WORK (PREFABRICATED EXTERIOR APPROACH SLAB)	EACH	4				
9240127 A	MISCELLANEOUS WORK (PREFABRICATED MOMENT SLAB)	EACH	4				
9240133 A	MISCELLANEOUS WORK (PREFABRICATED ABUTMENT CAP)	EACH	2				

MMO MO 001 T002101C

Item No.	Item Description	Unit	Quantity	Unit Price	Extended Amount
STRUCTURE	NO. 11502, SACRAMENTO WASH BRIDGE				
9240134 A	MISCELLANEOUS WORK (PREFABRICATED ABUTMENT BACKWALL)	EACH	4		
9240135 A	MISCELLANEOUS WORK (PREFABRICATED ABUTMENT CHEEKWALL)	EACH	4		

STRUCTURE NO. 11502, DRILLED SHAFT FOUNDATIONS

6090060 B DRILLED SHAFT FOUNDATION (60")	L.FT.	300		
--	-------	-----	--	--

BID TOTAL :	

PROPOSAL

TO THE ARIZONA DEPARTMENT OF TRANSPORTATION:

Gentlemen:

The following Proposal is made for constructing project

MMO MO 001 T002101C 000-MMO-0(216)T OATMAN - TOPOCK HIGHWAY (OLD US 66) (Sacramento Wash)

in the State of Arizona.
and no others.

The undersigned hereby certifies that (s)he has been duly authorized to submit a proposal on behalf of the company, firm, or corporation mentioned above; and further certifies, pursuant to Subsection 112(c) of Title 23, United States Code and Title 44, Chapter 10, Article 1 of the Arizona Revised Statutes, that neither (s)he nor anyone associated with the company, firm, or corporation mentioned above has, either directly or indirectly, entered into any agreement, participated in any collusion, or otherwise taken any action in restraint of free competitive bidding in connection with such project and furthermore that no member or employee of the Arizona Department of Transportation is personally or financially interested, directly or indirectly, in the Proposal, or in any purchase or sale of any materials or supplies for the work to which it relates, or in any portion of the profits thereof.

The undersigned certifies that the approved Plans, Standard Specifications, Special Provisions and forms of Contract and Bond authorized by the Arizona Department of Transportation and constituting essential parts of this proposal, have been carefully examined, and also that the site of the work has been personally inspected. The undersigned declares that the amount and nature of the work to be done is understood and that at no time will misunderstanding of the Plans, Specifications, Special Provisions, or conditions to be overcome, be plead. On the basis of Plans, Specifications, Special Provisions, and the forms of Contract and Bond proposed for use, the undersigned proposes to furnish all the necessary equipment, materials, machinery, tools, apparatus, and other means of construction, and labor to do all the work in the manner specified, and to accept, as full compensation therefor, the sum of the various products obtained by multiplying each unit price, herein bid for the work or materials, by the quantity thereof actually incorporated in the complete project, as determined by the State Engineer. The undersigned understands that the quantities mentioned herein are approximate only and are subject to increase or decrease and hereby proposes to perform all quantities of work as either increased or decreased, in accordance with the provisions of the Specifications, at the unit price bid in the Bidding Schedule.

The undersigned further proposes to perform all extra work that may be required on the basis provided in the Specifications and to give such work personal attention and to secure economical performance.

The undersigned further proposes to execute the Contract Agreement and furnish satisfactory Bond within ten calendar days from the date of Notice of Award, time being of the essence. The undersigned further proposes to begin work as specified in the contract attached hereto, and to complete the work on or before expiration of the contract time as defined in the Specifications, and maintain at all times a Payment Bond and a Performance Bond, approved by the State Engineer, in an amount equal to one hundred (100) percent of the total bid. These bonds shall serve not only to guarantee the completion of the work on the part of the undersigned, but also to guarantee the excellence of both workmanship and material and the payment of all obligations incurred, until the work is finally accepted and the provisions of the Plans, Standard Specifications and Special Provisions fulfilled.

12-5901 R03/11 Proposal Sheet 1 of 2 A Proposal Guaranty in the amount and character named in the Advertisement for Bids is enclosed, which Proposal Guaranty is submitted as a guaranty of the good faith of the bidder, and that the bidder will enter into written contract, as provided, to do the work, if successful in securing the award thereof, and it is hereby agreed that if at any time other than as provided in the Proposal there should be failure on the part of the undersigned to execute the Contract and furnish satisfactory Bond as herein provided, the State of Arizona, in either of such events, shall be entitled and is hereby given the right to retain the said Proposal Guaranty as liquidated damages.

If by a Corporation:

If by a Corporation:		
(Seal)		
Corporate Name:		
Corporate Mailing Address:	Zip Code:	
Incorporated under the laws of the State of:		
By (Signature):	Date:	
President:		***************************************
Secretary:		T
Treasurer:		
If by a Firm or Partnership:		
Firm or Partnership Mailing Name:		
Firm or Partnership Address:		
By (Signature):	Date:	
Name and Address of Each Member:		
		······································
	······	
If by an Individual:		
Signature:	Date:	
Mailing Address:		200
	12-5901 R03/	

2-3901 R03/11 Proposal Sheet 2 of 2

ARIZONA DEPARTMENT OF TRANSPORTATION **SURETY (BID) BOND**(Penalty of this bond must not be less than 10% of the bid amount)



KNOW ALL MEN BY THESE PRESENTS, THAT	
as Principal, hereinafter called the Principal, and	
Department of Insurance, are held and firmly bound unto the Obligee, in the sum of Ten Percent (10%) of the amount of to Transportation for the work described below, for the payment	ity to transact surety business in this State issued by the Director of the Arizona Department of Transportation, as Obligee, hereinafter called the the bid of Principal, submitted by Principal to the Arizona Department of at of which sum well and truly to be made, the said Principal and the said accessors, and assigns, jointly and severally, firmly by these presents. for TRACS/Project No.
MMO MO 001 T002101C 000-MMO-0(216)T OATMAN - TOPOCK HIGHWAY (OLD US 66) (Sacramento Wash)	
Principal shall enter into contract with the Obligee in accordation of insurance as may be specified in the contract document contract and for the prompt payment of labor and material for Principal to enter into such contract and give such bonds are difference not to exceed the penalty of the bond between the	ts Transportation board, shall accept the proposal of the Principal and the ance with the terms of such proposal, and give such bonds and certificates is with good and sufficient surety for the faithful performance of such furnished in the prosecution thereof, or in the event of the failure of the and certificates of insurance, if the Principal shall pay to the Obligee the examount specified in the proposal and such larger amount for which the perform the work covered by the proposal then this obligation is void.
IN WITNESS WHEREOF, we hereunto set our hands and sea	als:
Principal	Surety
Ву	By Attorney-in-Fact
Title	Address Attorney-in-Fact Subscribed and sworn before me this day of
R9/13	My Commission expires: Notary Public

CERTIFICATION WITH REGARD TO THE PERFORMANCE OF PREVIOUS CONTRACTS OR SUBCONTRACTS SUBJECT TO THE EQUAL OPPORTUNITY CLAUSE AND THE FILING OF REQUIRED REPORTS **APRIL, 1969**

	, proposed subcontractor			
	previous contract or subcontract	•	~ ~ ~ ~	
	10925, 11114, or 11246, and that			
Reporting commi	ttee, the Director of the Office of	of Federal Con	ntract Compliance, a	Federal Government
contracting or adn	ninistering agency or the former Pr	resident's Com	mittee on Equal Emp	ployment Opportunity,
all reports due und	der the applicable filing requirement	s.		
•				
		(Compa	ny)	
		` *	• /	
	В	By:		
		(Title)		***************************************
		()		
Date:				
17410.	TANKA PARAMANANA AND AND AND AND AND AND AND AND AN			
Note: The above	certification is required by the Equ	ial Employme	nt Opportunity Regul	otions of the Secretory
indic. The above	continuation is required by the Eqt	iai impioyinci	in Opportunity Regul	auons of the pecterary

of Labor (41 CFR 60-1.7b (1),) and must be submitted by bidders and proposed subcontractors only in connection with contracts and subcontracts which are subject to the equal opportunity clause. Contracts and subcontracts which are exempt from the equal opportunity clause are set forth in 41 CFR 60-1.5 (Generally only contracts or subcontracts of \$10,000 or under are exempt.)

Currently, Standard Form 100 (EEO-1) is the only report required by the Executive Orders or their implementing regulations.

Information concerning Standard Form 100 (EEO-1) is available from:

Joint Reporting Committee P.O. Box 19100 Washington, D.C. 20036-9100

Proposed prime contractors and subcontractors who have participated in a previous contract or subcontract subject to the Executive Orders and have not filed the required reports should note that 41 CFR 60-1.7(b)(1) prevents the award of contracts and subcontracts unless such contractor submits a report covering the delinquent period or such other period specified by the Federal Highway Administration or by the Director, Office of Federal Contract Compliance, U.S. Department of Labor.

MMO MO 001 T002101C 000-MMO-0(216)T OATMAN - TOPOCK HIGHWAY (OLD US 66) (Sacramento Wash)

R7/03

CERTIFICATION WITH RESPECT TO THE

RECEIPT OF ADDENDA

In the submission of a bid and by the signing of the Proposal, this will certify that the following numbered addenda issued on this project have been brought to my personal attention and furthermore that I understand and agree that those will be made a part of the Contract.

Addendum No,	
	PRINT NAME OF CONTRACTOR
	SIGNATURE
	TITLE
	DATE

MMO MO 001 T002101C 000-MMO-0(216)T OATMAN - TOPOCK HIGHWAY (OLD US 66) (Sacramento Wash)

REVISED 05/02

AFFIDAVIT

DISADVANTAGED BUSINESS ENTERPRISE ASSURANCES

The undersigned, fully cognizant of the requirements and of the goal established, hereby certifies that in the preparation of this bid for federal aid project

MMO MO 001 T002101C 000-MMO-0(216)T OATMAN - TOPOCK HIGHWAY (OLD US 66) (Sacramento Wash)

	(CHECK ONE)
The established goal for DE certified DBEs, or	BE participation will be met and agreements have been made with
The bidder has been unable to faith efforts to do so.	o meet the goal prior to the submission of the bid and has made good
THIS AFFIDAVIT MAY NOT BE REVI	SED OR CORRECTED AFTER SUBMISSION OF THE BID.
Participation Affidavit", or provide document day following the bid opening. The apparent	s, the bidder shall specify its DBE participation on the "DBE Intended mentation of its good faith efforts, by 4:00 p.m. on the fifth working rent low bidder shall obtain the required affidavit from the Civil Rights or), Phoenix, AZ, 85009, following the opening of bids.
	Print Name of Firm
	Print Name of Authorized Officer of Firm
	Signature of Authorized Officer of Firm
	Title
Subscribed and sworn to before me this	
day of, 20_	
My commission expires:	
Notary Public	
R03/11	